

## Month of December 2022

# Older Adult Behavioral Health Impact Situation Report

## **Purpose**

This report summarizes data analyses conducted by the COVID-19 Behavioral Health Group's Impact & Capacity Assessment Task Force. These analyses assess the likely current impacts of the COVID-19 pandemic on mental health and potential for substance use issues among Washington's older adult population (individuals 65 years and older unless otherwise noted).

Please note this report is based on the most recent available data from various sources. As such, different sections may present information for different reporting periods.

The intended audience for this report includes response planners and any organization that is responding to or helping to mitigate the behavioral health impacts of the COVID-19 pandemic.

As of December 4, 2022, this report has been updated to remove data that are no longer beneficial to the COVID-19 Behavioral Health Group's Impact & Capacity Assessment Task Force. If there is mission critical information that has been removed, please contact Alaine Ziegler at Alaine.Ziegler@doh.wa.gov to address the data.

## **Key Takeaways**

For the most recent reporting period (<u>CDC Weeks</u><sup>1</sup> 48, week ending December 3, 2022) all five syndromic indicators (psychological distress, suicidal ideation, suspected suicide attempt, alcohol-related emergency department (ED) visits, and suspected drug overdose visits) **decreased** from the previous reporting period (CDC weeks 43 – 47). For the current week, psychological distress, suicidal ideation, alcohol-related ED visits, and suspected drug overdoses are **decreasing**. For the current week, suspected suicide attempt is **increasing**.

 A warning was issued for individuals who identified their race as "Black or African" for the week of November 13.

Survey data collected by the U.S. Census Bureau for November 2 - 14, 2022 show changes in anxiety (-19.20%), worrying (-11.75%), lack of interest (-38%), and depression (-51%) among older adults (in this sample, older adults are defined as individuals 60 and older) in Washington.

<sup>&</sup>lt;sup>1</sup> https://ndc.services.cdc.gov/wp-content/uploads/W2021-22.pdf

## **Impact Assessment**

## Syndromic Surveillance

The Department of Health collects syndromic surveillance data in near real-time from hospitals and clinics across Washington. The data are always subject to updates. Key data elements reported include patient demographic information, chief complaint, and coded diagnoses. This data collection system<sup>2</sup> is the only source of ED data for Washington.

Statistical warnings (yellow dot), and alerts (red dot), are raised when a CDC algorithm detects a weekly count at least three standard deviations<sup>3</sup> above a 28-day average count, ending three weeks prior to the week with a warning or alert. These warnings or alerts are indicated as needed, within each respective syndrome section. Alerts indicate more caution is needed than a warning.

The Syndromic Data represented in the most recent situation report is incomplete due to interface and data uploading issues for two hospital systems within Washington to ESSENCE. The affected systems account for approximately 10% of the reported data tracked within ESSENCE. Syndromic Data previously shown using the ESSENCE surveillance system is complete and accurate.

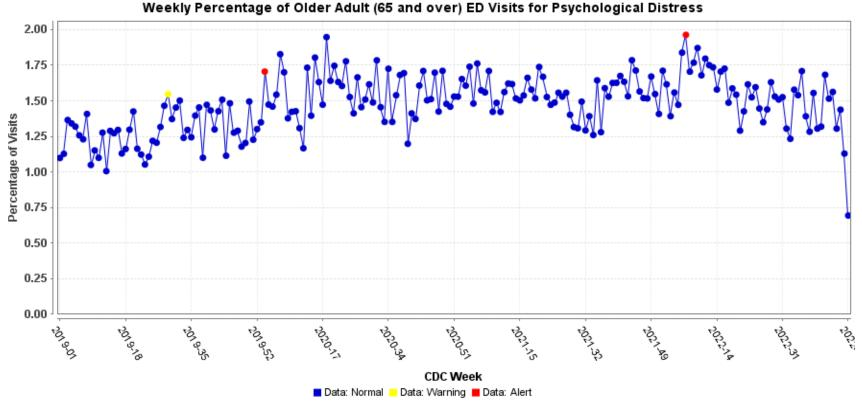
<sup>&</sup>lt;sup>2</sup> https://doh.wa.gov/public-health-healthcare-providers/healthcare-professions-and-facilities/data-exchange-0/syndromic-surveillance-rhino

<sup>&</sup>lt;sup>3</sup> Standard deviation: A measure of the amount of variation or dispersion of a set of values. Standard deviation is often used to measure the distance of a given value from the average value of a data set.

### **Psychological Distress**

During CDC Week 48 (week of December 3, 2022), the reported relative percentage of ED visits for psychological distress<sup>4</sup> among patients 65 years or older **decreased** from the previous reporting period (CDC weeks 43 - 47), and the current week is **decreasing** (Graph 1). No statistical warning or alert was issued.

Graph 1: Percentage change of ED visits for psychological distress among adults 65 years of age and older in Washington, by week: 2019, 2020, 2021, and 2022 to date (Source: CDC ESSENCE)

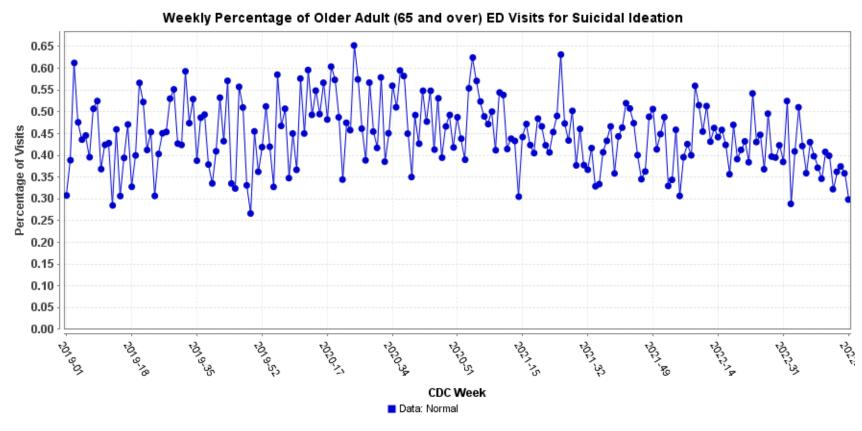


<sup>&</sup>lt;sup>4</sup> Psychological distress in this context is considered a disaster-related syndrome comprised of panic, stress, and anxiety. It is indexed in the Electronic Surveillance System for the Early Notification of Community-based Epidemics (ESSENCE) platform as Disaster-related Mental Health v1. Full details are available at https://knowledgerepository.syndromicsurveillance.org/disaster-related-mental-health-v1-syndrome-definition-subcommittee.

## Suicidal Ideation and Supected Suicide Attempt

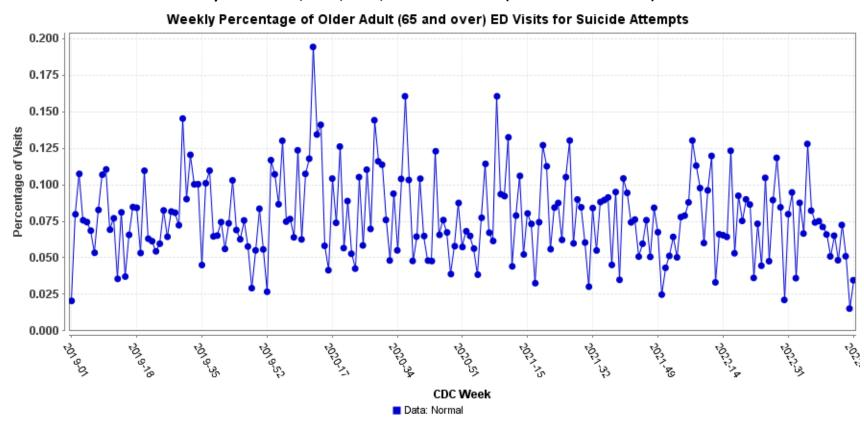
During CDC Week 48 (week of December 3, 2022), the reported relative percentage of ED visits for suicidal ideation among patients 65 years or older **decreased** from the previous reporting period (CDC weeks 43 - 47), and the current week is **decreasing** (Graph 2). No statistical warning or alert was issued.

Graph 2: Percentage change of ED visits for suicidal ideation among adults 65 years of age and older in Washington, by week: 2019, 2020, 2021, and 2022 to date (Source: CDC ESSENCE)



During CDC Week 48 (week of December 3, 2022), the reported relative percentage of ED visits for suspected suicide attempt among patients 65 years or older **decreased** from the previous reporting period (CDC weeks 43 - 47), and the current week is **increasing** (Graph 3). No statistical warning or alert was issued.

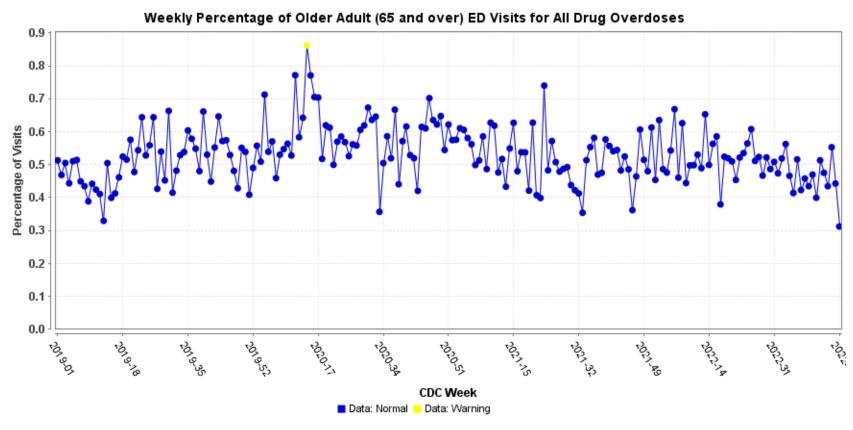
Graph 3: Percent change of ED visits for suspected suicide attempt among adults 65 years of age and older in Washington, by week: 2019, 2020, 2021, and 2022 to date (Source: CDC ESSENCE)



#### Substance Use – Suspected Drug Overdose & Alcohol-Related Emergency Visits

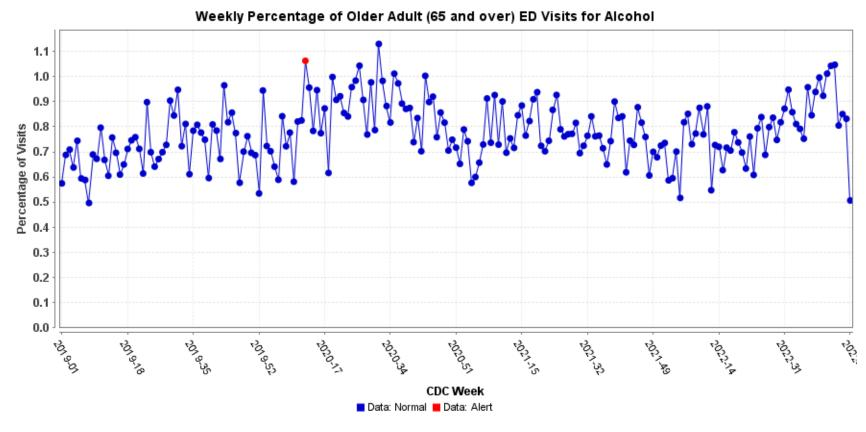
During CDC Week 48 (week of December 3, 2022), the reported relative percentage of ED visits for suspected drug overdose among patients 65 years or older **decreased** from the previous reporting period, (CDC weeks 43 – 47), and the current week is **decreasing** (Graph 4). A warning was issued for individuals who identified their race as "Black or African" for the week of November 13.

Graph 4: ED percentage change for all drug-related visits in Washington among adults 65 years of age and older, by week: 2019, 2020, 2021, and 2022 to date (Source: CDC ESSENCE)



During CDC Week 48 (week of December 3, 2022), the reported relative percentage of alcohol-related ED visits among patients 65 years or older **decreased** from the previous reporting period (CDC weeks 43 - 47), and the current week is **decreasing** (Graph 5). No statistical warning or alert was issued.

Graph 5: ED percentage change for alcohol-related visits in Washington for adults 65 years of age and older, by week: 2019, 2020, 2021, and 2022 to date (Source: CDC ESSENCE)



#### General Surveillance

### Symptoms of Anxiety and Depression

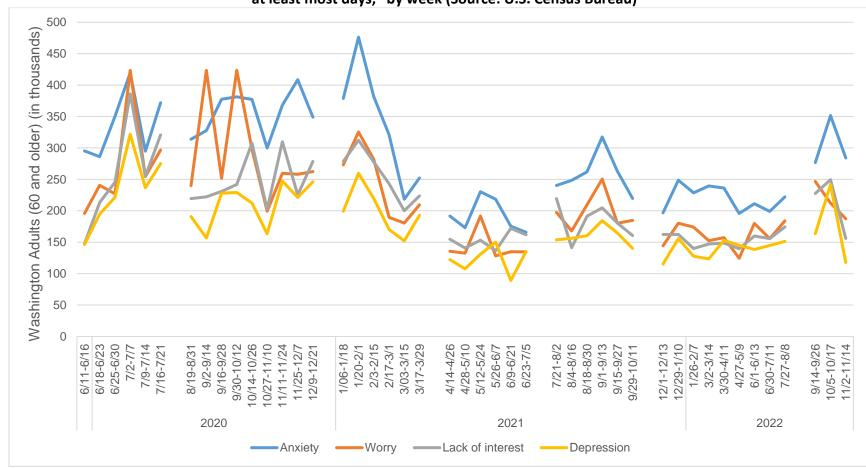
<u>Survey data</u> collected by the U.S. Census Bureau for November 2 - 14, 2022 show changes in anxiety (-19.20%), worrying (-11.75%), lack of interest (-38%), and depression (-51%) among older adults (in this sample, older adults are defined as individuals 60 and older) in Washington, compared to the previous reporting period of October 5 - 17, 2022 (Graph 6).<sup>5</sup>

In the most recent reporting period represented below, approximately 284,000 older adults reported symptoms of **anxiety** on all or most days of the previous week, approximately 187,000 older adults reported the same frequency of symptoms of **worrying**, approximately 156,000 older adults reported **lack of interest** on all or most days of the previous week, and approximately 117,700 older adults reported the same frequency of symptoms of **depression**.

The same respondent may report symptoms of both anxiety and depression at the same time, and these numbers are not cumulative. This survey data is independent to the data presented in previous sections.

COVID-19 Older Adult Behavioral Health Impact Situation Report: December 2022

<sup>&</sup>lt;sup>5</sup> https://www.cdc.gov/nchs/covid19/pulse/mental-health.htm



Graph 6: Estimated number of Washington adults (60 years and older) with feelings of anxiety and depression "at least most days," by week (Source: U.S. Census Bureau)

Note: The U.S. Census Bureau briefly paused data collection for the period of December 23, 2020 – January 3, 2021, March 30, 2021 – April 13, 2021, July 6 – 20, 2021, and October 12 – November 31, 2021, August 13 – September 14, 2022. For Phase 3.3, data collection and release has shifted to a two-weeks on, two-weeks off collection and dissemination approach.

## Acknowledgements

This document was developed by the Washington State Department of Health's Behavioral Health Epidemiology Team. Lead author is Alaine Ziegler, MPH

To request this document in another format, call 1-800-525-0127. Deaf or hard of hearing customers, please call 711 (Washington Relay) or email <a href="mailto:civil.rights@doh.wa.gov">civil.rights@doh.wa.gov</a>.