

Quarterly Metrics Snapshot

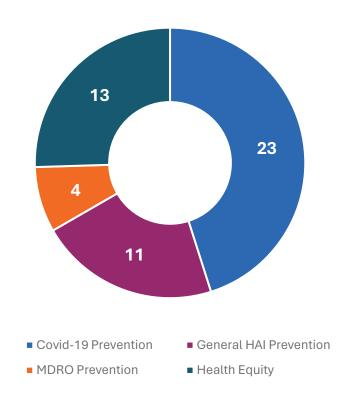
April 1, 2023 to June 30, 2023 (Q2)

Quarterly Totals

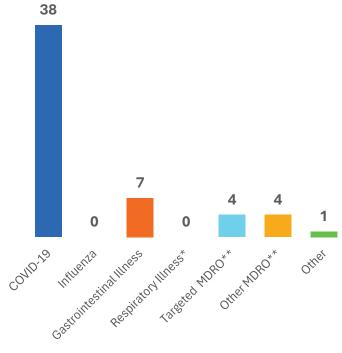
- **26** Prevention Based Assessments
- **45** Response Based Assessments
- **57** Onsite Assessments

- **14** Remote Assessments
- 71 Total ICAR Assessments
 - 4 Infection Control Prevention Support Services (IPC) Events

Prevention-Based Assessments (ICARs)

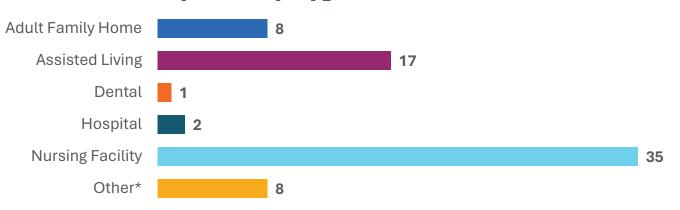


Response-Based Assessments (ICARs)



- * Respiratory illness category does not include Covid-19 or influenza
- ** MDRO is short for multi-drug resistant organism

Assessments by Facility Type



*Facilities included in the "other" category are ambulatory clinics, behavioral health facilities, ambulatory surgical centers, residential care settings, etc.

