



OVERDOSE EDUCATION NALOXONE DISTRIBUTION DATA REPORT

Office of Infectious Disease – Drug User Health Team 2025 Q1 | PUB 150-314

1

Naloxone Program Summary

Established in 2019, the Department of Health's <u>Overdose Education and Naloxone</u> <u>Distribution (OEND) program</u> supports access to naloxone, overdose recognition and response trainings, and technical assistance for partner organizations that serve community members most likely to experience or respond to an opioid overdose

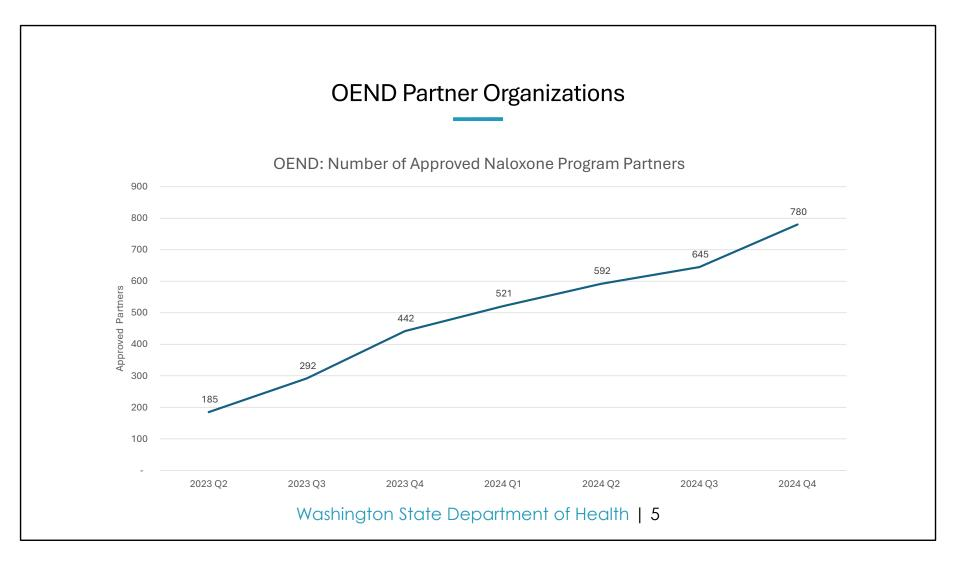
- OEND program's key features/priorities:
 - Priority partners include syringe service programs, first responder naloxone leave behind programs, street outreach programs, and shelter/housing programs
 - Funding set aside for Tribes, tribal organizations, and Urban Indian Organizations, aimed at increasing naloxone access for American Indian and Alaska Native communities in Washington state
 - Statewide Mail-Order Naloxone program
 - Operated in partnership with the People's Harm Reduction Alliance to provide free naloxone by mail for WA state residents who lack access to naloxone in their communities

OEND at a Glance

- Program successes
 - More than 860 active OEND partners, including over 80 tribal partners
 - 281,556 naloxone kits provided by DOH in 2024
 - Over 39,000 overdose reversals reported in 2024
 - DOH staff provided 64 overdose recognition and response trainings to over 1,600 individuals in 2024
- In FY25, OEND received funding from the Washington State Legislature to increase naloxone access for the following groups:
 - Students of public institutions of higher education
 - High school students
 - <u>First responders</u> (police, fire and EMS) for overdose response and first responder naloxone leave-behind programs
 - Libraries

Data Notes and Sources

- Data systems for naloxone ordering and data reporting transitioned to a new database (REDCap) during 2023 allowing for higher quality data and increased capacity to partner with and distribute naloxone to more programs
- This report primarily shows data from this new system
- Time periods are show in calendar year quarters (i.e., Q1 = Jan 1st Mar 31st)
- Data sources:
 - Naloxone purchased by DOH
 - Reports from OEND partners on distribution and overdose reversals
 - Mail-Order requests and demographic survey

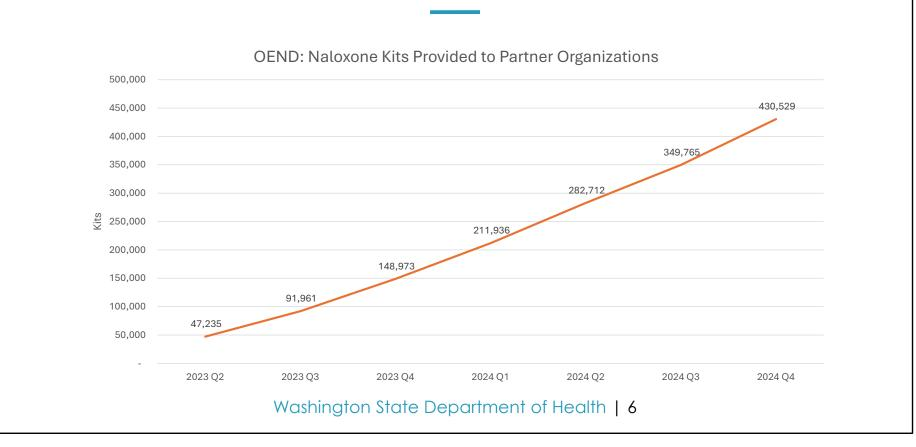


Data Source: OEND REDCap Project

Notes:

- April 2023 through December 2024

Naloxone Kits Provided



Data Source: OEND REDCap Project

Notes:

- April 2023 through December 2024

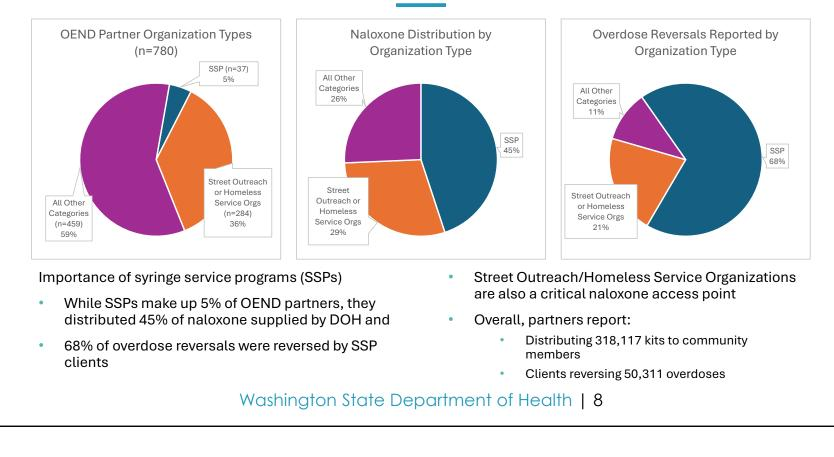
Dorthor Organization Typoo	Organization Type	Organizations	Percentage
Partner Organization Types	Street Outreach		
	Homeless Service Organizatior		
	First Responder		
• 780 approved and active partners as of	Behavioral Health Agency		
	Housing Program		
year-end 2024	Youth Services Organization		
Organization type is "aback all that	Substance Use Treatment Program		
Organization type is "check all that	Shelter/Day Center		
apply"	Leave Behind Program		3 9%
	Health Clinic/FQHC		
 Most partners identify as multiple organization types 	Diversion Program		
	Local Health Jurisdiction		
	Re-entry Program		
	Mutual Aid Group		
	Syringe Service Program		
	College/University		
	Jai		
	Vending Machine		3 4%
	HIV Service Organization		
	Open Doors Program	ı 10) 1%
	Educational Service Distric		
	Library	· 5	5 1%
	Othe	· 197	7 25%

Data Source: OEND REDCap Project

Notes:

- March 2023 through December 2024

Community Distribution and Overdose Reversals (August 2023 – December 2024)

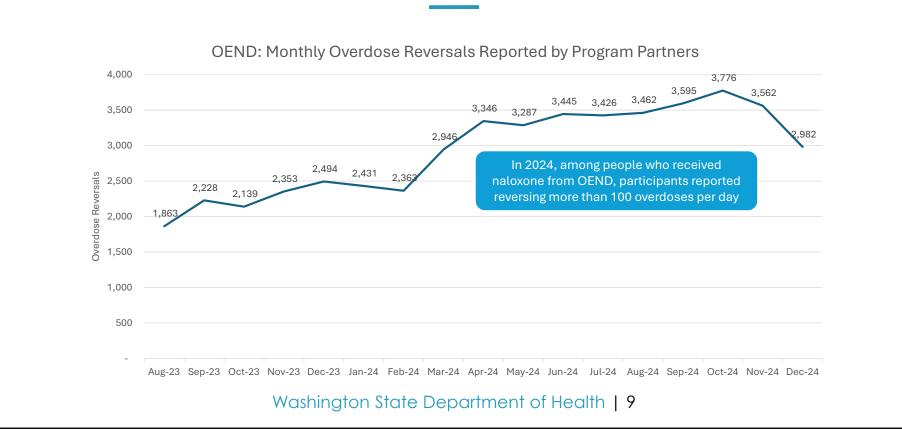


Data Source: OEND Monthly Report

Notes:

- August 2023 through December 2024





Data Source: OEND Monthly Report

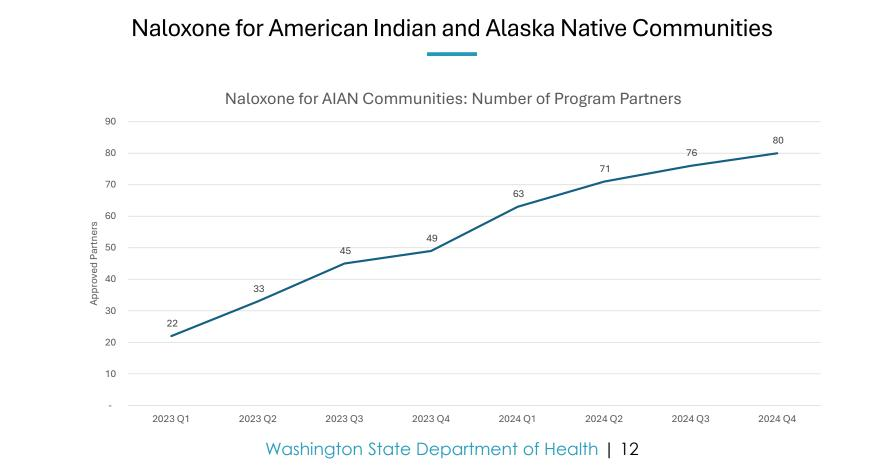
Notes:

self-reported data from partners that receive naloxone through OEND August 2023 through December 2024

OEND: Naloxone for American Indian and Alaska Native Communities

Naloxone for American Indian and Alaska Native Communities

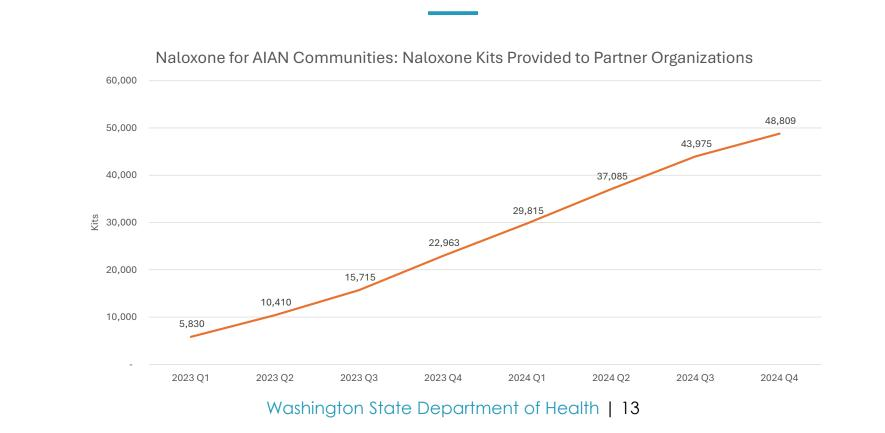
- The OEND program sets aside funding to provide free naloxone to tribes, tribal organizations, and Urban Indian Organizations, with the goal of increasing naloxone access for American Indian and Alaska Native communities in Washington State
 - For the fiscal year ending June 30, 2025, the OEND program set aside \$1,250,000 to purchase naloxone for tribal partners
 - These resources will be made available annually as resources permit
- Tribal partners have fewer program restrictions and data reporting requirements than non-Tribal OEND partners



Data Source: AIAN REDCap Project

Notes:

- Jan 2023 through Dec 2024

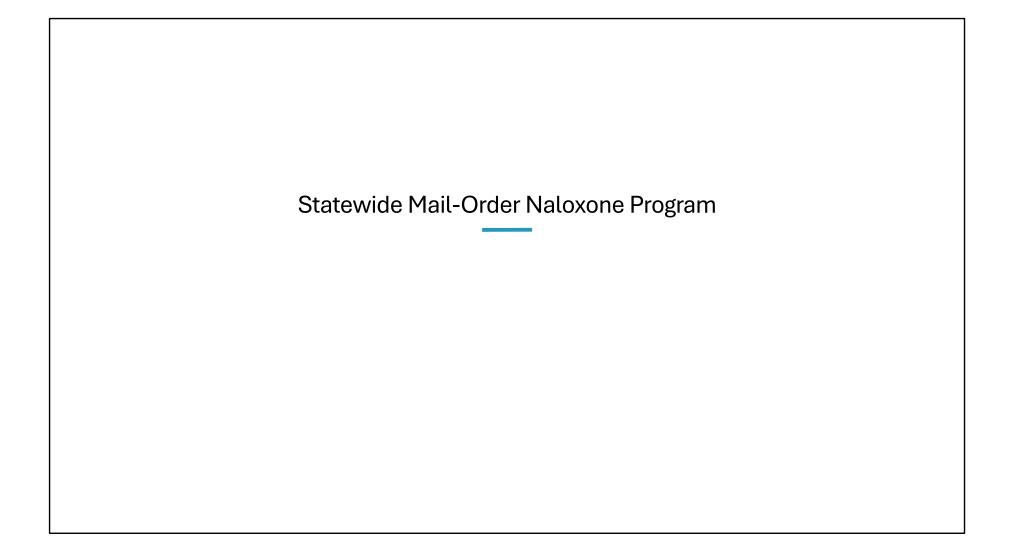


Naloxone for American Indian and Alaska Native Communities

Data Source: AIAN REDCap Project

Notes:

- Jan 2023 through Dec 2024

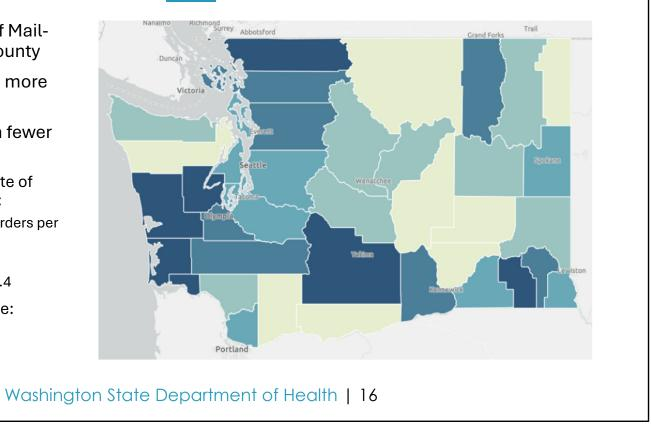


Statewide Mail-Order Naloxone Program

- In partnership with the <u>People's Harm Reduction Alliance</u>, the Mail-Order Program provides free naloxone by mail for individuals in WA state who lack access to naloxone in their communities due to lack of insurance, rurality, or stigma
- Individuals can request naloxone once per month using an <u>online request form</u>
- Unlike naloxone distributed through OEND partner organizations, individuals who receive naloxone via mail do not report overdose responses, therefore we do not have data on how many overdoses were reversed through the Mail-Order Program

Statewide Mail-Order Naloxone Utilization Map

- Average annual rate of Mail-Order Utilization by county
- Darker: counties with more orders per resident
- Lighter: counties with fewer orders per resident
- Counties with highest rate of naloxone orders by mail:
 - Whatcom 905.1 orders per 100K residents
 - Pacific 820.6
 - Grays Harbor 813.4
- Counties with lowest rate:
 - Skamania 181.5
 - Adams 185.2
 - Grant 245.8



Data Source: Mail-Order Naloxone Dashboard

Notes:

- Mail-order naloxone rate averaged over 12-month period

- Counties grouped into quintiles (5 tiers) with darkest color representing top 20% of counties that received the most naloxone per resident and lightest color representing lowest 20% of counties that received the least naloxone per resident

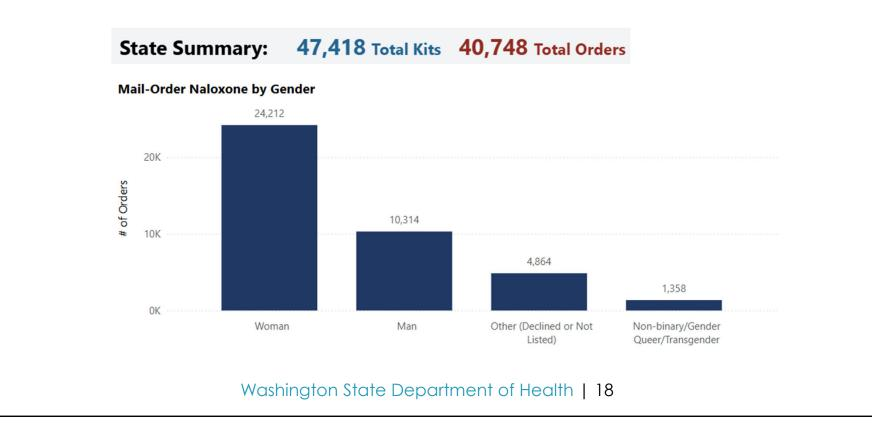
47,418 Total Kits 40,748 Total Orders State Summary: Mail-Order Naloxone Utilization over Time 7,088 7K Launch of Health Care Authority overdose awareness marketing 6K campaign of Kits 5K 4,769 4,548 # 4,390 4,331 4K 3,741 3,777 3,339 3,309 2,851 3K 2,656 2,619 Jan 2024 Mar 2024 May 2024 Jul 2024 Sep 2024 Nov 2024 Washington State Department of Health | 17

Data Source: Mail-Order Naloxone Dashboard

Notes:

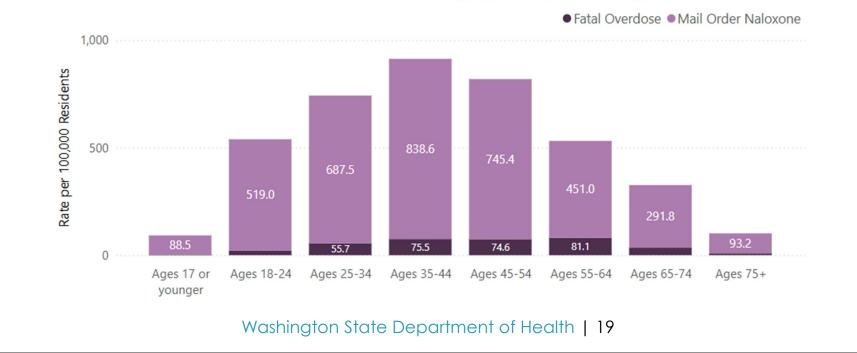
- CY 2024

- 1 order can be 1 nasal kit OR 2 injectable kits



Data Source: Mail-Order Naloxone Dashboard

Notes: - CY 2024

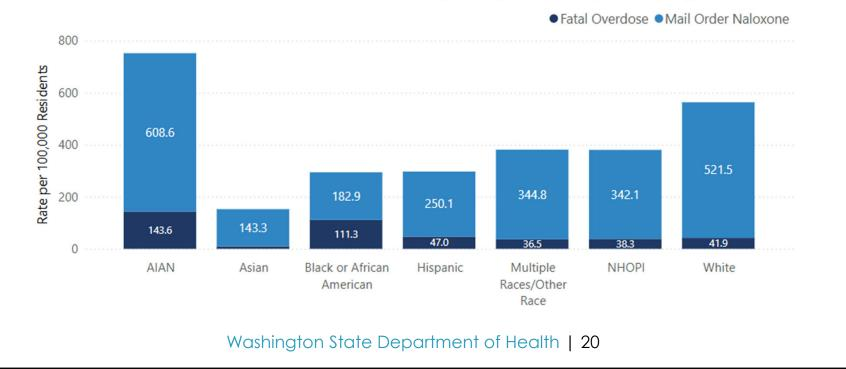


Rate of Fatal Overdose and Mail-Order Naloxone among Age Groups in Washington State

Data Source: Mail-Order Naloxone Dashboard, Opioid and Overdose Dashboard

Notes:

- Mail-Order naloxone rate averaged over 12-month period
- Fatal overdose rate from 2023



Rate of Fatal Overdose and Mail-Order Naloxone among Racial/Ethnic Groups in Washington State

Data Source: Mail-Order Naloxone Dashboard, Opioid and Overdose Dashboard

Notes:

- Mail-Order naloxone rate averaged over 12-month period
- Fatal overdose rate from 2023



To request this document in another format, call 1-800-525-0127. Deaf or hard of hearing customers, please call 711 (Washington Relay) or email civil.rights@doh.wa.gov.