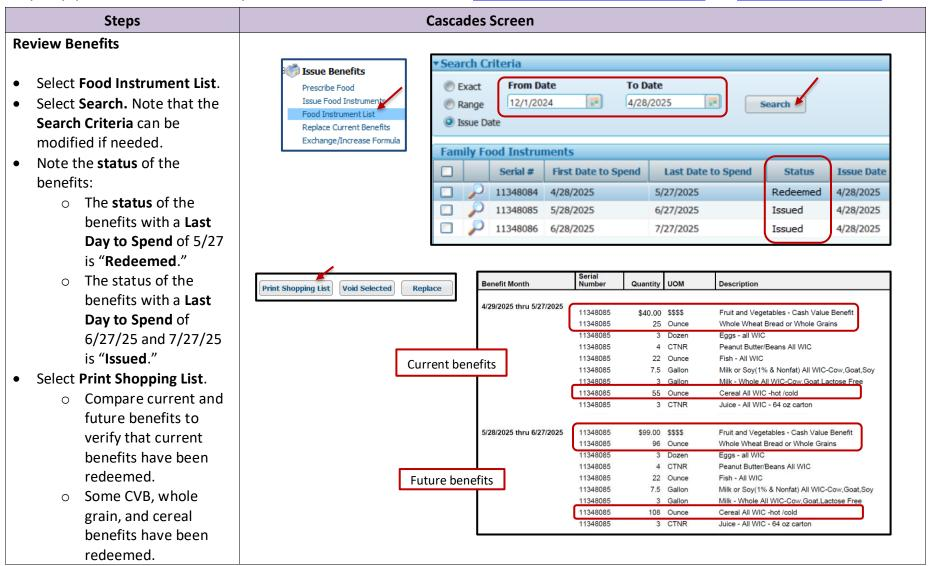




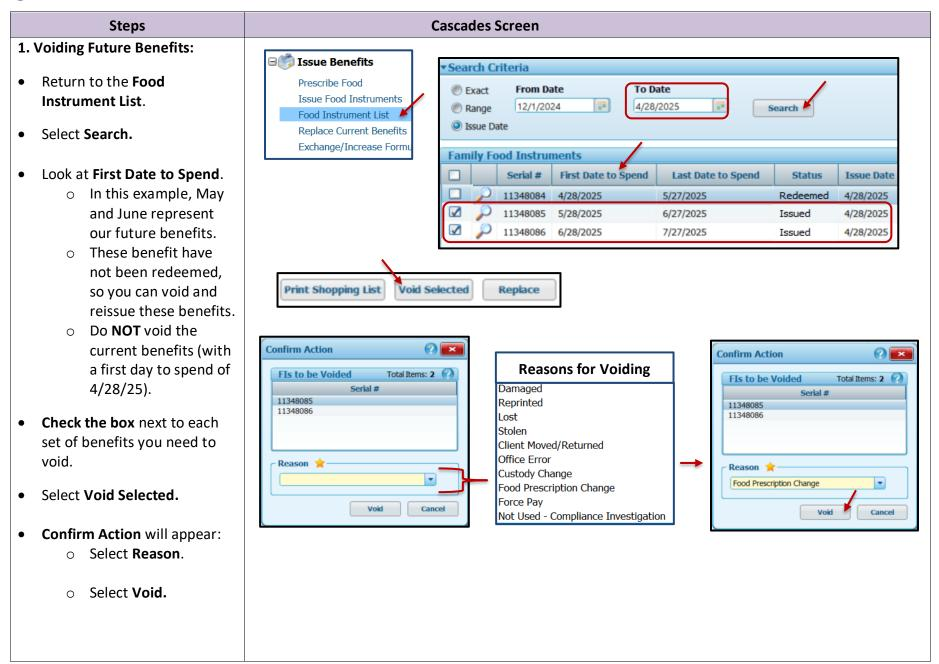
*Important!* Slow down and make sure you know what food instruments are for future benefits. The directions on this flowchart are for voiding and re-issuing future benefits <u>ONLY</u>. If <u>current</u> benefits also need to be replaced, **don't** make changes to food Rx. Instead see <u>Cascade Step: Replace</u> Current Benefits or you can lose participant benefits.

For policy, please see Cascades Policy and Procedure Manual Volume 1, Chapter 22 Issue WIC Food Benefits and Chapter 23 WIC Foods.













#### **Steps Cascades Screen** 2. Confirm Benefits Voided: **□** Issue Benefits Prescribe Food Select Issue Food Issue Food Instruments Instruments. • In the Family Issuance Members container: The word FULL means the Issue Food Instruments full amount of benefits Configuration are available for issuance. Family Issuance Day Issuance Frequency 3 Month(s) In this example: If we see the Family Issuance Members word **Full** in the container for **Certification End Dat** Category Participant Apr May May and June, we know the 1 Pregnant JANE SMITH 1/31/2026 Issued Full Full benefits voided successfully. 1 Child JOHN SMITH 4/30/2026 Full Issued Full 1 Full If not, it would still say **Issued**. Child SALLY SMITH 4/30/2026 Issued Full 1. Food Prescription (Rx): **∃**∰ Issue Benefits Select **Prescribe Food. SMITH Family** Prescribe Food Family ID: F00100000318 Issue Food Instruments 123 4TH ST Make sure the correct SALLY JOHN OTHELLO, WA 99344 participant icon is selected in

Note: The Participant icon will show a gray looking box around it if selected.

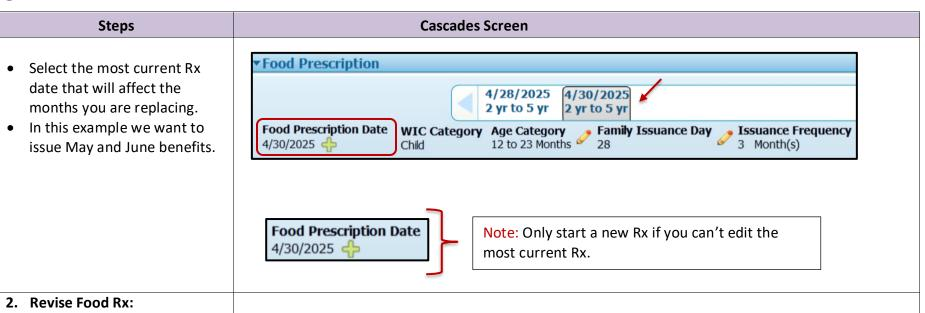
In this example, we need to

change John's food Rx.

the family carousel. If not, select the correct icon.

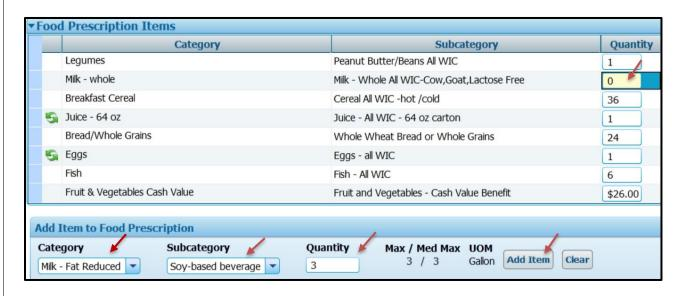






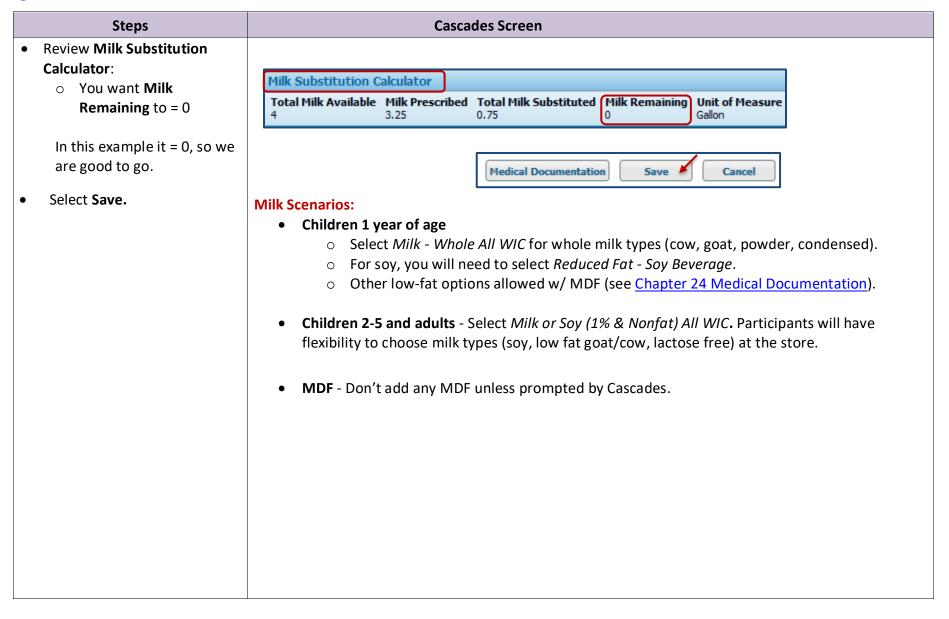
In this example, John needs soy in place of whole milk.

- Under Add Item to Food **Prescription:** 
  - Category = Milk Fat Reduced.
  - Subcategory = Soy-based beverage.
  - Enter Quantity.
  - Select **Add Item.**
- Subtract the quantity of Soybased beverage added to the Rx from the Milk - Whole All **WIC** row in the current Rx.



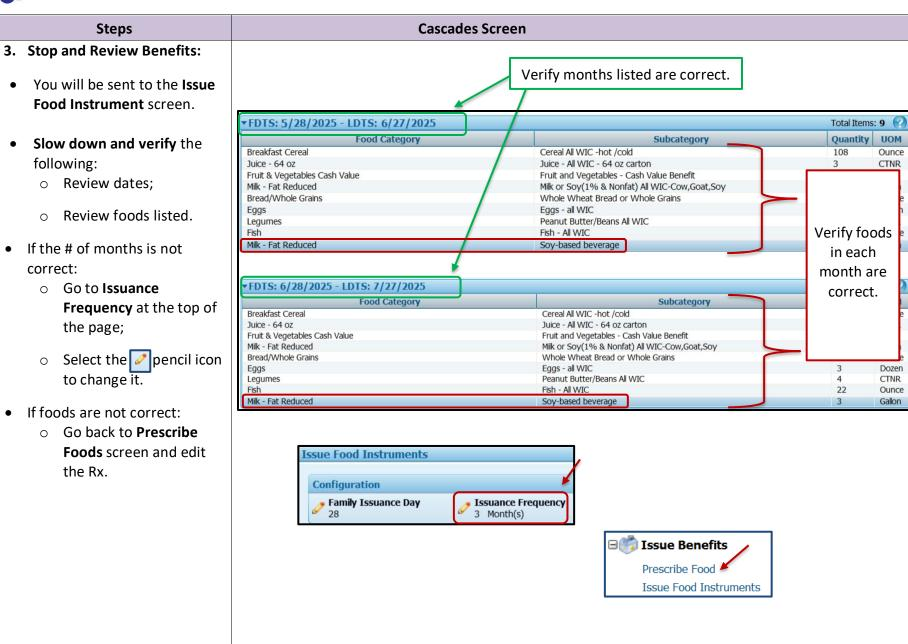






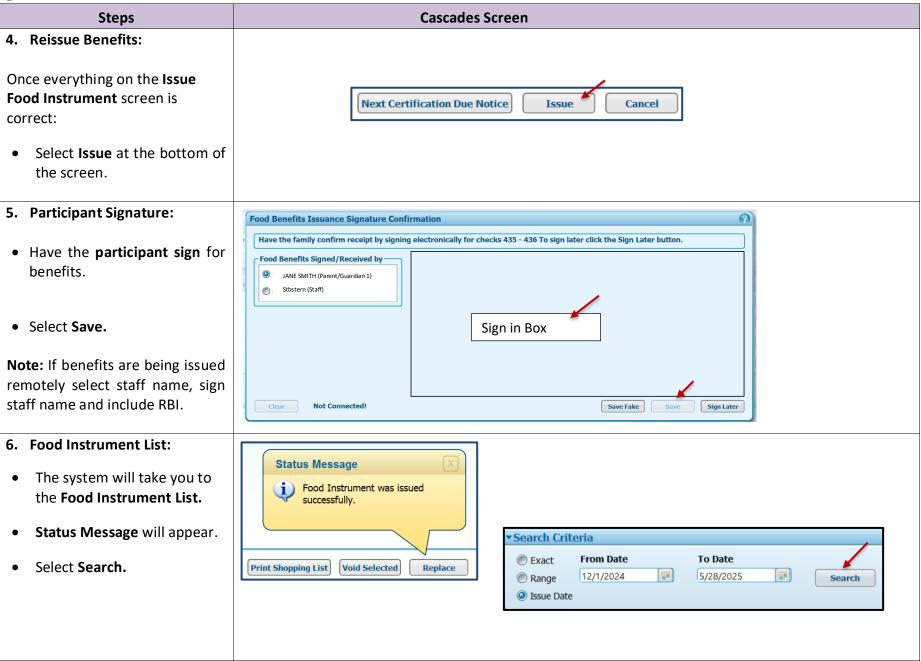
















#### **Steps Cascades Screen Family Food Instruments** You will see the following: May and June benefits Serial # First Date to Spend **Last Date to Spend** Status **Issue Date** Voided. 11348084 4/28/2025 5/27/2025 Issued 4/28/2025 Voided 11348085 5/28/2025 6/27/2025 4/28/2025 May and June benefits 11348086 6/28/2025 7/27/2025 Voided 4/28/2025 **Issued** (on 4/30/25). 11348100 5/28/2025 6/27/2025 Issued 4/30/2025 11348129 6/28/2025 7/27/2025 Issued 4/30/2025 7. Review Shopping List: Print Shopping List Void Selected Replace Select Print Shopping List. Confirm that all changes to the future benefit period reflect the changes made to 5/28/2025 thru 6/27/2025 11348129 \$99.00 \$\$\$\$ Fruit and Vegetables - Cash Value Benefit the prescription. 11348129 Ounce Whole Wheat Bread or Whole Grains o In this case, look at 11348129 3 Dozen Eggs - all WIC 11348129 4 CTNR Peanut Butter/Beans All WIC the benefit periods, 11348129 22 Ounce Fish - All WIC 5/28/25-6/27/25 and 11348129 3 Gallon Soy-based beverage 6/28/25-7/27/25. 11348129 Gallon Milk or Soy(1% & Nonfat) All WIC-Cow, Goat, Soy 7.5 Check to make sure that soy-11348129 Cereal All WIC -hot /cold 108 Ounce based beverage has been 11348129 3 CTNR Juice - All WIC - 64 oz carton added, and whole milk has been removed.

This





This institution is an equal opportunity provider. Washington WIC doesn't discriminate.

To request this document in another format, call 1-800-841-1410. Deaf or hard of hearing customers, please call 711 (Washington Relay) or email wic@doh.wa.gov.





DOH 961-1171 May 2025