

FEBRUARY 2025



Surgical Technologist

Fiscal Year in Review 2024

At A Glance

Fund Balance: \$920,000

Increased \$65,000

Revenue: \$317,000

Applications: 894 (+3%)

Renewals: 3,458 (+3%)

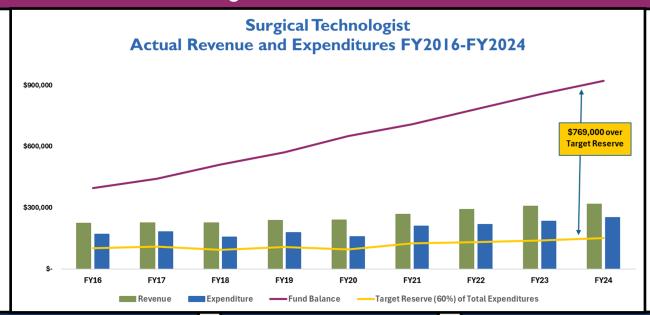
Expenditures: \$252,000

Significant Highlights

- Licensing costs increased primarily due to higher levels of call center activity.
- Disciplinary costs grew due to increased investigative, legal and adjudicative activity.
- Overall, expenditure growth was offset by a decline in HELMS obligations.

Revenue							
	FY2023		FY2024		Variance		Percent Change
Total	\$	307,000	\$	317,000	\$	10,000	3%
Expenditures Spending By Category							
Cost Category	FY2023		FY2024		Variance		Percent Change
Operations	\$	12,000	\$	15,000	\$	3,000	25%
Licensing	\$	98,000	\$	112,000	\$	14,000	14%
Disciplinary	\$	34,000	\$	59,000	\$	25,000	74%
Indirect	\$	35,000	\$	44,000	\$	9,000	26%
Subtotal	\$	179,000	\$	230,000	\$	51,000	28%
HELMS Assessment	\$	55,000	\$	22,000	\$	(33,000)	(60%)
Total	\$	234,000	\$	252,000	\$	18,000	8%

Last Fee Change: Fee Increase December 1, 2011



Revenue Projections

- Annual application growth: <1%
- Annual average renewal rate: 87%

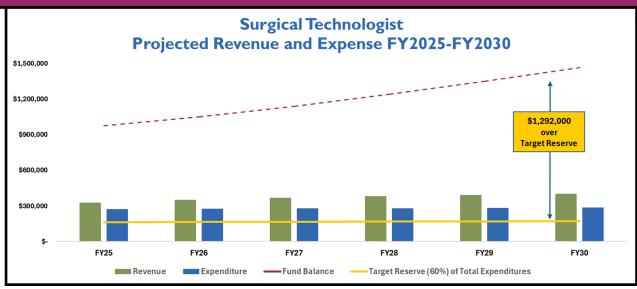
Cost Projections

- Average annual cost: \$279,000
- Expense growth rate FY2025: 8%
- Subsequent growth: 1% annually, driven by inflation, personnel-related expenses, and disciplinary costs


Fee Activity Projections

- The department increased fees in FY2011 to lower the surplus to the target reserve of 60%.
- The fund's surplus is projected to continue increasing over target fund levels, leading to a possible fee decrease in 1-2 years.

Fee Strategy: Possible Fee Decrease in 1-2 Years



DOH 652-001 April 2025 English
To request this document in another format, call
1-800-525-0127. Deaf or hard of hearing customers,
please call 711 (Washington Relay) or email
doh.information@doh.wa.gov.



HSQA Office of Health Professions Washington State Department of Health hsqa.csc@doh.wa.gov