

REDUCING REAL LOSSES IN YOUR WATER SYSTEM

NOB HILL WATER ASSOCIATION Presented By: Zella West, Dean Hegge, Joel Revilla and Chris Fix



SERVES THE WEST YAKIMA AREA

- 11,135 SERVICES
- SERVES 28,000 RESIDENTS
- 25 FULL TIME EMPLOYEES

NOB HILL WATER BACKGROUND

► WHY IS THIS IMPORTANT? ► WHAT IS YOUR %?

NON - REVENUE WATER ~

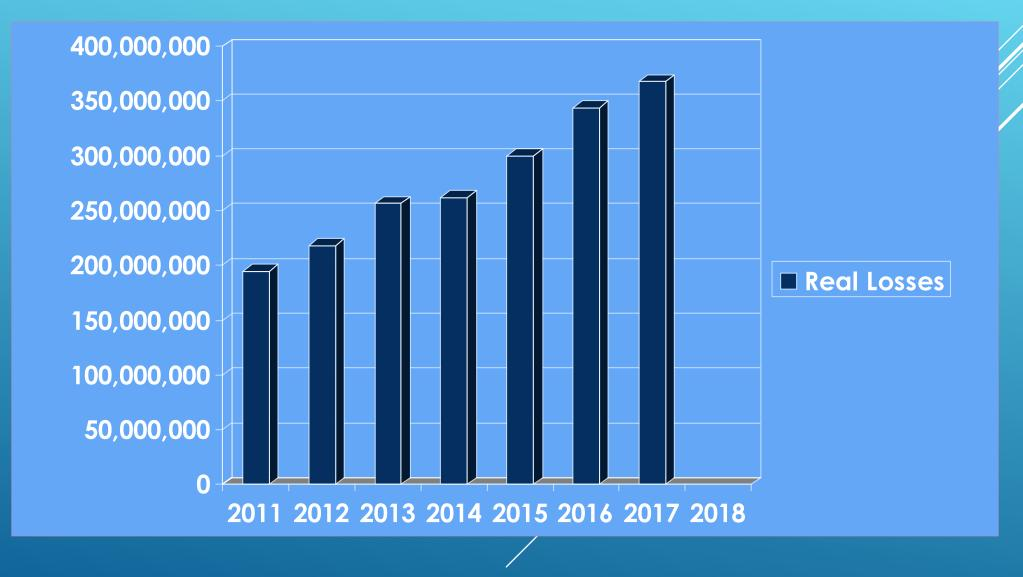


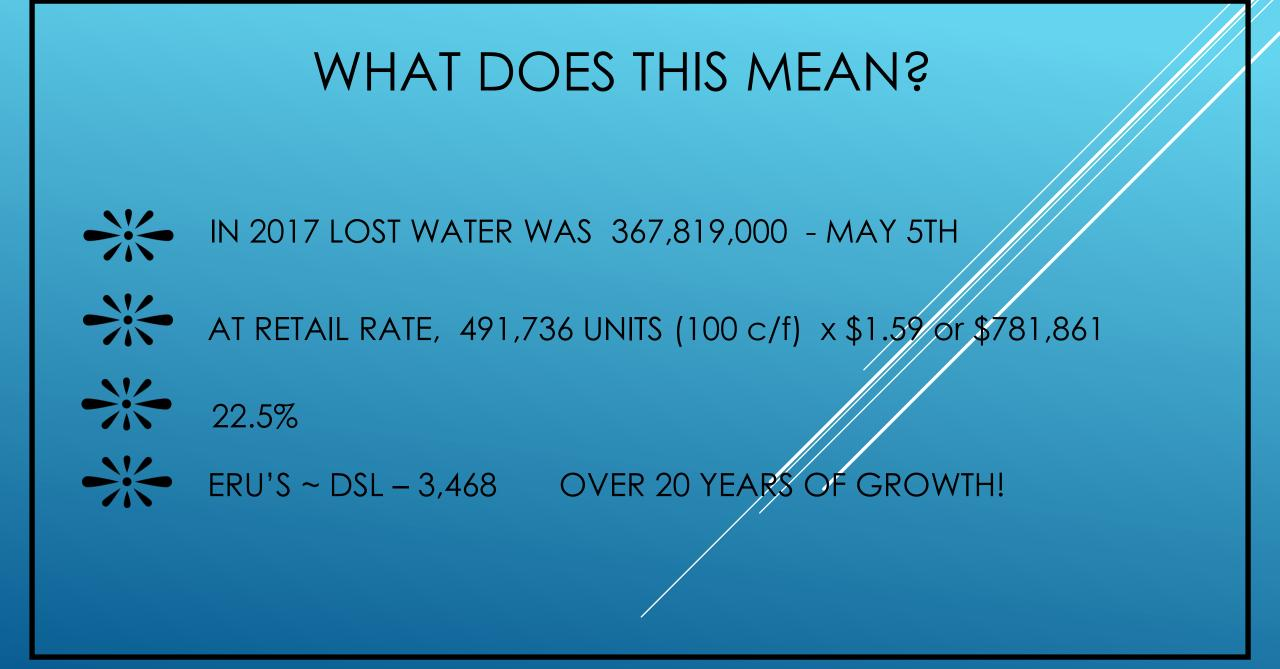
Water Exported (corrected for known errors)	Billed Water Exported			Revenue Water	
Water Supplied	Authorized Consumption	Billed Authorized Consumption	Billed Metered Consumption	Revenue Water	
			Billed Unmetered Consumption		
		Unbilled Authorized Consumption	Unbilled metered Consumption	Non- revenue Water	
			Unbilled unmetered consumption		
	Water Losses	Apparent Losses	Systematic Data Handling Errors		
			Customer Metering Inaccuracies		
			Unauthorized Consumption		
		Real Losses	Leakage on Transmission and Distribution Mains		
			Leakage and Overflows at Utility's Storage Tanks		
			Leakage on Service Connections up to the point of Customer Metering		

/



DIRTY LAUNDRY!





ERU'S = EQUIVALENT RESIDENTIAL UNITS

A EQUIVALENT RESIDENTIAL UNIT IS THAT PORTION OF A WATER FACILITY THAT HAS AN IMPACT ON THE WATER AND WASTEWATER SYSTEM EQUIVALENT TO A SINGLE FAMILY RESIDENCE.

► 5 SERVICES **DOES NOT** ALWAYS EQUAL 5 ERU'S.



WHAT DID WE DO?





**

 \geq

IN 2014, REPLACED OVER REPAIR, CALIBRATED SOURCE METERS

IN 2016, HIRED ECOLOGICS, MANUALLY VERIFIED BILLING DATA AGAINST AMI DATA.

**

IN 2017, DOH WATER LOSS TECHNICAL ASSISTANCE PROGRAM. *TIED LOST WATER TO \$\$ - NOT A STANDARD 10% +/-

IN 2017, **PANIC**!

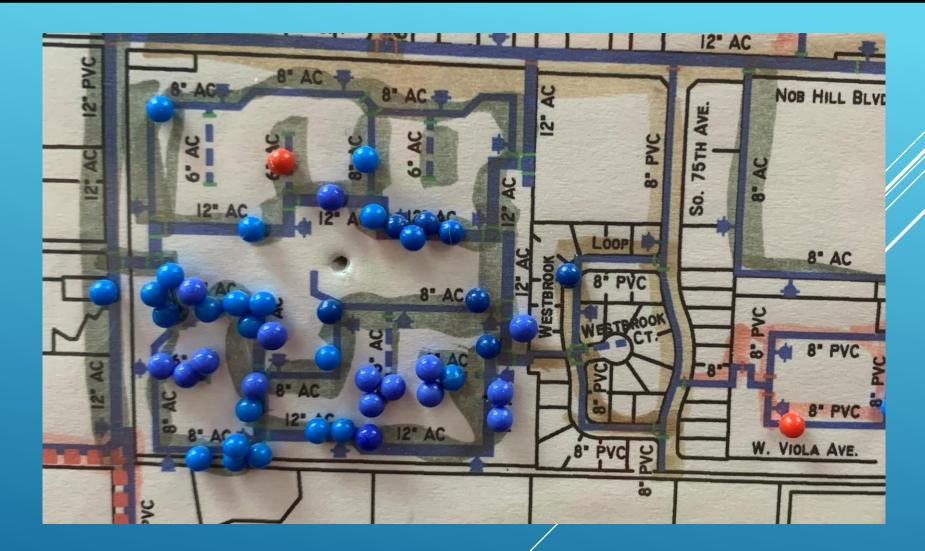
SECRET WEAPON!!







1st SECRET WEAPON ~ JOEL



SERVICE LINE LEAKS~



MACHINE MODIFICATIONS!

2nd SECRET WEAPON ~ CHRIS

MAJORITY OF SERVICE LINE LEAKS – LINER CUTS!







"Even if you are on the right track, you'll get run over if you just sit there." ~Will Rogers~

▶ 1. DO YOU HEAR NOISE AT THE METER? NONE, SOFT, MEDIUM, LOUD

- ► 2. IS THE NODE OPTIMIZED?
- ► 3. IS THERE WATER IN THE BOX?
- ► 4. TYPE OF LID? METAL, PLASTIC, CONCRETE
- ► 5. NEEDS SAWDUST? Y/N
- ► 6. COMMENTS/ PROBLEMS

CREATED NEW SOFTWARE

2017 - 25+
2018 - 75+
2019 - 39+
2020 - 67
2021 - 3

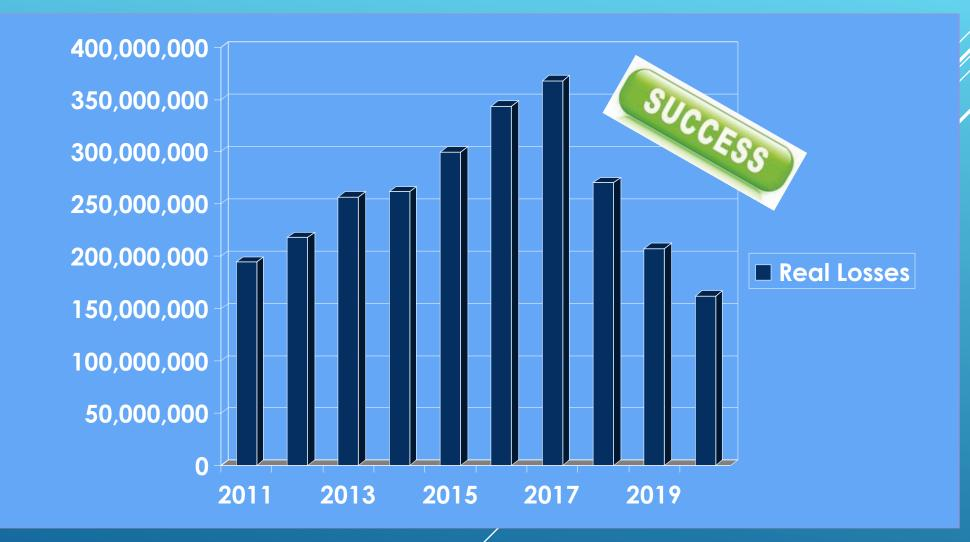
FINDING LEAKS NOT SURFACING!

FOR EVERY SERVICE LEAK IN YOUR SYSTEM THAT SURFACES, HOW MANY LEAKS DO YOU HAVE THAT ARE NOT SURFACING?

BELOW THE SURFACE



ir's rime for the second secon



WHAT DOES THIS MEAN?

367,819,000 - MAY 5th 162,127,000 – FEBRUARY 13th

RETAIL RATE: 491,736 UNITS \$781,861 216,747 UNITS \$344,628

22.5% - 10.3%

ERU'S ~ DSL – 3,468 ERU'S ~ DSL – 1,418

	Actual Savings (April through December, 2019)	Annual Savings (extrapolated)
Energy Savings (kWh)	226,347	339,520
Cost Savings (\$)	\$12,003	\$18,004
% Savings	5.9%	5.9%

Nob Hill Energy Savings Symmary

Put on by: Cascade Energy Sponsored by BPA and Pacific Power Contact: Craig Phillips ~ 509-524-8623

Water System Optimization Cohort





WHAT DOES THE FUTURE HOLD?



Zella West 509-966-0272 Zella@nobhillwater.org





2017 Actual	Gallons	Connections	ERU's
SF Residential	1,019,179,920	9,610	9,610
MF	111,726,516	253	1,053
Commercial	90,327,732	317	852
<u>Industrial</u>	<u>37,239,928</u>	<u>18</u>	<u>351</u>
	1,258,474,096	10,198	11,866
Other Auth Con	7,315,000		69
DSL	367,819,000		3,468
	1,633,608,096	10,198	15,404
GPD/ERU 291			