



•

## VITAL STATISTICS SUMMARY WASHINGTON STATE, 1976

John A. Beare, M. D., M. P. H. Director Health Services Division

Dixy Lee Ray Governor Washington State

Gerald Thomas Acting Secretary Washington State Dept. of Social and Health Services

Vital Statistics Unit May, 1978

## Prepared by Stan H. Lilian, Research Analyst

Ruth Lindsey, Nosologist Sharon George, Nosologist Vital Statistics Unit

#### Introduction

This report contains a summary presentation in tabular form of the vital events of 1976. The format of the tables by county has been changed from the old reporting districts to the more convenient listing of the counties in alphabetic order.

Publication of data on illegitimate births has been suspended because of its uncertain legal status, and one table of marriage data of doubtful reliability has been eliminated.

The population data are the official 1976 estimates for the State of Washington as prepared by the Population Studies division of the Office of Fiscal Management.

and the sector of the sector o

## TABLE OF CONTENTS

#### \*\*\*\*\*

|  | Page |
|--|------|
| Introduction   | iii  |
| Narrative, Background and Definitions  | 1    |
| Summary of the Number of Livebirths, Deaths, Deaths of Infants<br>Under One Year of Age, Maternal Deaths, and Fetal Deaths with<br>Rates, State of Washington, 1920 - 1976   | 10   |
| Population of the State of Washington by Age Group, by Sex,<br>April 1, 1976   | 12   |
| Population, State of Washington, by Counties and Cities of 10,000 Population and Over, April 1, 1976   | 13   |
| Conversion of Birthweight Groups in Grams to Pounds and Ounces   | 14   |
| Natality   | 15   |
| Table 5 - Livebirths in Washington State by Selected Topics  | 16   |
| 5A - Livebirths by Race by Sex<br>5B - Residence by Mother's Age Group, by Sex<br>5C - Residence by Order of Livebirth to Mother<br>5D - Residence by Attendant<br>5E - Multiple Livebirths<br>5F - Occurrence by Institution of Birth<br>5G - Residence and Occurrence by Sex, by Birthweight |      |
| in Grams<br>5H - Livebirths, Fetal Deaths, Residence and Occurrence<br>by Month  |      |
| Table 6- Livebirths with Rates by Place of Residence and<br>Occurrence, Washington State   | 18   |
| Table 7 - Livebirths by Race by Place of Residence,<br>Washington State  | 19   |
| Table 8- Livebirths by Mother's Age Group by Place of<br>Residence, Washington State   | 20   |
| Table 9 - Livebirths by Month by Place of Residence,<br>Washington State   | 21   |
| Table 10 - Livebirths by Institution by Place of Occurrence,<br>Washington State   | 22   |

| Natality (Cont'd)   | Page |
|---|------|
| Table 11 - Livebirths by Birthweight by Place of Residence,<br>Washington State   | 23   |
| Table 12 - Livebirths by Race by Birthweight, Washington<br>State   | 24   |
| Table 13 - Livebirths by Mother's Age by Birthweight,<br>Washington State   | 25   |
| Table 14 - Multiple Livebirths, Immature Livebirths and<br>Livebirths with Congenital Malformations, by Place<br>of Residence, Washington State   | 26   |
| Table 15 - Livebirths by Congenital Malformations by Number<br>of Previous Deliveries to this Mother Resulting<br>in Fetal Deaths, Washington State   | 27   |
| Mortality   | 29   |
| Table 16 - Deaths in Washington State by Selected Topics  | 30   |
| <ul> <li>16A - Race by Sex by Residence</li> <li>16B - Marital Status by Sex, by Residence</li> <li>16C - Age Group by Sex by Residence</li> <li>16D - Infant Deaths, Race by Residence</li> <li>16E - Month by Residence and Occurrence</li> <li>16F - Institution by Occurrence</li> <li>16G - Attendant (Certifier) by Occurrence</li> <li>16H - Leading Causes by Residence</li> <li>16I - Contributory Cause by Residence</li> </ul> |      |
| Table 17 - Deaths with Rates by Place of Residence & Occurrance,<br>Washington State  | 32   |
| Table 18 - Deaths by Sex and Race by Place of Residence,<br>Washington State  | 33   |
| Table 19 - Deaths by Age Group by Place of Residence,<br>Washington State   | 34   |
| Table 20 - Deaths with Rates by Selected Causes by Place of<br>Residence, Washington State  |      |
| Diseases of the Heart, Malignant Neoplasms,<br>Cerebrovascular Disease, Arterioscleresis  | 35   |
| Table 21 - Deaths with Rates by Selected Causes by Place of<br>Residence, Washington State  |      |
| Diabetes Mellitus, Influenza and Pneumonia,<br>Congenital Malformations, Certain Causes of<br>Mortality in Early Infancy  | 36   |

đ

| Mortality (Cont'd)  | Page                           | ŝ |
|---|--------------------------------|---|
| Table 22 - Deaths with Rates by Selected C<br>Residence, Washington State     | auses by Place of              |   |
| Emphysema, Alcoholism, Cirr<br>Chronic and Unspecified Nep                    |                                | 7 |
| Table 23 - Deaths by Certain Infective and<br>by Place of Residence, Washingt | Parasitic Diseases<br>on State | 3 |
| Table 24 - Deaths with Rates by External C<br>Residence, Washington State     | auses by Place of              |   |
| Motor Vehicle, Falls, Drown<br>Other  | ••••••                         | • |
| Table 25 - Deaths with Rates by External C<br>Occurrence, Washington State    | auses by Place of              |   |
| Motor Vehicle, Falls, Drown<br>Other  |                                | ) |
| Table 26 - Deaths with Rates by External C<br>Residence, Washington State     | auses by Place of              |   |
| Suicide, Homocide, Undeterm<br>Injuries                                       |                                | 1 |
| Table 27 - Deaths with Rates by External C<br>Occurrence, Washington State    | auses by Place of              |   |
| Suicide, Homocide, Undeterm<br>Injuries                                       |                                | , |
| Table 28 - Deaths with Rates by Sex and Se<br>Washington State                |                                | 5 |
| Table 29 - Deaths with Rates and Percent by by Five Leading Causes, Washing   |                                |   |
| Table 30 - Deaths by Month of Occurrence by<br>Washington State               |                                | • |
| Table 31 - Deaths by Type of Institution by<br>Washington State               |                                | ) |
| Table 32 - Deaths by Month of Occurrence by<br>Washington State               |                                | ļ |
| Table 33 - Deaths by External Causes by Pla<br>Washington State               |                                |   |
| Table 34 - Length of Attendance by Selecter<br>Washington State               |                                |   |

Page Mortality (Cont'd) Table 35 - Maternal Mortality Summary, Washington State..... 53 35A - Maternal Deaths and Deaths with Mention of Pregnancy: Residence, by Race, by Age Group, with Rates per 10,000 Livebirths 35B - Maternal Deaths, Residence and Occurrence by Cause 35C - Deaths with Mention of Pregnancy, Residence and Occurrence by Primary Cause 35D - Maternal Deaths and Deaths with Mention of Pregnancy, Residence and Occurrence Table 36 - Fetal, Perinatal, Neonatal and Infant Mortality 55 by Place of Residence, Washington State..... Table 37 - Fetal, Perinatal, Neonatal and Infant Mortality by Place of Occurrence, Washignton State..... 56 Table 38 - Fetal Mortality by Sex and Weight, Washington State.... 57 Table 39 - Fetal Mortality by Cause, Washington State..... 58 Table 40 - Infant Mortality by Race by Place of Residence, 59 Washington State..... Table 41 - Infant Mortality by Age and Sex by Cause, 60 Washington State.... Table 42 - Infant Mortality by Leading Causes, Washington State.... 61 Marriages and Dissolutions..... 63 Table 43 - Marriages by County of Marriage, by Month, by Type 65 of Ceremony, Washington State..... Table 44 - Dissolutions by Number of Children Affected by 67 Place of Occurrence, Washington State..... Table 45 - Dissolutions by County of Decree, Type of Decree, Washington State..... 68

\*\*\*\*\*\*

viii

ix

x

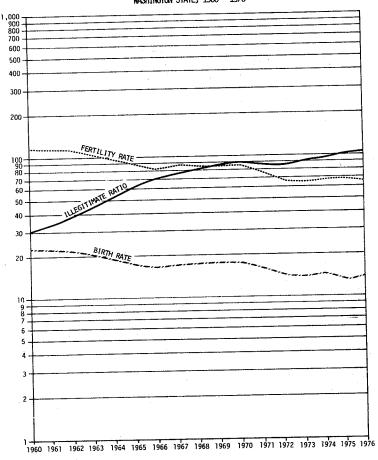
#### GENERAL POPULATION:

The State of Washington had a net gain of 77,476 persons in the official population estimate for April 1, 1976. This represents an increase of 2.2% over 1975, and 4.8% since 1970. The non-white population was estimated at 181,400 for 1975, with 45.0% of these (81,600) being Black. The Blacks and persons of Spanish descent were the largest ethnic groups in the State, and represented 2.3% and 2.4% of the total population, respectively.

The population aged 65 and older is estimated at 372,300 for 1976, which is an increase of 50,239 (15.6%) since 1970. There has been an estimated net immigration of 14,700 persons 65 years and older between 1970 and 1975.

#### NATALITY

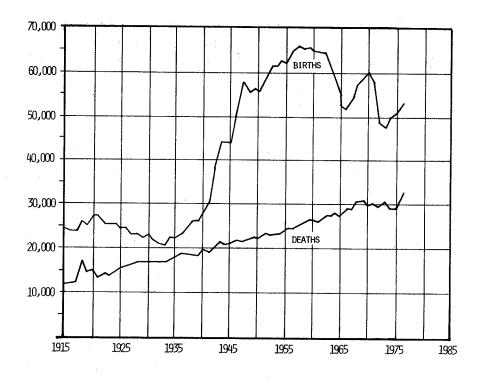
There were 2,183 more livebirths in Washington in 1976 than there were in 1975, the birthrate rising to 14.8 per 1,000 estimated population, even with the larger population estimate for the current year.



#### Fertility rate, birth rate, and illegitimate ratio per 1,000 livebirths: Washington state, 1960 - 1976

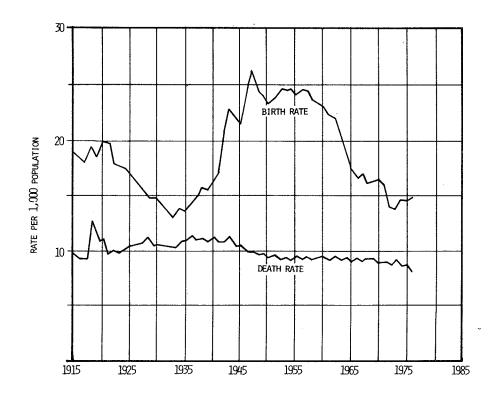
**1915 - 1976** WASHINGTON VITAL STATISTICS SUMMARY, 1976

**BIRTHS and DEATHS** 



## BIRTH and DEATH RATES 1915 - 1976

WASHINGTON VITAL STATISTICS SUMMARY, 1976



#### MORTALITY

There were 497 more deaths (30,275) recorded in 1976 than in 1975. The death rate remained at 8.5 per 1,000 population.

The crude death rate for the State of Washington, from all causes of death, has declined from 9.4 per 100,000 in 1955 to 8.5 per 100,000 in 1976.

#### INFANT MORTALITY

There was a decrease of 33 infant deaths in 1976 (765) from the previous year, which resulted in a rate of 14.4 per 1,000 livebirths, the same as 1975. This rate is lower than any other year.

The sudden Infant Death Syndrome (SIDS) was first listed as a separate cause of death in the International Classification of Disease, Adapted (ICDA), 8th Revision, in 1974. These data to date are somewhat limited for trend analysis. There was 116 SIDS deaths reported in 1974, 119 reported in 1975, and 149 in 1976, an increase of over 28% in three years.

#### FETAL DEATHS

There were 18 more fetal deaths (439) in Washington this year than last year, the ratio of 8.3 fetal deaths to 1,000 livebirths being the same as for 1975. This is the lowest ratio on record.





#### MATERNAL DEATHS

Three maternal deaths in 1976, down two from 1975, resulted in a rate of 0.6 per 10,000 livebirths. Two of the three deaths were of white mothers, the other was black. The age distribution shows one death each in the 20-24, 25-29 and 30-34 year age groups.

#### MARRIAGE AND DISSOLUTION

There were 41,934 marriages performed in 1976, 167 more than 1975, an increase of 0.4%. On the other hand, the total terminations of marriage (27,048) increased by 265 (4.7%) from 1975. Of these terminations, 192 were annulments and 72 were separate maintenance decrees. In 18 cases the type of decree was not stated.

#### BACKGROUND

#### RELIABILITY OF THE DATA

In analyzing any data, the possibility of errors in the data must not be overlooked. There are several types of possible errors, including underregistration, errors made by the informant, and errors in compilation and processing. The most potentially dangerous error, however, is probably that of improper interpretation.

Statistics are neither more true nor false than the interpretation given to them. It should be emphasized that most of the rates computed in this report are crude rates. For comparing geographic areas, crude rates are limited. They do not reflect differences in age, sex, race, and other population characteristics. In addition, it is important to recognize the possible distortion in these rates where the number of events or the population is small. Minor variations in the number of events may result in major changes in the rates. Special caution should also be exercised in analysing trend data, because of changes throughout the years in medical diagnosis, coding definitions, and registration coverage.

#### POPULATION

Population data in this report is an estimate of population, April 1, 1976, provided by the Office of Program Planning and Fiscal Management, House Office Building, Olympia, Washington.

#### RATES

Rates are calculated by dividing the event of concern by the population at risk or a related population and multiplying by a constant. Death rates from all causes and livebirths are expressed in terms of 1,000 estimated population; deaths from a specific cause are based on 100,000 estimated population (excluding maternal and infant causes); maternal deaths are calculated per 10,000 livebirths; infant, neonatal and fetal deaths are calculated per 1,000 livebirths.

### CAUSE OF DEATH CLASSIFICATION

The cause of death presented herein are classified in accordance with the Eighth Revision of the International Classification of Diseases, Adapted, 1967; Public Health Service Publication No. 1693, U.S. Government Printing Office.

Specific causes of death in this report are shown in groupings of 79 causes. Leading causes were selected from a consolidation of these 79 causes.

#### RATES AND WHOLE NUMBERS

Rates are rounded to the nearest tenth. When the rate or percent is less than one-tenth, the entry is left blank.

When whole numbers are used, a blank or dash (-) indicates none or zero.

#### DEFINITIONS

#### GENERAL TERMS

BIRTH WEIGHT - Weight of fetus or infant at time of delivery (normally recorded in pounds and ounces).

FETAL DEATH - A birth after 20 weeks gestation which is not a live birth.

GESTATIONAL PERIOD - Number of weeks elapsed between the first day of the last menstrual period and date of delivery.

INFANT DEATH - Death of an infant under one year of age.

LIVE BIRTH - A birth that shows any sign of life after delivery.

- LIVE BIRTH ORDER Order number is equal to number of previous livebirths plus current birth.
- MATERNAL DEATH Death attributable to complications of pregnancy, childbirth, or the puerperium.
- NEONATAL DEATH Death of an infant within the first 27 days of life.
- OCCURRENCE DATA Data allocated by place where event occurred, regardless of the person's place of residence.
- PERINATAL DEATH Includes stillbirths and deaths to infants within the first six days of life.
- PREMATURE BIRTH A livebirth weighing 5 1/2 pounds (2,500 grams) or less. If birth weight is not stated, length of gestation (under 37 weeks) is used.
- RESIDENCE DATA Data allocated by place of residence of the decedent (deaths), or by place of residence of the child's mother (births, stillbirths).

#### RATES

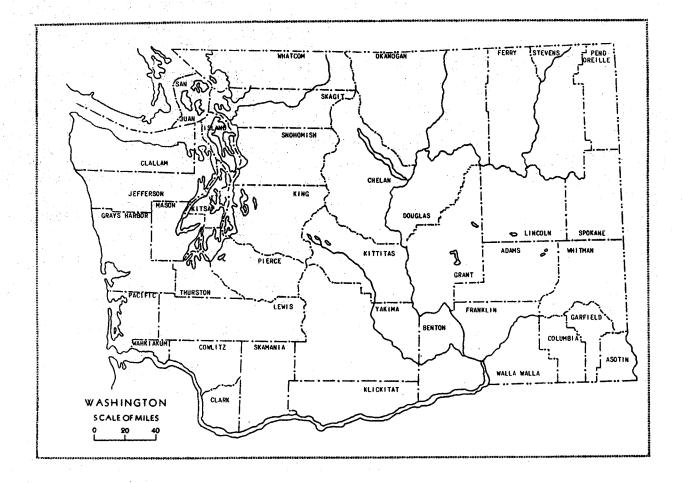
- AGE-SPECIFIC DEATH RATE Number of deaths in a specific age group per 100,000 population in that age group.
- CAUSE-SPECIFIC DEATH RATE Number of deaths from a specific cause per 100,000 population.
- (CRUDE) BIRTH RATE Number of live births per 1,000 population.

(CRUDE) DEATH RATE - Number of deaths per 1,000 population.

FERTILITY RATE - Number of livebirths per 1,000 women 15-44 years of age.

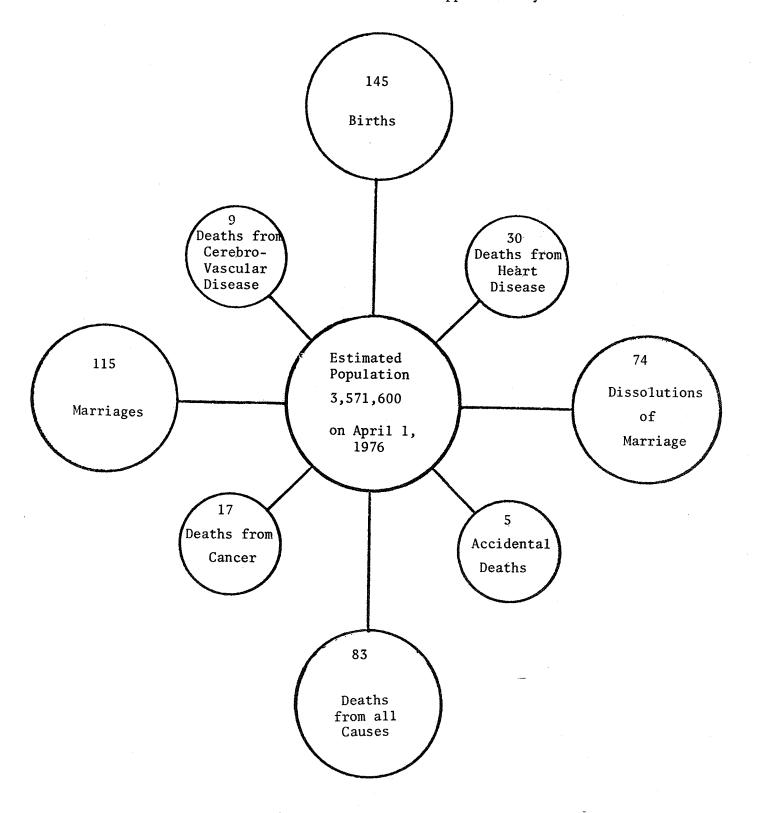
FETAL DEATH RATE - Number of stillbirths per 1,000 livebirths.

INFANT DEATH RATE - Number of infant deaths per 1,000 livebirths.
MATERNAL DEATH RATE - Number of maternal deaths per 10,000 livebirths.
NEONATAL DEATH RATE - Number of neonatal deaths per 1,000 livebirths.
PERINATAL DEATH RATE - Number of perinatal deaths per 1,000 livebirths,
plus fetal deaths.



VITAL EVENTS FOR WASHINGTON RESIDENTS IN 1976

Each day in Washington, there were approximately:



9 - **x** 

| ONE  |   |
|--|---|
| UNDER  |   |
| INFANTS  | ITU DATC  |
| OF   | 1   |
| DEATHS   | DEATHS  |
| DEATHS,  | ND FFTAI  |
| SUMMARY OF THE NUMBER OF LIVEBIRTHS, DEATHS, DEATHS OF INFANTS UNDER ONE | VEAR OF AGE MATERNAL DEATHS AND FETAL DEATHS WITH DATES |
| 0F   | TFRI  |
| UMBER  | F MA  |
| Z<br>Ш   | AG  |
| Ħ  | Э   |
| OF   | FAR   |
| SUMMARY  | >   |
|  |   |

YEAR UP AGE, MAIEKNAL DEATHS, AND FETAL DEATHS, WITH RATES STATE OF WASHINGTON, 1920 - 1976

| al<br>ths         | Ratio**    | 32.8   | 31.2        | 28.8   | 26.9     | 28.0   | 27.0     | 30.0   | 27.9   | 27.7     | 25.2   | 26.1          | 26.8   | 24.8     | 21.4     | 23.1   | 21.0   | 20.0     | 19.9   | 16.5      | 17.0     | 16.4  | 14.4  | 15.6   | 13.0   | 13.7           | 15.2<br>16.7           | 10.1        |
|-------------------|------------|--------|-------------|--------|----------|--------|----------|--------|--------|----------|--------|---------------|--------|----------|----------|--------|--------|----------|--------|-----------|----------|-------|-------|--------|--------|----------------|------------------------|-------------|
| Fetal<br>Deaths   | Number     | 888    | 852         | 731    | 680      | 117    | 667      | 719    | 650    | 641      | 572    | 601           | 591    | 530      | 446      | 520    | 469    | 468      | 495    | 440       | 450      | 459   | 445   | 606    | 575    | 607            | 672<br>860             | 002         |
| rnal<br>ths       | Rate***    | 92.0   | 70.4        | 74.9   | 62.9     | 65.8   | 56.6     | 72.5   | 64.8   | 75.6     | 66.1   | 64.3          | 64.0   | 65.0     | 67.0     | 46.7   | 53.6   | 49.2     | 47.4   | 35.2      | 36.6     | 31.8  | 21.3  | 20.1   | 16.3   | 16.3           | 17.8<br>12.5           | <b>L</b> •J |
| Materna<br>Deaths | Number     | 249    | 192         | 190    | 159      | 167    | 140      | 174    | 151    | 175      | 150    | 148           | 141    | 139      | 140      | 105    | 120    | 115      | 118    | 94        | 97       | 89    | 66    | 78     | 72     | 72             | 79<br>65               | 2           |
| Infant<br>Deaths  | Rate**     | 66.4   | 55.5        | 61.7   | 56.5     | 56.2   | 56.4     | 56.4   | 49.8   | 48.1     | 48.9   | 48.7          | 48.3   | 45.2     | 38.8     | 43.1   | 44.6   | 45.6     | 39.3   | 38.8      | 36.9     | 34.7  | 34.4  | 33.0   | 34.7   | 33.7           | 34.4<br>33.2           | 1<br>• C    |
| Inf<br>Dea        | Number     | 1,797  | 1,512       | 1,566  | 1,428    | 1,426  | 1,395    | 1,352  | 1,162  | 1,115    | 1,110  | 1,122         | 1,064  | 967      | 811      | 968    | 998    | 1,064    | 978    | 1,035     | 977      | 969   | 1,065 | 1,278  | 1,534  | 1,493          | 1,523<br>1,723         | · · · ·     |
| Deaths            | Rate*      | 11.1   | <b>9</b> •6 | 10.1   | 9.7      | 10.1   | 10.4     | 10.5   | 10.6   | 10.9     | 10.6   | 10.6          | 10.4   | 10.3     | 10.3     | 10.7   | 10.9   |          | 11.1   |           |          |       |       | •      |        | •              | 10.3                   | -           |
| Dea               | Number     | 15,164 | 13,254      | 14,249 | 13,856   | 14,580 | 15,280   | 15,670 | 15,950 | 16,723   | 16,413 | 16,678        | 16,524 | 16,581   | 16,705   | 17,456 | 18,046 | 19,057   | 18,771 | 18,514    | w        | 5     | Q,    | $\sim$ | 5      | <u> </u>       | 21,292<br>21,620       | -           |
| irths             | Rate*      |        |             |        |          |        |          |        |        |          |        |               |        |          |          | ĉ      |        |          |        |           |          |       | ~     | 0      | $\sim$ | $\sim$         | 21.4<br>24.3           | ۲           |
| Livebirths        | Number     | ੍ਰ     | ~           | പ്     | <u>_</u> | റ്     | <b>`</b> | ດູ     | ຕູ     | <b>_</b> | ٩      | ੍ਰ            | ੍ਰ     | ຕູ       | ∝ຸ       | 4      | ຕູ     | പ്       | ∝ູ     | <u>``</u> | 4        | ດູ    | ດູ    | ~      | $\sim$ | ∿ຼ             | 44,296<br>51,941       | 2           |
|                   | Population | 367,0  | 385,7       | 407,1  | 427,3    | 447,2  | 467,6    | 487,6  | 507,8  | 528,2    | 548,4  | 568,0         | 585,0  | 602,5    | 619,7    | 636,9  | 654,0  | 671,4    | 689,1  | 706,0     | 723,4    | 752,4 | 816,7 | 880,7  | ,945,0 | <b>,</b> 009,6 | 2,073,600<br>2,137,600 | )<br>       |
|                   | Year       | $\sim$ | $\sim$      | $\sim$ | $\sim$   | $\sim$ | $\sim$   | $\sim$ | $\sim$ | $\sim$   | $\sim$ | $\mathcal{C}$ | $\sim$ | $\infty$ | $\infty$ | $\sim$ | က      | $\infty$ | $\sim$ | $\sim$    | $\infty$ | 4     | 4     | 4      | 4      | 4              | 1945<br>1946           | •           |

TABLE 1 (Cont'd)

|              | Z           | 4            | · _        | Deaths    | Inf<br>Dea    | •        | Materna<br>Deaths | aternal<br>Deaths | Fet<br>Dea | Fetal<br>Deaths |
|--------------|-------------|--------------|------------|-----------|---------------|----------|-------------------|-------------------|------------|-----------------|
| opulation    | Number      | Rate*        | Number     | Rate*     | Number        | Rate**   | Number            | Rate***           | Number     | Ratio**         |
| 202,400      | 58,230      | 26.4         | 21,763     |           | 1,630         | 28.0     |                   | 10.1              | 907        | •               |
| 3            | 5,46        | 4            | *****      |           | 1,525         |          | 36                | 6.5               | 776        | 14.0            |
| ŝ            | 6,43        | 4            | $\sim$     |           | 1,526         | 27.0     |                   | • •               | 850        | • •             |
| ~            | 5,75        | નં           | $\sim$     |           | 1,526         | •        | 28                | •                 | 799        | 14.3            |
| 4            | 7,95        | പ്പ          | ന          |           | 1,412         | 24.3     | 33                | •                 | 850        | •               |
| ക്           | 4.1         | 4            | $\sim$     |           | 1 522         | 24.8     | 15                | •                 | 857        | •               |
| 2            | 1.57        | 4            | 1 ന        |           | - <b>5</b> 56 | 25.2     |                   | ٠                 | 100        | •               |
| ୖଡ଼          | 2,70        | 4            | ററ         | 9. I      | 1 514         | 24.1     | 0                 | 4.0               | 400<br>400 |                 |
| š            | 2,29        | ੇ <b>ਚ</b>   | 9          |           | 1,520         | •        | 16                | • •               | 806        | •               |
| 5            | 4,99        | 4            | ৰ          |           | 1.524         | 23.4     | 13                | • •               | 777        | •               |
| 2            | 5,98        | 4.           | ഹ          |           | 1.596         | 24.2     | 50                |                   | 793        | •               |
| 6            | 5,57        | ന            | ഹ          |           | 1,707         | 26.0     |                   |                   | 764        | • •             |
| 2            | 5,72        | e.           | Q          |           | 1,570         | 23.9     | م                 | 1.4               | 749        | • •             |
| ភ            | 5,25        | $\sim$       | 26,505     | 9.3       | 1,528         | 23.4     | 17                | 2.6               | 738        |                 |
| 6            | 5,01        | N.           | SO.        |           | 1,467         | 22.6     | 19                | 2.9               | 756        | • •             |
| ¥            | <b>4</b> 8] | ~            | ~          |           | 1,476         | 22.8     | 9                 | 0.9               | 704        | •               |
| 2            | <b>[</b> ]  | ਂ            | ~          |           | 1,339         |          | 10                | 1.6               | 657        | •               |
| 8            | 7,14        | <del>о</del> | $\infty$   |           | 1,277         |          | 7                 | 1.2               | 637        | •               |
| G.           | 2,80        | ~            | ~          |           | 1,130         |          | 15                | 2.8               | 639        | 12.1            |
| цл -<br>Сц - | 1,77        | <del>ن</del> | σ          |           | 1,084         |          | 13                | 2.5               | 554        | 10.7            |
| 8            | 4,87        | ~            | σ          | 9.1       | 1,050         | 19.1     | 12                | 2.2               | 573        | 10.4            |
| S.           | 7,20        | 2.           | 0          |           | 1,120         | 19.6     | ω                 | 1.4               | 620        | 0               |
| un line      | 9,35        | ~            | $\circ$    | 9.1       |               | 18.8     | 12                | 2.0               | 651        | -               |
| S.           | 0,49        | ~            | δ          | 8.8       |               |          | თ                 | •                 | 640        | 0               |
| ଳ<br>ଳ       | 5,30        | ۍ<br>و       | $\circ$    | 8.8       | 1,008         | 18.2     | 2                 |                   | 574        | 10.4            |
|              | 8,25        | 4            | σ          | 8.7       | 805           |          | 9                 |                   | 428        |                 |
| 2            | 7,63        | ÷.           | $\circ$    | 0.0       | 781           |          | m                 | •                 | 430        |                 |
| Ω<br>        | 0.0         | 4            | σ          | 8.6       | 763           |          | 4                 | 0.8               | 450        |                 |
| 21           | 0,82        | 4            | 5          | 8.5       | 798           |          | 5                 | •                 | 421        |                 |
|              | о           | 4            | 0          | 8.5       | 765           | 14.4     | ო                 |                   | 439        | •               |
| 00 Populati  | ion         | d**          | er 1,000 L | ivebirths |               | ***per ] | 10.000 Livebirths | ebirths           |            |                 |
| aion osc     |             | 5 - 2 - 2    | 1 - 5 - 1  |           | 000           |          |                   |                   | •          |                 |

1933 and prior are occurrence figures, also Infant Mortality 1938 and Fetal Deaths 1935-1938, all others residence figures. 1961-1969 are revised estimates provided by the Office of Program Planning and Fiscal Managment.

| TABL | Ε | 2 |
|------|---|---|
|      |   |   |

| · ·         |           |           |           |
|-------------|-----------|-----------|-----------|
| Age Group   | Total     | Male      | Female    |
| TOTAL       | 3,571,600 | 1,768,500 | 1,803,100 |
| Under 1 Yr. | 50,900    | 26,000    | 24,900    |
| 1 - 4       | 197,400   | 100,900   | 96,500    |
| 5 - 9       | 290,600   | 148,700   | 141,900   |
| 10 - 14     | 320,300   | 163,800   | 156,500   |
| 15 - 19     | 352,400   | 180,100   | 172,300   |
| 20 - 24     | 341,900   | 174,100   | 167,800   |
| 25 - 29     | 315,000   | 159,100   | 155,900   |
| 30 - 34     | 242,200   | 121,900   | 120,300   |
| 35 - 39     | 192,500   | 96,600    | 95,900    |
| 40 - 44     | 174,100   | 86,600    | 87,500    |
| 45 - 49     | 184,500   | 91,000    | 93,500    |
| 50 - 54     | 195,200   | 94,500    | 100,700   |
| 55 - 59     | 183,400   | 89,300    | 94,100    |
| 60 - 64     | 158,900   | 76,800    | 82,100    |
| 65 - 69     | 129,300   | 60,600    | 68,700    |
| 70 - 74     | 95,200    | 42,200    | 53,000    |
| 75 - 79     | 68,300    | 27,600    | 40,700    |
| 80 - 84     | 45,000    | 16,600    | 28,400    |
| 85 and Over | 34,500    | 12,100    | 22,400    |

POPULATION OF THE STATE OF WASHINGTON BY AGE GROUP, BY SEX, APRIL 1, 1976

## POPULATION, STATE OF WASHINGTON, BY COUNTIES AND CITIES OF 10,000 POPULATION AND OVER, APRIL 1, 1976

| Adams        |         | 13,709    | Kittitas                | 25,500    |
|--------------|---------|-----------|-------------------------|-----------|
| Asotin       |         | 14,800    |                         | 200       |
| Benton       |         | 78,700    | Klickitat               | 13,200    |
| Kennewick    | 21,301  |           | Lewis                   | 48,600    |
| Richland     | 30,009  |           | Centralia 10,           | 582       |
| Chelan       |         | 41,100    | Lincoln                 | 9,500     |
| Wenatchee    | 17,700  |           | Mason                   | 24,300    |
| Clallam      | te egis | 39,800    | Okanogan                | 26,900    |
| Port Angeles | 16,506  |           | Pacific                 | 15,800    |
| Clark        |         | 154,300   | Pend Oreille            | 6,900     |
| Vancouver    | 46,500  |           | Pierce                  | 420,700   |
| Columbia     |         | 4,500     | Puyallup 15.            | 500       |
| Cowlitz      |         | 71,600    | Tacoma 156,             |           |
| Kelso        | 10,500  | -         | San Juan                | 5,700     |
| Longview     | 29,550  |           | Skagit                  | 54,100    |
| Douglas      | •       | 19,000    |                         | 300       |
| Ferry        |         | 4,300     | Skamania                | 5,800     |
| Franklin     |         | 27,500    | Snohomish               | 270,100   |
| Pasco        | 14,618  | •         | Edmonds 25,             | 039       |
| Garfield     |         | 2,900     | Everett 52,             |           |
| Grant        |         | 43,900    | Lynnwood 20,            |           |
| Moses Lake   | 10,165  |           | Mountlake Terrace 16,   |           |
| Grays Harbor |         | 60,500    | Spokane                 | 300,600   |
| Aberdeen     | 18,980  |           | Spokane (city) 174.     |           |
| Hoguiam      | 10,445  |           | Stevens                 | 22,900    |
| Island       | ,       | 33,500    | Thurston                | 94,300    |
| Oak Harbor   | 11,271  | 55,500    | Lacey 11,               |           |
| Jefferson    |         | 11,800    | Olympia 25,4            |           |
| 0011013011   |         | 11,000    | Ulympia 25,             | +00       |
| King         |         | 1,155,709 | Wahkiakum               | 3,682     |
| Auburn       | 22,600  |           | Walla Walla             | 43,000    |
| Bellevue     | 67,000  |           | Walla Walla (city) 23,8 |           |
| Kent         | 17,500  |           | Whatcom                 | 90,000    |
| Kirkland     | 15,100  |           | Bellingham 42,          |           |
| Mercer Islan |         |           | Whitman 42,             | 40,500    |
| Redmond      | 16,445  |           | Pullman 23,5            |           |
| Renton       | 26,500  |           | Yakima 23,3             | 153,300   |
| Seattle      | 503,500 |           |                         |           |
| Kitsap       |         | 118,600   | Yakima (city) 49,       | 100       |
| Bremerton    | 37,900  | ,000      | STATE TOTAL             | 3,571,600 |

#### CONVERSION OF BIRTHWEIGHT GROUPS IN GRAMS TO POUNDS AND OUNCES

POUNDS AND OUNCES GRAMWEIGHT 2 lbs. 3 oz. and less 1,000 grams and under 2 lbs. 4 oz. - 3 lbs. 4 oz. 1,001 - 1,500 1,501 - 2,000 3 lbs. 5 oz. - 4 lbs. 6 oz. 2,001 - 2,500 4 lbs. 7 oz. - 5 lbs. 8 oz. 2,501 - 3,000 5 lbs. 9 oz. - 6 lbs. 9 oz. 6 lbs. 10 oz. - 7 lbs. 11 oz. 3,001 - 3,500 3,501 - 4,0007 lbs. 12 oz. - 8 lbs. 13 oz. 4,001 - 4,500 8 lbs. 14 oz. - 9 lbs. 14 oz. 4,501 grams and over 9 lbs. 15 oz. and over

One pound = 453.59 grams

# NATALITY

| Race       | Total  | Male   | Female | Sex<br>Unk. | Age Group   | Total  | Male   | Female | Unk. |
|------------|--------|--------|--------|-------------|-------------|--------|--------|--------|------|
| All Races  | 53,004 | 27,258 | 25,745 | 1           | Total       | 53,004 | 27,258 | 25,745 | 1    |
| White      | 48,046 | 24,706 | 23,340 |             | Under 15    | 102    | 45     | 57     |      |
| Negro      | 1,912  |        | 921    | 1           | 15 - 19     | 7,580  | 3,907  | 3,673  |      |
| Indian     | 1,242  | 640    | 602    |             | 20 - 24     | 19,332 | 9,947  | 9,385  |      |
| Japanese   | 282    | 147    | 135    |             | 25 - 29     | 17,473 | 8,966  | 8,506  | 1    |
| Chinese    | 184    | 92     | 92     |             | 30 - 34     | 6,622  | 3,447  | 3,175  | -    |
| Filipino   | 455    | 243    | 212    |             | 35 - 39     | 1,586  | 796    | 790    |      |
| Other and  |        |        |        |             | 40 - 44     | 284    | 137    | 147    |      |
| Not Stated | 883    | 440    | 443    |             | 45 and Over | 17     | 7      | 10     |      |
|            |        |        |        | •           | Unknown     | 8      | 6      | 2      |      |

## LIVEBIRTHS IN WASHINGTON STATE BY SELECTED TOPICS, 1976

% of . Order of Child Number Total

| Total        | 53,004 | 100.0 |
|--------------|--------|-------|
| lst child    | 22,873 | 43.2  |
| 2nd child    | 17,499 | 33.0  |
| 3rd child    | 7,566  | 14.3  |
| 4th child    | 2,798  | 5.3   |
| 5th child    | 1,135  | 2.1   |
| 6th child    | 548    | 1.0   |
| 7th child    | 281    | 0.5   |
| 8th child    | 132    | 0.2   |
| 9th child    | . 78   | 0.1   |
| 10th or more | 94     | 0.2   |

Ε. Multiple Livebirths

- 519 sets of twins, both liveborn 2 sets of twins, one liveborn l stillborn
  - 5 sets of triplets, all liveborn 3 sets of triplets, one liveborn

| Attendant  | Number                          | % of<br>Total           |
|--|---------------------------------|-------------------------|
| Total  | 53,004                          | 100.0                   |
| M.D.<br>Osteopath<br>Midwife<br>Nurse<br>Chiropractor<br>Other and | 51,561<br>907<br>220<br>13<br>4 | 97.3<br>1.7<br>0.4<br>* |
| Not Stated   | 299                             | 0.6                     |

\* Less than .05 of one percent.

Occurrence by Institution of Birth F.

| Institution  | Occurrence<br>Livebirths | % of<br>Total |
|--|--------------------------|---------------|
| Total  | 52,768                   | 100.0         |
| General Hospital<br>Private Residence<br>Other and | 51,723<br>507            | 98.0<br>1.0   |
| Not Stated   | 5 <b>3</b> 8             | 1.0           |

## LIVEBIRTHS IN WASHINGTON STATE BY SELECTED TOPICS, 1976

## G. Residence and Occurence by Sex, by Birthweight in Grams

|  | Resi  | dence Live  | births   | Occurrence Livebirths |   |   |  |        |  |
|--|---|---|--|-----------------------|---|---|--|--------|--|
| Birthweight in Grams   | Total   | Male  | Female   | Unknown               | Total   | Male  | Female   | Unknow |  |
| Total  | 53,004  | 27,258  | 25,745   | 1                     | 52,768  | 27,136  | 25,631   | 1      |  |
| 1,000 grams and under<br>1,001 - 1,500<br>1,501 - 2,000<br>2,001 - 2,500<br>2,501 - 3,000<br>3,001 - 3,500<br>3,501 - 4,000<br>4,001 - 4,500<br>4,501 and Over<br>Not Stated | 196<br>250<br>579<br>1,898<br>7,498<br>18,828<br>16,726<br>5,608<br>1,344<br>77 | 105<br>139<br>280<br>865<br>3,236<br>8,973<br>9,213<br>3,472<br>937<br>38 | 91<br>111<br>299<br>1,032<br>4,262<br>9,855<br>7,513<br>2,136<br>407<br>39 | 1                     | 199<br>248<br>582<br>1,905<br>7,477<br>18,747<br>16,615<br>5,597<br>1,326<br>72 | 105<br>136<br>287<br>869<br>3,226<br>8,946<br>9,138<br>3,467<br>923<br>39 | 94<br>112<br>295<br>1,035<br>4,251<br>9,801<br>7,477<br>2,130<br>403<br>33 | 1      |  |

H. Livebirths, and Fetal Deaths, Residence and Occurrence by Month

Total Livebirths

Fetal Deaths

Residence Occurrence

| Total  | 53,004  | 52,768  |
|--|---|---|
| January<br>February<br>March<br>April<br>May<br>June<br>July<br>August<br>September<br>October<br>November | 4,161<br>3,930<br>4,580<br>4,251<br>4,469<br>4,479<br>4,591<br>4,695<br>4,633<br>4,522<br>4,200 | 4,123<br>3,897<br>4,536<br>4,217<br>4,442<br>4,465<br>4,574<br>4,691<br>4,590<br>4,529<br>4,195 |
| December   | 4,493   | 4,509   |

Residence Occurrence

| 439 | 447 |
|-----|-----|
| 27  | 28  |
| 36  | 36  |
| 44  | 44  |
| 36  | 37  |
| 35  | 36  |
| 43  | 45  |
| 40  | 39  |
| 34  | 35  |
| 33  | 34  |
| 45  | 45  |
| 38  | 38  |
| 28  | 30  |

#### LIVEBIRTHS WITH RATES BY PLACE OF RESIDENCE AND OCCURRENCE, BY SEX, WASHINGTON STATE, 1976

| LIVEBIRTHS WITH RA                | TES BY PLACE          |                      | ICE AND OCCUR        | RENCE, BY S           | EX, WASHINGTON STAT<br>Occurr |                      |
|-----------------------------------|-----------------------|----------------------|----------------------|-----------------------|-------------------------------|----------------------|
| County and City                   | Number                | Rate*                | Male                 | Female                | Sex<br>Unknown Number         | Rate*                |
| STATE TOTAL                       | 53,004                | 14.8                 | 27,258               | 25,745                | 1 52,768                      | 14.8                 |
| Adams                             | 294                   | 21.4                 | 141                  | 153                   | 291                           | 21.2                 |
| Asotin                            | 232                   | 15.7                 | 125                  | 107                   | 313                           | 21.1                 |
| Benton<br>Kennewick               | 1,331<br>424          | 16.9<br>19.9         | 701<br>218           | 630<br>206            | 1,402<br>467                  | 17.8<br>21.9         |
| Richland                          | 478                   | 15.9                 | 264                  | 214                   | 828                           | 27.6                 |
| Chelan<br>Wenatchee               | 508<br>227            | 12.4<br>12.8         | 266<br>124           | 242<br>103            | 811<br>717                    | 19.7<br>40.5         |
| Clallam<br>Port Angeles           | 646<br>218            | 16.2<br>13.2         | 309<br>101           | 337<br>117            | 648<br>557                    | 16.3<br>33.7         |
| Clark<br>Vancouver                | 2,480<br>882          | 16.1<br>19.0         | 1,257<br>429         | 1,223<br>453          | 1,777                         | 11.5<br>37.8         |
| Columbia                          | 73                    | 16.2                 | 40                   | 33                    | 26                            | 5.8                  |
| Cowlitz<br>Kelso                  | 1,225                 | 17.1 21.5            | 614<br>122           | 61 1<br>104           | 1,458<br>0                    | 20.4                 |
| Longview                          | 502                   | 17.0                 | 256                  | 246                   | 1,456                         | 49.3                 |
| Douglas                           | 292                   | 15.4                 | 157                  | 135                   | 1                             | 0.1                  |
| Ferry                             | 66                    | 15.3                 | 31                   | 35                    | 20                            | 4.7                  |
| Franklin<br>Pasco                 | 66U<br>355            | 24.0<br>24.3         | 336<br>169           | 324<br>186            | 541<br>541                    | 19.7<br>37.0         |
| Garfield                          | 37                    | 12.8                 | 18                   | 19                    | 29                            | 10.0                 |
| Grant.<br>Moses Fake              | 878<br>190            | 20.0<br>18.7         | 448<br>113           | 430<br>77             | 753<br>455                    | 17.2<br>44.8         |
| Grays Harbor<br>Aberdeen          | 92H<br>92H            | 15.3<br>6.4          | 492<br>136           | 436<br>126            | /91<br>/34                    | 13.1<br>18.0         |
| Hoqu i am                         | 157                   | 15.0                 | 86                   | 71                    | 1                             | 0.1                  |
| Island<br>Oak Harbor              | 646<br>302            | 19.3<br>26.8         | 322<br>146           | 324<br>156            | 590<br>0                      | 17.6                 |
| Jefferson                         | 171                   | 14.5                 | 84                   | 87                    | 125                           | 10.6                 |
| King<br>Auburn                    | 13,761<br>379         | 11.9<br>16.8         | 7,071<br>191         | 6,690<br>188          | 15,169<br>545                 | 13.1<br>24.1         |
| Bellevue<br>Kent                  | 668<br>324            | 10.0<br>18.5         | 348<br>171           | 320<br>153            | 1,302                         | 19.4<br>0.3          |
| Kirkland<br>Mercer Island         | 305<br>135            | 20.2                 | 150<br>62            | 155<br>73             | 549<br>1                      | 36.4                 |
| Redmond<br>Renton                 | 246<br>486            | 15.0<br>18.3         | 115<br>243           | 131<br>243            | 3<br>1,550                    | 0.2<br>58.5          |
| Seattle<br>Kitsap                 | 5,479<br>1,773        | 10.9<br>14.9         | 2,874<br>925         | 2,605<br>848          | 9,504<br>1,737                | 18.9<br>14.6         |
| Bremerton                         | 630<br>306            | 16.6<br>12.0         | 337<br>155           | 293<br>151            | · 1,699<br>274                | 44.8<br>10.7         |
| Kittitas<br>Ellensburg            | 137                   | 10.4                 | 77                   | 60                    | 271                           | 20.5                 |
| Klickitat                         | 240                   | 18.2                 | 121                  | 119                   | 216                           | 16.4                 |
| Lewis<br>Centralia                | 855<br>210            | 17.6                 | 454<br>109           | 401<br>101            | 754<br>431                    | 15.5<br>40.7         |
| Lincoln                           | 144                   | 15.2                 | 78                   | 66                    | 86                            | 9.1                  |
| Mason                             | 331                   | 13.6                 | 186                  | 145                   | 189                           | 7.8                  |
| Okanogan                          | 455                   | 16.9                 | 238                  | 217                   | 478                           | 17.8                 |
| Pacific                           | 234                   | 14.8                 | 122                  | 112                   | 104                           | 6.6                  |
| Pend Oreille                      | 117                   | 17.0                 | 60                   | 57                    | 41                            | 5.9                  |
| Pierce<br>Puyallup<br>Tacoma      | 7,359<br>213<br>2,424 | 17.5<br>13.7<br>15.5 | 3,762<br>97<br>1,238 | 3,596<br>116<br>1,186 | 1 7,414<br>713<br>2,991       | 17.6<br>46.0<br>19.1 |
| San Juan                          | 41                    | 7.2                  | 19                   | 22                    | 11                            | 1.9                  |
| Skagit<br>Hount Vernon            | 860<br>198            | 15.9<br>19.2         | 438<br>106           | 422<br>92             | 1,041<br>509                  | 19.2                 |
| Skamania                          | 112                   | 19.2                 | 62                   | 92<br>50              | 6                             | 49.4<br>1.0          |
| Snohomish                         | 4,064                 | 15.0                 | 2,105                | 1,959                 | 3,111                         | 11.5                 |
| Edmonds<br>Everett                | 239<br>870            | 9.5<br>16.6          | 127<br>460           | 112<br>410            | 1,060<br>1,628                | 42.3<br>31.0         |
| Lynnwood<br>Mountlake Terrace     | 327<br>190            | 16.2<br>11.6         | 170<br>84            | 157<br>106            | 113<br>1                      | 5.6<br>0.1           |
| Spokane<br>Spokane (city)         | 4,748<br>2,549        | 15.8<br>14.6         | 2,476                | 2,272<br>1,213        | 5,336<br>4,350                | 17.8                 |
| Stevens                           | 391                   | 17.1                 | 185                  | 206                   | 291                           | 12.7                 |
| Thurston<br>Lacey                 | 1,532<br>203          | 16.2<br>17.1         | 777<br>103           | 755<br>100            | 1,578<br>1                    | 16.7<br>0.1          |
| Olympia<br>Wahkiakum              | 510<br>42             | 20.0<br>11.4         | 262<br>19            | 248<br>23             | 1,574                         | 61.8<br>0.3          |
| Walla Walla<br>Walla Valla (city) | 560                   | 13.0                 | 305                  | 255                   | 763                           | 17.7                 |
| Whatcom                           | 310<br>1,315          | 13.0<br>14.6         | 168<br>660           | 142<br>655            | 760<br>1,195                  | 31.9<br>13.3         |
| Bellingham<br>Whitman             | 524<br>470            | 12.4<br>11.6         | 261<br>244           | 263<br>226            | 1,191<br>505                  | 28.3                 |
| Pullman                           | 217                   | 9.2                  | 123                  | 94                    | 383                           | 16.3                 |
| Yakima<br>Yakima (city)           | 2,827<br>844          | 18.4<br>17.2         | 1,455<br>434         | 1,372<br>410          | 2,892<br>1,875                | 18.9<br>38.2         |

東にあし

\* Rates per 1,000 population

|            |    |      |    |       | IA | BLE /      |            |       |      |
|------------|----|------|----|-------|----|------------|------------|-------|------|
| LIVEBIRTHS | BY | RACE | 8Y | PLACE | 0F | RESIDENCE, | WASHINGTON | STATE | 1976 |

| Contry and City         Total         Metry         Nature         Metry         Nature         Primping         Primping         Pother         Primping           SIAUE 107A         53,000         440,000         1,312         1,242         222         184         665         865         10           Assein         727         725         1         4         1         7         1         1         7         1         1         7         1         1         7         1         1         7         1         1         7         1         1         7         1         1         7         1         1         7         1         1         7         1         1         7         1   |   |              | LITEDIKING   | 0 01 KAUC C | I FLACE OF F |              |              | SINIC 1970 |          |         |
|---|---|--------------|--------------|-------------|--------------|--------------|--------------|------------|----------|---------|
| Auss       274       284       1       2       1       -       7         Actin       2.22       2.53       1       4       3       2       5       4       1       7         Actin       4.23       4.23       7       4       3       2       5       4       1       7         Induct       507       670       707       670       7       1       1       3       <   | County and City                           | Total        | White        | Negro       | Indian       | Japan<br>ese | Chin-<br>ese | Filipino   | Other    | Unknown |
| Astalin       222       225       1       4       2       5       4       1         Bent Control       1,33       1,287       10       9       3       5       4       1       1         Italian       777       787       971       1       10       1       1       7       1       3       1         Class       778       971       72       71       10       1       1       3       1         Class       1       70       7       7       1       3       1       3       1       3       1         Class       7       7       7       7       7       7       1       3       10       7       3       10       7       1         Class       7       7       7       1       1       2       2       3       1   | STATE TOTAL                               | 53,004       | 48,046       | 1,912       | 1,242        | 282          | 184          | 455        | 865      | 18      |
| lender         1,230         1,240         10         0         0         1         1         1           Include         0.00         0.00         1         0         1   | Adams                                     | 294          | 288          | 1           | 2            |              | 1            |            | . 2      |         |
| $\begin{array}{c c c c c c c c c c c c c c c c c c c $  | Asolin                                    | 232          | 225          | 1           | 4            |              |              |            | 2        |         |
| #ichland:       Mid       403       7       4       2       5       1       n         intraction:       271       211       3       1       1       3       1       1       3       1       1       1       3       1       1       1       3       1       1       1       3       1       1       1       3       1       1       1       3       1       1       1       3       1       1       1       3       1       1       1       3       1       <   |   | 1,331        | 1,287        |             |              |              |              |            |          |         |
| What Norm         ??         ?1         1         1         1         3           Challer<br>Norwever         2480         2394         ?2         21         1         3         1           Contreget<br>Norwever         748         2394         ?2         1         2         2         1         3           Contreget<br>Norwever         72          1         2         2         1         2           Contreget<br>Norwever         1225         1         1         2         2         1         1           Contreget<br>Norwever         1255         1         14         2         2         1         1           Contreget<br>Norwever         1255         1         1         2         1         1         1           Contreget<br>Norwever         137         3         7         1   |   |              | 453          |             |              | 2            |              |            |          |         |
| Port Angeles         218         209         10         1         1           Vancover         2,480         2,294         22         2         3         10         12           Confitz         1,255         1,195         5         14         2         2         5         12           Confitz         1,255         1,195         5         14         2         2         5         12           Damylas         722         288         2         -         2         1         1           Confitz         1,255         1,195         5         14         2         2         1         1           Confitz         1,255         1,195         5         1         2         1         1           Ferry         66         0606         45         5         1         1         1         1           Carfield         37         3         7         1   |   |              |              |             |              |              |              |            |          |         |
| vacewore         982         639         17         9         1         4         12           Consista         72  | (lallam<br>Port Angeles                   |              |              | 1           |              |              |              | 1          | 3        |         |
|   |   | 2,480<br>882 | 2,394<br>839 | 22<br>17    | 21<br>9      |              | 3            |            | 25<br>12 |         |
| kelso         264         215         1         4         1         2         3         2           Douglas         722         288         2         2           Forry         66         40         26         1<   | Columbia                                  | 73           | 72           |             |              |              |              |            | I        |         |
| Longview         502         474         4         9         1         2         2         0           Dewjas         726         288         2         2         2         2         2           Franci lin         660         608         45         5         1         1         1           Garfield         37         37         7         1         1         6           Maces risk         198         198         12         7         2         1         6           Maces risk         199         184         9         1         2         3         2         1           Construction         762         566         3         1         2         2         1         1           151 and more         666         584         13         7         1         2         1<   |   |              | 1,184        |             |              |              | 2            |            |          |         |
| Ferry       66       60       26         Franklin       660       668       45       5       1         Gartheld       37       37         Grank       898       882       9       11       7       2       1       6         Grank       978       882       9       12       7       2       1       6         Grank       978       882       9       13       3       2       3       7       4         Mourian       157       149       1       7       1       2       22       17         Island       646       584       13       7       1       2       22       17         Jerren       324       305       6       6       2       3       16       1         King       332       305       6       1       2       1       3       4       1         King       333       326       16       1       2       3       1       2       2       1         King       333       334       1       33       1       1       2       2       1       3   |   |              |              |             |              |              | 2            |            | 10       |         |
| rrantin<br>Pactor       660<br>355       600<br>308       45<br>45       5<br>1       1<br>1       7<br>7       2<br>1       1<br>1       1<br>6         Grant<br>Moses Lake       1978       042       9<br>184       1<br>1       7<br>1       2<br>1       1<br>1       6<br>1         Grant<br>More<br>Mercen       2078       8060       3<br>229       4<br>3       2<br>1       3<br>2       7<br>1       4<br>2         Grant<br>Mercen       2078       8060       3<br>229       4<br>3       7<br>2       1<br>2       2<br>2       7<br>4       4<br>3         Grant<br>Mercen       602       201       1<br>1       7<br>1       1<br>2       2<br>2       7<br>4       4<br>3         Ling       1<br>1       1<br>1       1<br>1       2<br>1       2<br>2       2<br>1       1<br>1       1<br>1 <th< td=""><td>Douglas</td><td>292</td><td>288</td><td></td><td>2</td><td></td><td></td><td></td><td>2</td><td></td></th<>   | Douglas                                   | 292          | 288          |             | 2            |              |              |            | 2        |         |
| Pacco         355         308         43         3         1           Cartield         37         37         7         1         6           Trend         878         886         3         41         2         1         1         1         6           Trend         686         584         13         2         3         7         4           Togotian         647         584         13         2         14         10           13         0.4         1.803         944         199         143         110         152         329         13           Aubern         526         305         257         6         1         2         1         1         4         1           Aubern         557         5         6         1         5         14         4         1         4         1           Seattle         5,479         4,99         127         1         1         1         2         1         1         1         2         1         1         1         1         1         1         1         1         1         1         1         1 <td< td=""><td>Ferry</td><td>66</td><td>40</td><td></td><td>26</td><td></td><td></td><td></td><td></td><td></td></td<>  | Ferry                                     | 66           | 40           |             | 26           |              |              |            |          |         |
| Grant.       9.28       942       9       11       7       2       1       6         Massi Labor       250       280       3       43       2       3       7       4         Meridan       157       149       1       7       2       3       7       4         Meridan       646       302       2849       3       7       1       2       27       17         Linda       302       2849       9       199       143       110       192       329       13         Jerfferson       17       1       2       2       1       3       4       1         King       8       116       11,231       944       199       143       110       192       329       13         Bellowe       666       618       12       1 <th< td=""><td></td><td></td><td></td><td></td><td></td><td></td><td></td><td></td><td>1</td><td></td></th<>   |   |              |              |             |              |              |              |            | 1        |         |
| Modes Lake         190         184         1         2         1         1         1           Magel lam         1572         1373         3         2         1         1           151 and<br>Oak harbor         3646         384         13         7         1         2         74           151 and<br>Oak harbor         3646         384         13         7         1         2         74         10           Jarden         379         348         13         7         1         2         74         10           Jufferson         171         162         8         1         1         1         1         1         1         1         1         1         1         1         1         1         1         1         1         1         2         1 <td>Garfield</td> <td>37</td> <td>37</td> <td></td> <td></td> <td></td> <td></td> <td></td> <td></td> <td></td>   | Garfield                                  | 37           | 37           |             |              |              |              |            |          |         |
| Grays         Barder         208         286         3         43         2         3         7         4           Merden         157         149         1         7         1         2         2         1           Just Aurober         302         281         9         5         1         2         14         10           Jurf reson         10         11,831         944         199         143         110         192         329         13           King         13,761         11,831         944         199         143         1 <t< td=""><td></td><td></td><td></td><td></td><td></td><td></td><td>2</td><td></td><td>6</td><td></td></t<>  |   |              |              |             |              |              | 2            |            | 6        |         |
| $\begin{array}{c c c c c c c c c c c c c c c c c c c $  |   | 928          | 866          |             |              |              |              |            |          |         |
| "Gat Harbor         302         261         9         5         1         2         14         10           Jack Harbor         171         162         8         1         10         192         329         13           King         1376         148         110         192         1         192         329         13           Ballewe         668         0         2         3         1         14         14         1           Redond         305         6         1         2         3         1         5         1         1         4         1         1         5         14         1         1         4         1  |   |              |              |             | 7            |              | 3            |            | ١        |         |
| Jefferson       171       162       6       1         King       13,761       11,831       944       999       143       101       192       329       13         Aubern       368       10       5       14       5       1       14       1         Bellevue       668       618       10       5       14       5       1       14       1         Kent,       325       227       1       1       4       1       3       4       1         Redeond       246       439       15       5       6       1       5       6       1       42       205       4         Kitsap       366       293       2       4       1       1       4       205       36         Kitsap       306       293       2       4       1       1       1       4       205       36       36         Kitsap       306       293       2       4       1       1       1       4         Levis       306       240       1       2       31       31       1       1       1         Levis       800   |   |              |              | 13<br>9     | 7            |              | 2<br>2       |            |          |         |
| Åuborn       379       349       3       17       2       1       1       6         Bellevue       66       618       10       5       14       5       1       14       1         Kenton       324       305       6       2       3       1       5       1   |   | 171          | 162          |             | 8            |              |              | 1          |          |         |
| Auburn         379         349         3         17         2         1         1         6           Rellevie         56         516         10         5         14         5         1   |   | 13,761       | 11,831       | 944         |              |              | 110          | 192        |          | 13      |
| Kent         324         305         6         3         4         8         1           Mercar Island         126         226         2         1         1         3         4         1           Seattle         5,479         4,049         827         95         73         80         142         205         4           Stattle         5,479         4,049         827         95         73         80         142         205         4           Kitsap         1,773         1,564         51         42         10         1         4         2         1         1         1         4         2         1         1         1         4         2         1         1         1         4         2         1         1         1         4         2         1         1         1         2         1         1         1         1         2         3         1  | Auburn                                    | 379          | 349          |             |              |              |              |            | 14       |         |
| Mercer Island         135         127         1         1         4         1         1           Redmon         446         439         15         5         6         1         3         4         4           Kitsap         1,773         1,664         51         42         1         1         1         4         4           Kitsap         306         293         2         4         1         1         1         4           Kitsap         306         293         2         4         1         1         1         4           Kitsap         306         293         2         4         1         1         1         4           Kitsap         306         293         2         4         1         1         1         4           Kitsap         306         203         2         2         1         1         1         2           Kitsap         306         10         6         3         2         2         3           Kitsat         240         1         1         1         1         1         1         1         1           Vea  | Kent                                      |              | 305<br>287   | 6           |              | 2            | 3            | •          | 8<br>5   | 1       |
| Renton<br>Seattle         466<br>5.439         15<br>4.09         5<br>827         6<br>99         1<br>7         8<br>99         1<br>1<br>1         1<br>1         1<br>1        1<br>1 <th1<br>1         <t< td=""><td>Mercer Island</td><td>135</td><td>127</td><td></td><td>1</td><td>4</td><td>1</td><td></td><td>4</td><td></td></t<></th1<br>  | Mercer Island                             | 135          | 127          |             | 1            | 4            | 1            |            | 4        |         |
| Kitsap<br>Bremerton       1,773<br>630       1,564<br>522       51       42<br>152       10<br>2       5       655<br>36<br>16       36<br>16         Kittitas<br>Ellensburg       137       129<br>129       2       2       1       1       1       4         Kittitas<br>Centralia       240       219       1       17       1       2       3         Lincoln       144       137       7       1       2       3       1       1       1       1       2         Mason       331       314       1       13       1   | Renton                                    | 486          | 439          | 15          |              | 6            |              | 5          |          |         |
| Bremerton         630         527         31         15         2         1         38         16           Kittias<br>Ellensburg         306         293         2         4         1         1         1         4           Kittias         240         219         1         17         1         2         3           Kittias         240         219         1         17         1         2         3           Lewis<br>Centralia         210         204         1         21         1         1         2         3           Wason         331         314         1         13         1         1         1         1           Okanogan         455         360         1         69         1         4         4           Pacific         234         225         5         .2         2         7         1   |   |              |              |             |              |              |              |            |          |         |
| Ellensburg       137       129       2       2       1       1       2         Klickitat       240       219       1       17       1       2         Lewis       855       838       1       6       3       2       2       3         Lincoln       144       137       7       7         Mason       331       314       1       13       1       1       1         Okanogan       455       380       1       69       1       4       4         Pacific       234       225       5       2       2       2         Pend Greille       117       108       7       1       1         Pirce       7,359       6,220       602       139       51       21       85       30       1         San Juan       41       41       41         | Bremerton                                 | 630          | 527          |             |              |              |              |            |          |         |
| Lewis<br>Centralia         855<br>210         838<br>200         1<br>200         6<br>204         1<br>1         2<br>2         3<br>1         1<br>1         2<br>1         3<br>1           Lincoln         144         137         7  | Ellensburg                                | 137          | 129          | 2           |              |              |              |            |          |         |
| Centralia         210         204         1         2         1         1         1           Lincoln         144         137         7         7         7           Mason         331         314         1         13         1         1         1           Ukanogan         455         380         1         69         1         4           Pacific         234         225         5         2         2           Pend Oreille         117         108         7         1         1           Pierce         7,359         6,220         602         139         51         21         85         240         1           San Juan         41         41         1         1         1         6         1 <td></td> <td></td> <td></td> <td></td> <td></td> <td>•</td> <td>2</td> <td></td> <td></td> <td></td>  |   |              |              |             |              | •            | 2            |            |          |         |
| Mason       331       314       1       13       1       1       1         Ukanogan       455       380       1       69       1       4         Pacific       234       225       5       2       2         Pend Oreille       117       108       7       1       1         Pierce       7,359       6,220       602       139       51       21       85       240       1         Pierce       7,359       6,220       602       139       51       21       85       240       1         San Juan       41       41       41       1       1       1       6       1         Skagit       Mc00       834       17       1       1       1       6       1         Skagit       Mc01       192       2       1       1       1       6       1         Skagit       Mc01       192       2       1  |   |              |              |             |              |              |              | 2          |          |         |
| Okanogan       455       380       1       69       1       4         Pacific       234       225       5       .2       2         Pend Oreille       117       108       7       1       1         Pierce       7,359       6,220       602       139       51       21       85       240       1         Pierce       7,359       6,220       602       139       51       21       85       240       1         Pierce       7,359       6,220       327       70       15       4       3       51       1         San Juan       41       41       1       1       1       6       1  | Lincoln                                   | 144          | 137          |             | 7            |              |              |            |          |         |
| Pacific         234         225         5         2         2           Pend Oreille         117         108         7         1         1           Pierce<br>Puyallup         7,359<br>(2,424)         6,220<br>(2,424)         602<br>(2,424)         139<br>(2,424)         51<br>(2,133)         21<br>(2,424)         85<br>(2,403)         240<br>(1,12,133)         1           San Juan         41         41            | Mason                                     | 331          | 314          | ı           | 13           | 1            | <u> </u>     |            | 1        |         |
| Pend 0reille         117         108         7         1         1           Pierce         7,359         6,220         602         139         51         21         85         240         1           Puyalup         213         207         20         15         4         33         51         1           San Juan         41         1         1         1         1         6         1           Skagit         B00         834         17         1         1         1         6         1           Skagit         Mount Vernon         148         192         2         1  | Okanoyan                                  | 455          | 380          | 1           | 69           | 1            |              |            | 4        |         |
| Pierce 7,359 6,220 602 139 51 21 85 240 1<br>Puyallup 213 207 327 70 15 4 33 51 1<br>San Juan 41 41   | Pacific                                   | 234          | 225          |             | 5            |              |              | .2         | 2        |         |
| Tacoma       2,424       1,923       327       70       15       4       33       51       1         San Juan       41       41       41       41       33       51       1         Skagit<br>Mount Vernon       800       834       17       1       1       1       6       1         Skagit<br>Mount Vernon       400       834       17       2       1       1       6       1         Skamania       112       105       1       4       2       1       1       6       1         Skamania       112       105       1       4       2       1       2       1       1       1   | Pend Oreille                              | 117          | 108          |             | 7            |              | ı            | 1          |          |         |
| Tacoma       2,424       1,923       327       70       15       4       33       51       1         San Juan       41       41       41       41       33       51       1         Skagit<br>Mount Vernon       800       834       17       1       1       1       6       1         Skagit<br>Mount Vernon       400       834       17       2       1       1       6       1         Skamania       112       105       1       4       2       1       1       6       1         Skamania       112       105       1       4       2       1       2       1       1       1   |   | 7,359        | 6,220        | 602         | 139          | 51           |              | 85         |          | 1       |
| Substruct       Bb0       B34       17       1       1       6       1         Mount Vernon       Bb0       B34       192       2       1       1       6       1         Skannia       112       105       1       4       2         Snohomish       4,064       3,873       39       75       13       5       18       41         Edmonds       239       228       2       32       2       1       2       1         Stonhomish       4,064       3,873       39       75       13       5       18       41         Cyrrett       870       804       20       26       6       1       1       1       1         Yownwood       327       304       7       6       1       1       1       3       2         Spokane       (city)       2,549       2,337       72       92       14       6       7       21         Stevens       391       349       40  | Tacoma                                    | 2,424        | 1,923        | 327         | 70           | 15           |              | 33         |          | 1       |
| Skågit<br>Mourt Vernon       118       192       2       1       1       1       1       1         Skanania       112       105       1       4       2       2       1   |   |              |              |             | 17           |              | 1            | 1          | 6        |         |
| Skamming     4,054     3,873     39     75     13     5     18     41       Snohomish     4,054     3,873     39     75     13     5     18     41       Edmonds     239     804     20     26     6     1     2     11       Lynmood     327     304     7     6     1     1     1     7       Mountlake Terrace     190     178     7     5     1     1     3     2       Spokane (city)     2,549     2,337     72     92     14     6     7     21       Stevens     391     349     40   | Mount Vernon                              | 148          | 192          | 1           | 2            |              | I            | 1          |          | 1       |
| Shortmish       235       228       2       3       2       1       2       1         Edmonds       237       208       20       3       2       1       2       1         Edmonds       237       208       20       26       1       2       1       1       1       2       1       1       1       2       1       1       4       2       1       1       1       2       1       1       1       1       2       1       1       1       1       3       1       3       1       1       3       1       1       1       1       3       1       3       1 </td <td></td> <td></td> <td></td> <td></td> <td></td> <td>13</td> <td></td> <td>18</td> <td>41</td> <td></td>   |   |              |              |             |              | 13           |              | 18         | 41       |         |
| Lyrnwood       327       304       7       6       1       1       1       7         Lynwood       327       304       7       6       1       1       1       7         Mountlake Terrace       190       178       7       6       1       1       1       3       2         Spokane $4,42$ $4,430$ 94       141       23       /       11 $42$ Spokane (city) $2,549$ $2,337$ 72       92       14       6       /       21         Stevens       391       349       40       2       1       6       2       21         Thurston $1,532$ $1,457$ 17       25       5       4       24         Wahkiakum       42       42       1       1       1       1       1       31         Wahkiakum       42       42       42       1       1       1       1       1       31       3       8       5         Walla       Malla       Stot       330       296       9       2       2       2       2       2       2       2       2  | Edmonds                                   | 239          | 228          | 2           | 3            | 2            |              | 2          |          |         |
| Spokane (city)       2,847       4,430       94       141       23       /       11       42         Spokane (city)       2,549       2,337       72       92       14       6       11       42         Stevens       391       349       40      2       21       6       11       42         Stevens       391       349       40      2       21       21       21       21         Stevens       391       349       40      2       24 <th2< td=""><td>t vnrwood</td><td>327</td><td>304</td><td></td><td>6</td><td>1</td><td>1</td><td>1</td><td></td><td></td></th2<>   | t vnrwood                                 | 327          | 304          |             | 6            | 1            | 1            | 1          |          |         |
| Spokane (city)       2,549       2,337       72       92       14       6       7       21         Stevens       391       349       40      2       2       2       2       2       1       6       1       2       2       2       1       6       1 <t< td=""><td></td><td></td><td></td><td>94</td><td></td><td>23</td><td></td><td></td><td></td><td></td></t<>  |   |              |              | 94          |              | 23           |              |            |          |         |
| December of the second | Spokane (city)                            | 2,549        | 2,337        | 72          |              | 14           | 6            | Ϊ.         |          |         |
| Thurston       1,32       1,37       1       2       1       1       6         Lacey       203       192       1       2       1       1       1       13         Walkiakum       42       42       42       42       42       42       42         Walla Walla       Gitty       560       537       10       2       3       3       10       2       3       3       3  |   |              |              | 17          |              | 5            |              |            |          |         |
| Walla Walla<br>Malla Walla (city)         560<br>310         537<br>296         10<br>9         2         2         2         2         5           Whatcom<br>Bellingham         1,315         1,239         2         59         3         1         3         8           Whitman         524         498         2         15         1         1         2         5           Whitman         470         440         7         7         3         2         3         7           Yakima         2,827         2,613         29         159         4         14         8  | Lacey                                     | 203          | 192          | 1           | 2            | 1            |              | 1          |          |         |
| Walla Walla (city)       310       296       9       2       1       2       2         Walcom       1,315       1,239       2       69       3       1       3       8         Bellingham       524       498       2       15       1       1       2       5         Whitman       470       440       7       7       3       3       10         Pullman       217       195       7       3       2       3       7         Yakima       2,827       2,613       29       159       4       14       8  |   | 42           | 42           |             |              |              |              |            | _        |         |
| What com         1,13         1,239         2         0         1         1         2         5           Bellingham         524         498         2         15         1         1         2         5           Whitman         470         440         7         7         3         3         10           Pullman         217         195         7         3         2         3         7           Yakima         2,827         2,613         29         159         4         14         8   | Walla Walla<br>Walla Walla <u>(</u> city) |              |              |             | 2            | 2<br>1       | 2 2          |            | 2        |         |
| Minitanan 470 195 7 3 2 3 7<br>Pullinan 217 195 7 3 2 3 7<br>Yakima 2,827 2,613 29 159 4 14 8   |   | 1,315<br>524 |              | 22          |              |              | 1            | 32         | 5        |         |
| Takima 2,027 2,013 23 103   |   |              |              |             |              | 32           |              | ,          | 7        | ·       |
|   | Yakima<br>Yakima (city)                   | 2,827<br>844 | 2,613<br>799 | 29<br>21    |              |              |              | 14         |          | -       |

20

TABLE 8

| L                                   | IVEBIRTHS BY          | MOTHER        | 'S AGE GROU        | P BY PLACE         | OF RESIDE          | NCE, WASHI       | NGTON STAT      | E 1976      |                |                |
|-------------------------------------|-----------------------|---------------|--------------------|--------------------|--------------------|------------------|-----------------|-------------|----------------|----------------|
| County and City                     | All Ages              | Under<br>15   | 15-19              | 20-24              | 25-29              | 30-34            | 35-39           | 40-44       | 45 and<br>Over | Age<br>Unknown |
| STATE TOTAL                         | 53,004                | 102           | 7,580              | 19,332             | 17,473             | 6,622            | 1,586           | 284         | 17             | 8              |
| Adams                               | 294                   |               | 51                 | 108                | 81                 | 41               | 12              | ۱           |                |                |
| Asotin                              | 232                   |               | 36                 | 97                 | 69                 | 23               | - 7             |             |                |                |
| Benton<br>Kennewick<br>Richland     | 1,331<br>424<br>478   | 1<br>1        | 170<br>71<br>49    | 537<br>183<br>176  | 406<br>120<br>164  | 165<br>39<br>66  | . 45<br>8<br>19 | 6<br>1<br>4 |                | 1              |
| Chelan<br>Wenatchee                 | 508<br>227            | 1<br>1        | 76<br>37           | 208<br>92          | 143<br>62          | 61<br>28         | 13<br>5         | 6<br>2      |                | -              |
| Clallam<br>Port Angeles             | 646<br>218            | 1             | 104<br>34          | 264<br>90          | 194<br>71          | 64<br>20         | 17<br>2         | 1           | 1              |                |
| Clark<br>Vancouver                  | 2,480<br>882          | 2<br>1        | 321<br>159         | 902<br>356         | 858<br>274         | 322<br>72        | 66<br>17        | 8<br>3      | 1              |                |
| Columbia                            | 73                    |               | 19                 | 24                 | 19                 | 6                | 5               |             |                |                |
| Cowlitz<br>Kelso                    | 1,225                 | 2             | 208<br>51          | 475<br>91          | 392<br>74.         | 116              | 29<br>2         | 3           |                |                |
| Longview                            | 502<br>292            | 1<br>1        | 78<br>39           | 185<br>107         | 161<br>102         | 59<br>34         | 17              | 1<br>3      |                |                |
| Douglas<br>Ferry                    | 66                    |               | 11                 | 23                 | 23                 | 2                | 5               | 2           |                |                |
| Franklin                            | 660                   | 5             | 113                | 276                | 177                | 60               | 24              | 5           |                |                |
| Pasco                               | 355                   | 3             | 72                 | 158                | 86                 | 19               | 13              | 4           |                |                |
| Garfield                            | 37                    |               | 5                  | 14                 | 11                 | 4                | 2               | 1           | ۳.             | e - 1          |
| Grant<br>Moses Lake                 | 878                   | 4             | 149<br>39          | 319<br>66          | 261<br>60          | 103<br>20        | 31<br>2         | 11<br>2     |                |                |
| Grays Harbor<br>Aberdeen<br>Hoquiam | 928<br>262<br>157     |               | 186<br>50<br>39    | 374<br>102<br>57   | 256<br>80<br>44    | 83<br>25<br>12   | 24<br>4<br>4    | 2<br>1      | 1              | 2<br>1         |
| Islang<br>Oak Harbor                | 646<br>302            |               | 91<br>49           | 276<br>115         | 195<br>100         | 71<br>33         | 12<br>4         | 1           |                |                |
| Jefferson                           | 171                   |               | 21                 | 75                 | 57                 | 13               | 4               | 1           |                |                |
| King                                | 13,761                | 31            | 1,460              | 4,138              | 5,133              | 2,356            | 548             | 88          | 2              | 5              |
| Auburn<br>Bellevue                  | 379<br>668            |               | 64<br>26           | 147<br>115         | 119<br>272         | 40<br>200        | 9<br>19         | 6           |                |                |
| Kent<br>Kirkland                    | 324<br>305            | 2             | 56<br>24           | 122                | 90<br>136          | 45<br>47         | 10<br>11        | 1           |                |                |
| Mercer Island<br>Redmond            | 135<br>246            | 1             | 5<br>13            | 12<br>52           | 51<br>108          | 53<br>62         | 13              | 1           |                |                |
| Renton<br>Seattle                   | 486<br>5,479          | 1<br>15       | 61<br>705          | 176<br>1,663       | 163<br>1,993       | 65<br>847        | 17<br>225       | 28          |                | 3              |
| Kitsap<br>Bremerton                 | 1,773 630             |               | 275<br>139         | 689<br>290         | 561<br>138         | 197<br>47        | 43<br>15        | 8<br>1      |                |                |
| Kittitas<br>Ellensburg              | 306<br>137            |               | 39<br>19           | 106<br>50          | 116<br>50          | 30<br>13         | 15<br>5         |             |                |                |
| Klickitat                           | 240                   | 1             | 33                 | 99                 | 77                 | 24               | 3               | 3           |                |                |
| Lewis<br>Centralia                  | 855<br>210            | 3             | 132<br>37          | 343<br>84          | 251<br>66          | 91<br>16         | 29<br>7         | 6           |                |                |
| Lincoln                             | 344                   |               | 16                 | 59                 | 43                 | 19               | 6               | 1           |                |                |
| Mason                               | 331                   |               | 52                 | 129                | 106                | 27               | 13              | 4           |                |                |
| Okanogan                            | 455                   | 2             | 96                 | 167                | 136                | 42               | 8               | 2           | 2              |                |
| Pacific                             | 234                   | 2             | 45                 | 93                 | 71                 | 13               | 6               | 4           |                |                |
| Pend Oreille                        | 117                   |               | 27                 | 50                 | 31                 | 6                | 3               |             |                |                |
| Pierce<br>Puyallup<br>Tacoma        | 7,359<br>213<br>2,424 | 14<br>1<br>12 | 1,389<br>33<br>474 | 2,995<br>85<br>971 | 2,096<br>64<br>688 | 676<br>25<br>209 | 158<br>5<br>55  | 31<br>15    |                |                |
| San Juan                            | 41                    |               | 2                  | n                  | 21                 | 5                | 2               |             |                |                |
| Skagit<br>Mount Vernon              | 860<br>198            | 3             | 144<br>28          | 327<br>69          | 274<br>76          | 90<br>20         | 21<br>5         | 3           |                |                |
| Skamania                            | 112                   |               | 20                 | 39                 | 35                 | 11               | 5               | 1           |                |                |
| Snohomish                           | 4,064                 | 9             | 485                | 1,467              | 1,395              | 561              | 122             | 22          | 3              |                |
| Edmonds<br>Everett                  | 239<br>870            | 2             | 14<br>165          | 75<br>367          | 92<br>233          | 43<br>78         | 12<br>17        | 3           | 1              |                |
| Lynnwood<br>Mountlake Terrace       | 327<br>190            | 1             | 54<br>23           | 114<br>77          | 109<br>66          | 41<br>20         | 7               | 2<br>2      |                | -              |
| Spokane                             | 4,748                 | 7             | 702                | 1,849              | 1,556              | 505              | 106             | 21          | 2              |                |
| Spokane (city)                      | 2,549                 | 5             | 429                | 1,032              | 797                | 223              | 52              | 10          | 1              | • •            |
| Stevens                             | 391                   | 1             | 71                 | 145<br>571         | 119<br>489         | 38<br>182        | 11<br>32        | 4           | 2              |                |
| Thurston<br>Lacey<br>Olympia        | 1,532<br>203<br>510   | 3<br>1        | 251<br>25<br>81    | 67<br>185          | 84<br>175          | 25               | 2               | 1           |                |                |
| Wahkiakum                           | 42                    |               | 9                  | 16                 | 8                  | 5                | 2               | 2           |                |                |
| Walla Walla<br>Walla Walla (city)   | 560<br>310            |               | 74<br>38           | 226<br>114         | 185<br>114         | 55<br>32         | 19<br>11        | 1           |                |                |
| Whatcom<br>Bellingham               | 1,315<br>524          | 1             | 131<br>50          | 495<br>208         | 492<br>191         | 159<br>64        | 31<br>11        | 6           |                |                |
| Whitman<br>Pullman                  | 470<br>217            |               | 23<br>8            | 174<br>89          | 196<br>79          | 60<br>32         | 15<br>9         | 2           |                |                |
| Yakima<br>Yakima (city)             | 2,827<br>844          | 10<br>2       | 503<br>166         | 1,065<br>310       | 838<br>263         | 302<br>76        | 86<br>23        | 20<br>4     | 3              |                |
|                                     |                       |               |                    |                    |                    |                  |                 |             |                |                |

#### LIVEBIRTHS BY MONTH BY PLACE OF RESIDENCE, WASHINGTON STATE 1976

|                            |                | LIVE      | BIRTHS    | BY MONTH    | BY PLACE  | OF RESID             | ENCE, WA   | SHINGTON  | STATE 1   | 976              |           |             |           |
|----------------------------|----------------|-----------|-----------|-------------|-----------|----------------------|------------|-----------|-----------|------------------|-----------|-------------|-----------|
| County and City            | lotal          | Jan       | feb       | Mar         | April     | May                  | Jun        | Jul       | Aug       | Sep              | 0ct       | Nov         | Dec       |
| STATE TOTAL                | 53,004         | 4,161     | 3,930     | 4,580       | 4,251     | 4,469                | 4,479      | 4,591     | 4,695     | 4,633            | 4,522     | 4,200       | 4,493     |
| Adams                      | 294            | 16        | 20        | 25          | 14        | 22                   | 30         | 23        | 24        | 35               | 31        | 28          | 26        |
| Asotin                     | 232            | 12        | 17        | 19          | 22        | 20                   | 14         | 34        | 23        | 18               | 19        | 13          | 21        |
| Benton                     | 1,331          | 100       | 93        | 109         | 91        | 115                  | 103        | 123       | 119       | 126              | 125       | 106         | 121       |
| Kennewick<br>Richland      | 424<br>478     | 36<br>36  | 28<br>32  | 36<br>34    | 35<br>33  | 34<br>49             | 31<br>31   | 43<br>42  | 43<br>41  | 37<br>48         | 37<br>43  | 35<br>36    | 29<br>53  |
| Chelan                     | 508            | 34        | 44        | 49          | 39        | 29                   | 45         | 47        | 41        | 50               | 38        | 44          | 48        |
| Wenatchee                  | 227            | 15        | 24        | 19          | 18        | 9                    | 22         | 26        | 19        | 26               | 13        | 16          | 20        |
| Clallan<br>Port Angeles    | 646<br>218     | 55<br>24  | 38<br>14  | 54<br>17    | 52<br>21  | 43<br>13             | 59<br>17   | 54<br>18  | 68<br>22  | 57<br>18         | 64<br>20  | 50<br>18    | 52<br>16  |
| Clark<br>Vancouver         | 2,480<br>882   | 195<br>73 | 196<br>71 | 224<br>94   | 169<br>51 | 222<br>74            | 207<br>80  | 218<br>76 | 188       | 237              | 191       | 213         | 220       |
| Columbia                   | 73             | 12        | 6         | 5           | 5         | 10                   | 6          | 2         | 56<br>10  | 88<br>6          | 64<br>3   | 73<br>1     | 82<br>7   |
| Cowlitz                    | 1,225          | 109       | 87        | 128         | 98        | 109                  | 94         | 112       | 103       | 90               | 92        | 111         | ,<br>92   |
| Kelso<br>Longview          | 226<br>502     | 22<br>48  | 19<br>24  | 28<br>55    | 14<br>36  | 11 44                | 18<br>44   | 19<br>52  | 25<br>43  | 20<br>36         | 15<br>33  | 20<br>47    | 15<br>40  |
| Douglas                    | 292            | 17        | 13        | 26          | 21        | 28                   | 27         | 31        | 31        | 24               | 25        | 25          | 24        |
| Ferry                      | 66             | 11        | 4         | 4           | 5         | ,                    | . 5        | 8         | 7         | 4                | 5         | 2           | 4         |
| Franklin                   | 660            | 53        | 30        | 51          | 47        | 65                   | 64         | 63        | 59        | 57               | 49        | 62          | 60        |
| Pásco                      | 355            | 31        | 18        | 32          | 21        | 31                   | 43         | 28        | 28        | 27               | 28        | 32          | 36        |
| Garfield                   | 37             | 3         | 4         | 2           | 3         | 3                    | 2          | •         | 2         | 1                | 3         | 9           | 5         |
| Grant<br>Moses Lake        | 878<br>190     | 81<br>21  | 52<br>9   | 69<br>13    | 64<br>11  | 73<br>16             | 81<br>16   | 82<br>22  | 80<br>17  | 85<br>21         | 75<br>19  | 60<br>15    | 76        |
| Grays Harbor               | 928            | 70        | 68        | 69          | "         | 83                   | 11         | 90        | 78        | 66               | 59        | 96          | 95        |
| Aberdeen<br>Hoquiam        | 262<br>157     | 23<br>11  | 12<br>18  | 20<br>8     | 21<br>17  | 27<br>17             | 14<br>16   | 27<br>18  | 23<br>12  | 21<br>5          | 18<br>8   | 25<br>13    | 31<br>14  |
| lsland<br>Oak Harbor       | 646<br>302     | 43<br>14  | 53<br>26  | 83<br>46    | 42<br>20  | 5 <del>6</del><br>23 | 50<br>21   | 49<br>26  | 57<br>26  | 51<br>25         | 54<br>22  | 51<br>28    | 57<br>25  |
| Jefferson                  | 171            | 7         | 16        | 9           | 18        | 8                    | 16         | 18        | 9         | 17               | 17        | 15          | 21        |
| King                       | 13,761         | 1,111     | 1,003     | 1,202       | 1,170     | 1,152                | 1,156      | 1,158     | 1,229     | 1,181            | 1,161     | 1,071       | 1,167     |
| Auburn<br>Bellevue         | 379<br>668     | 28<br>57  | 32<br>51  | 34<br>57    | 36<br>49  | 40<br>60             | 36<br>53   | 33<br>48  | 30<br>61  | 22<br>62         | 32<br>59  | 25<br>47    | 31<br>64  |
| Kent<br>Kirkland           | 324<br>305     | 29<br>30  | 36<br>27  | 33<br>27    | 31<br>35  | 24<br>20             | 19<br>23   | 29<br>22  | 22<br>24  | 21<br>30         | 23<br>24  | 26<br>20    | 31<br>23  |
| Mercer Island<br>Redmond   | 135<br>246     | 13<br>14  | 16<br>14  | 27          | 6<br>20   | 15<br>21             | 11<br>17   | 11<br>25  | 12<br>29  | 16<br>16         | 11<br>25  | 10<br>14    | 7<br>24   |
| Renton<br>Seattle          | 486<br>5,479   | 36<br>452 | 41<br>391 | 47<br>460   | 44<br>480 | 28<br>442            | 49<br>460  | 50<br>464 | 45<br>480 | 40<br>451        | 38<br>464 | 39<br>444   | 29<br>491 |
| Kitsap                     | 1,773          | 125       | 145       | 158         | 148       | 147                  | 119        | 150       | 145       | 161              | 154       | 152         | 169       |
| Bremerton                  | 630            | 42        | 49        | 49          | 63        | 44                   | 42         | 50        | 49        | 57               | 63        | 59          | 63        |
| Kittitas<br>Ellensburg     | 306<br>137     | 17        | 27<br>8   | 27<br>12    | 16<br>9   | 19<br>10             | 28<br>12   | 31<br>15  | 30<br>12  | 26<br>17         | 30<br>14  | 33<br>13    | 22<br>8   |
| Klickitat                  | 240            | 19        | 15        | 21          | 20        | 19                   | 23         | 20        | 23        | 20               | 20        | 16          | 24        |
| Lewis<br>Centralia         | 855<br>210     | 71<br>13  | 60<br>16  | 75<br>20    | 64<br>15  | 91<br>25             | 71<br>14   | 55<br>12  | 76<br>19  | 84<br>17         | 66<br>15  | 74<br>26    | 68<br>18  |
| Lincoln                    | 144            | 7         | 12        | 17          | 11        | 11                   | 6          |           | 19        | 16               | 13        | 14          | 10        |
| Mason                      | 331            | 29        | 17        | 23          | 23        | 30                   | 31         | 31        | 40        | 21               | 29        | 24          | 33        |
| Okanogan                   | 455            | 43        | 28        | 36          | 34        | 26                   | 48         | 55        | 51        | 41               | 33        | 33          | 27        |
| Pacific                    | 234            | 25        | 17        | 22          | 15        | 20                   | 25         | 14        | 25        | 23               | 14        | 15          | 19        |
| Pend Oreille               | 117            | 8         | 9         | 10          | 9         | 10                   | n          | 8         | 11        | 15               | 10        | 6           | 10        |
| Pierce                     | 7,359          | 566       | 545       | 628         | 638       | 617                  | 627        | 597       | 650       | 670 <sup>4</sup> | 659       | 562         | 600       |
| Puyallup<br>Tacoma         | 213<br>2,424   | 10<br>208 | 12<br>195 | 23<br>205   | 14<br>234 | 25<br>193            | 22<br>199  | 18<br>183 | 16<br>188 | 16<br>231        | 23<br>198 | 14<br>186   | 20<br>204 |
| San Juan                   | 41             | 4         | - 4       | 9           | ı         | 5                    | 7          |           | . 2       | 2                | 2         | 2           | 3         |
| Skagit<br>Mount Vernon     | 860<br>198     | 74<br>16  | 68<br>16  | 71          | 82<br>16  | 67<br>21             | 68<br>16   | 56<br>13  | 76<br>19  | 74<br>22         | 82<br>19  | 71<br>14    | 71<br>14  |
| Skamania                   | 112            | 8         | 9         | 9           | 8         | 15                   | 4          | 5         | 16        | 11               | 15        | 6           | 6         |
| Snohomish                  | 4,064          | 308       | 321       | 347         | 316       | 349                  | 365        | 370       | 349       | 342              | 331       | 310         | 356       |
| Edmonds<br>Everett         | 239<br>870     | 15<br>75  | 17<br>78  | 23<br>73    | 16<br>55  | 14<br>72             | 26<br>68   | 10<br>79  | 23<br>69  | 28<br>72         | 26<br>69  | 18<br>76    | 23<br>84  |
| Lynnwood<br>Nountlake Terr | 327<br>ace 190 | 20<br>12  | 22<br>12  | 33<br>21    | 25<br>21  | 14<br>19             | 29<br>15   | 27<br>11  | 30<br>14  | 35<br>12         | 30<br>21  | 28<br>13    | 34<br>19  |
| Spokane                    | 4,748          | 392       | 370       | 388         | 361       | 411                  | 375        | 405       | 414       | 404              | 433       | 406         | 389       |
| Spokane (city)             | 2,549<br>391   | 203       | 188       | 216         | 194<br>28 | 244                  | 197        | 211       | 224       | 216              | 242       | 204         | 210       |
| Stevens<br>Thurston        | 391            | 43<br>99  | 28<br>120 | · 33<br>141 | 111       | 22<br>136            | 39<br>132  | 35<br>137 | 39<br>155 | 35<br>124        | 31<br>130 | 27 ·<br>114 | 31<br>133 |
| Lacey<br>Olympia           | 203            | 14<br>30  | 11<br>48  | 21          | 9<br>40   | 18<br>39             | 16<br>40   | 21<br>48  | 16        | 18               | 21<br>44  | 12<br>48    | 26<br>38  |
| Wahkiakum                  | 42             | 2         | 40<br>6   | 4           | 4         | 35                   | 40<br>2    | 40        | •,<br>6   | 30               | . 4       | 40<br>3     | 30        |
| Walla Walla                | 560            | 42        | 38        | 45          | 51        | 45                   | 54         | 58        | 44        | 54               | 40        | 41          | 48        |
| Walla Walla (c             |                | 26        | 27        | 21          | 26        | 28                   | 31         | 36        | 19        | 31               | 21<br>121 | 15          | 29        |
| Whatcom<br>Bellingham      | 1,315<br>524   | 98<br>40  | 97<br>42  | 110<br>49   | 100<br>34 | 113<br>42            | 1 19<br>41 | 139<br>57 | 112<br>36 | 126<br>53        | 121<br>47 | 82<br>36    | 98<br>47  |
| Whitman<br>Pullman         | 470<br>217     | 35<br>15  | 30<br>12  | 56<br>31    | 47<br>25  | 44                   | 30<br>12   | 42<br>25  | 26<br>14  | 39<br>18         | 39<br>16  | 40<br>12    | 42<br>18  |
| Yakima                     | 2,827          | 217       | 220       | 222         | 227       | 224                  | 259        | 261       | 258       | 237              | 255       | 212         | 235       |
| Yakima (city)              | 844            | 66        | 58        | 66          | - 76      | 66                   | 71         | 82        | 84        | 59               | 79        | 64          | 73        |
|                            |                |           |           |             |           |                      |            |           |           |                  |           |             |           |

en er er styrt i berdetur

#### LIVEBIRTHS BY INSTITUTION BY PLACE OF OCCURRENCE, WASHINGTON STATE 1976

|                                   | LIVEBIRTHS BY IN | STITUTION BY PLACE OF OCC | URRENCE, WASHINGTON STAT | E 1976                  |
|-----------------------------------|------------------|---------------------------|--------------------------|-------------------------|
| County and City                   | Iotal            | General<br>Hospital       | Ноле                     | Other and<br>Not Stated |
| STATE TOTAL                       | 52,768           | 51,723                    | 507                      | 538                     |
| Adams                             | 291              | 283                       |                          | 8                       |
| Asotin                            | 313              | 313                       |                          |                         |
| Benton<br>Kennewick               | 1,402            | 1,398<br>467              | 4                        |                         |
| Richland                          | 828              | 827                       | 1                        |                         |
| Chelan<br>Wenatchee               | 811<br>717       | 807<br>717                | 3                        | . 1                     |
| Clallam<br>Port Angeles           | 648<br>557       | 637<br>556                | 11                       |                         |
| Clark<br>Vancouver                | 1,777            | 1,748<br>1,747            | 25<br>10                 | 4                       |
| Columbia                          | 26               | 25                        | 1                        |                         |
| Cowlitz                           | 1,458            | 1,454                     | 3                        | 1                       |
| Kelso<br>Longview                 | 0<br>1,456       | 1,454                     | 1                        | 1                       |
| Douglas                           | 1                |                           |                          | 1                       |
| Ferry                             | 20               | . 16                      | 2                        | 2                       |
| Franklin<br>Pasco                 | 541<br>541       | 539<br>539                | 2<br>2                   |                         |
| Garfield                          | 29               | 29                        |                          |                         |
| Grant                             | 753              | 748                       | 3                        | 2                       |
| Moses Lake<br>Grays Harbor        | 455              | 455                       | 4                        | 5                       |
| Aberdeen<br>Hoquiam               | 734              | 731                       | 1                        | 3                       |
| Island<br>Oak Harbor              | 590<br>0         | 579                       | 10                       | 1                       |
| Jefferson                         | 125              | - 113                     | 11                       | 1                       |
| King<br>Auburn                    | 15,169<br>545    | 14,840<br>542             | 217                      | 112                     |
| Bellevue<br>Kent                  | 1,302            | 1,292                     | 8<br>3                   | 2                       |
| Kirkland<br>Mercer Island         | 549<br>1         | 547                       | 1                        | ŀ                       |
| Redmond<br>Renton                 | 3<br>1,550       | 1,547                     | 2<br>3                   | 1                       |
| Seattle                           | 9,504            | 9,374                     | 112                      | 18                      |
| Kitsap<br>Bremerton               | 1,737            | 1,700<br>1,698            | 7                        | 30<br>1                 |
| Kittitas<br>Ellensburg            | 274<br>271       | 270<br>270                | 4<br>1                   |                         |
| Klickitat                         | 216              | 211                       | 2                        | 3                       |
| Lewis<br>Centralia                | 754<br>431       | 729<br>429                | 12<br>2                  | 13                      |
| Lincoln                           | 86               | 81                        | 4                        | 1                       |
| Mason                             | 189              | 182                       | 4                        | 3                       |
| Okanogan                          | 478              | 464                       | 9                        | · . 5                   |
| Pacific                           | 104              | 99                        | 4                        | 1                       |
| Pend Oreille                      | 41               | 38                        | 2                        | 1                       |
| Pierce<br>Puyallup                | 7,414 713        | 7,377<br>712              | 31<br>1<br>10            | 6<br>1                  |
| Tacoma<br>San Juan                | 2,991            | 2,980                     | 1                        | 10                      |
| Skagit                            | 1,041            | 838                       | 20                       | 183                     |
| Mount Vernon                      | 509              | 324                       | 6 4                      | 179                     |
| Skamania<br>Snohomish             | 6<br>3,111       | 2,954                     | 42                       | 115                     |
| Edmonds                           | 1,060            | 1,054<br>1,622            | 3                        | 3                       |
| Lynnwood<br>Mountlake Terrace     | 113              | 2                         | .5<br>1                  | 106                     |
| Spokane                           | 5,336            | 5,311                     | 18                       | 7 2                     |
| Spokane (city)                    | 4,350<br>291     | 4,340<br>280              | 8                        | 3                       |
| Stevens<br>Thurston               | 1,578            | 1,568                     | 8                        | 2                       |
| Lacey<br>Olympia                  | 1,574            | 1,568                     | 1<br>4                   | 2                       |
| Wahkiakum                         | 1                | ·                         | 1                        |                         |
| Walla Walla<br>Walla Walla (city) | 763<br>760       | 758<br>758                | 4<br>1                   | 1                       |
| Whatcom<br>Bellingham             | 1,195            | 1,185<br>1,185            | 8                        | 22                      |
| Whitman                           | 505              | 497                       | 2                        | -<br>6<br>1 -           |
| Pu]}man<br>Yakima                 | 383              | 382<br>2 870              | 16                       | 6                       |
| Yakima<br>Yakima (city)           | 2,892<br>1,875   | 2,870<br>1,872            | 3                        | v                       |

| LIV   | EBIRTHS E                | BIRTHWEI        | GHT IN GE     | RAMS BY PL    | ACE OF R           | ESIDENCE,             | WASHING                | ION STATE              | 1976                 |                    |               |
|---|--------------------------|-----------------|---------------|---------------|--------------------|-----------------------|------------------------|------------------------|----------------------|--------------------|---------------|
| County and City                                     | Total                    | 1000<br>or less | 1001-<br>1500 | 1501-<br>2000 | 2001-<br>2500      | 2501-<br>3000         | 3001-<br>3500          | 3501-<br>4000          | 4001-<br>4500        | 4501 and<br>Over   | Not<br>Stated |
| STATE TOTAL<br>Adams                                | 53,004<br>294            | 196<br>. 4      | 250           | 579<br>1      | 1,898<br>17        | 7,498<br>46           | 18,828<br>101          | 16,726<br>82           | 5,608<br>36          | 1,344<br>7         | 77            |
| Asot in   | 232                      |                 | 1             | 4             | 7                  | 37                    | 73                     | 77                     | 27                   | 6                  |               |
| Benton<br>Kennewick<br>Fichland                     | 1,331<br>424<br>478      | 4<br>1<br>2     | 3<br>1<br>2   | 20<br>6<br>9  | 38<br>18<br>11     | 169<br>57<br>53       | 481<br>161<br>168      | 431<br>134<br>161      | 150<br>37<br>56      | 34<br>9<br>16      | 1             |
| Chelan<br>Wenatchee                                 | 508<br>227               | 3<br>2          |               | 3<br>7        | 17<br>8            | 76<br>30              | 176<br>77              | 169<br>77              | 50<br>26             | 12                 | 7             |
| Clattam<br>Port Angeles                             | 6 <b>4</b> 6<br>218      | 2               | 2<br>1        | 6<br>1        | 25<br>7            | 90<br>34              | 229<br>70              | 206<br>78              | 67<br>21             | · 14<br>5          | 5<br>1        |
| Clark<br>Vancouver                                  | 2,480<br>882             | 12<br>7         | 7<br>2        | 18<br>6       | 72<br>25           | 321<br>131            | 886<br>322             | 796<br>275             | 269<br>88            | 91 -<br>25         | 8<br>1        |
| Columbia  | 73                       |                 |               |               | 2                  | 14                    | 26                     | 23                     | 7                    | 1                  |               |
| Cowlitz<br>Kelso<br>Longview                        | 1,225<br>226<br>502      | 4               | 52            | 12<br>1<br>6  | 52<br>13<br>26     | 153<br>31<br>66       | 415<br>76<br>158       | 380<br>71<br>154       | 169<br>28<br>73      | 35<br>4<br>13      |               |
| Douglas   | 292                      | 1               |               | 1             | 11                 | 41                    | 97                     | 100                    | 31                   | 9                  | 1             |
| Ferry   | 66                       |                 | 1             |               | 3                  | 9                     | 24                     | 24                     | 3                    | 2                  |               |
| Franklin<br>Pasco                                   | 660<br>335               | 4<br>1          | 4<br>3        | 9<br>8        | 25<br>17           | 97<br>53              | 238<br>128             | 194<br>103             | 74<br>33             | 15<br>9            |               |
| Garfield  | 37                       |                 |               |               | 1                  | 4                     | 14                     | 13                     | 5                    |                    |               |
| Grant<br>Moses Lake                                 | 878<br>190               | 3<br>1          |               | 9<br>3        | 18<br>3            | 123<br>31             | 319<br>70              | 282<br>60              | 103<br>19            | 21<br>3            |               |
| Grays Harbor<br>Aberdeen<br>Hoquiam                 | 928<br>262<br>157        | 5<br>3          | 7<br>1<br>3   | 11<br>4<br>2  | 38<br>10<br>4      | 123<br>37<br>19       | 304<br>84<br>61        | 300<br>88<br>39        | 110<br>27<br>19      | 27<br>7<br>10      | 3<br>1        |
| Island<br>Oak Harbor                                | 646<br>302               | 3<br>1          | 2<br>1        | 2<br>2        | 23<br>15           | 93<br>48              | 253<br>117             | 195<br>82              | 56<br>31             | 18<br>4            | 1             |
| Jefferson   | 171                      |                 |               | 3             | 4                  | 22                    | 59                     | 57                     | 19                   | 1                  |               |
| King<br>Bellevue                                    | 13,761<br>668            | 57<br>2         | 79<br>4       | 171<br>6      | 537<br>22          | 2,095<br>97           | 4,944<br>238           | 4,217<br>214           | 1,334 64             | 308<br>20          | 19<br>1       |
| Kent<br>Kirkland                                    | 324<br>305               | ĩ               | 2             | 7             | 11<br>3            | 40<br>44              | 120<br>118             | 114<br>103             | 23<br>24             | 6                  | 1             |
| Mercer Island<br>Redmond                            | 135<br>246               | 1               | 1             | 1 3           | 5<br>12            | 23<br>37              | 47<br>91               | 42<br>78               | 14<br>19             | 3 4                |               |
| Renton<br>Seattle                                   | 486<br>5,479             | 2<br>26         | 3<br>35       | 5<br>65       | 23<br>241          | 68<br>913             | 190<br>1,972           | 147<br>1,620           | 42<br>484            | 6<br>117           | 6             |
| Kitsap<br>Bremerton                                 | 1,//3<br>630             | 11<br>5         | 9<br>6        | 11<br>7       | 66<br>26           | 237<br>102            | 618<br>218             | 597<br>193             | 185<br>59            | 38<br>13           | 1<br>1        |
| Kittitas<br>Ellensburg                              | 306<br>137               | 1               |               | 7<br>2        | 10<br>3            | 49<br>19              | 108<br>42              | 99<br>55               | 24<br>14             | 8<br>2             |               |
| Klickitat   | 240                      | 5               | 4             | 4             | 6                  | 29                    | 88                     | 77                     | 15                   | 10                 | 2             |
| Lewis<br>Centralia                                  | 855<br>210               | 5               | 3             | 10            | 23<br>8            | 100<br>25             | 285<br>75              | 300<br>66              | 103<br>32            | 26<br>4            |               |
| Lincoln   | 144                      |                 | 1             | 1             | 4                  | 23                    | . 44                   | 44                     | 23                   | 4                  | •             |
| Mason   | 331                      |                 | 3             | 5             | 17                 | 42                    | 85                     | 115                    | 53                   | - 9                | 2             |
| Okanogan  | 455                      | 2               | 2             | 7             | 16                 | 62                    | 171                    | 136                    | 47                   | 10                 | 2             |
| Pacific<br>Pend Oreille                             | 234<br>117               |                 |               |               | 6<br>6             | 33<br>17              | 81<br>45               | 72<br>33               | · 30                 | 9<br>4             | 3             |
| Pierce<br>Puyallup                                  | 7,359<br>213             | 22<br>2         | 41            | 93<br>2       | 250<br>13          | 1,039<br>38           | 2,538<br>73            | 2,318<br>60            | 858<br>14            | 194<br>9           | 6             |
| Tacoma  | 2,424<br>41              | 8               | 12            | 37            | 97<br>1            | 409<br>4              | 846<br>15              | 700<br>18              | 253<br>3             | 58                 | 4             |
| San Juan<br>Skagit<br>Mount Vernon                  | 860<br>198               | ł               | 1             | 13<br>1       | 29<br>9            | 111<br>23             | 317<br>73              | 270<br>61              | 85<br>18             | 32<br>11           | 1             |
| Skamania  | 112                      | 1               | 1             | 2             | 4                  | 13                    | 41                     | 38                     | 8                    | 1                  | 3             |
| Spohomish   | 4,064                    | 12              | 21            | 41            | 137                | 529                   | 1,455                  | 1,314                  | 433                  | 118                | 4             |
| Edmonds<br>Everett<br>Lynnwood<br>Mountlake Terrace | 239<br>870<br>327<br>190 | 1<br>3<br>5     | 1<br>7<br>2   | 14<br>14<br>6 | 9<br>42<br>13<br>2 | 29<br>103<br>56<br>27 | 93<br>303<br>101<br>73 | 70<br>290<br>107<br>65 | 26<br>87<br>30<br>15 | 8<br>21<br>11<br>2 | 1             |
|   | 4,748                    | 18              | 17            | 48            | 162                | 677                   | 1,786                  | 1,468                  | 474                  | 94                 | 4             |
| Spokane (city)                                      | 2,549                    | 13              | 9             | 26            | 101                | 357                   | 975                    | 749                    | 267                  | 51                 | 1             |
| Stevens   | 391                      | 1               | 3             | 3             | 10                 | 64                    | 145                    | 119                    | 39                   | 5                  | 2<br>5        |
| fhurston<br>Lacey<br>Olympia                        | 1,532<br>203<br>510      | 1               | 3<br>2<br>1   | 20<br>8       | 64<br>12<br>20     | 188<br>20<br>55       | 496<br>54<br>161       | 508<br>81<br>180       | 202<br>27<br>69      |                    | 2             |
| Wahkiakum   | 42                       |                 |               | 2             |                    | 4                     | 17                     | 14                     | 4                    | · 1                |               |
| Walla Walla<br>Walla Walla (city)                   | 560<br>310               | 1               | 2<br>i        | 3<br>2        | 22<br>11           | 86<br>51              | 190<br>96              | 178<br>102             | 65<br>38             | 13<br>8            |               |
| Whatcom<br>Bellingham                               | 1,315<br>524             |                 | 8<br>4        | 11<br>5       | 46<br>21           | 165<br>68             | 460<br>186             | 440<br>173             | 142<br>48            | 42<br>19           | -1            |
| Whitman<br>Pullman                                  | 470<br>217               | 2               | 4             | 4 2           | 10<br>2            | 58<br>31              | 178<br>82              | 153<br>72              | 47<br>20             | 14<br>6            |               |
|   |                          |                 | 16            |               | 110                |                       | 1 026                  | 960                    | 246                  | 60                 | 1             |

Yakima Yakima (city)

2,827 844

TABLE 11

LIVEBIRTHS BY BIRTHWEIGHT IN GRAMS BY PLACE OF RESIDENCE, WASHINGTON STATE 1976

(1,1,1) , (1,1

17

256

31

8

7

6

132

1,026 318

## LIVEBIRTHS BY RACE BY BIRTHWEIGHT, WASHINGTON STATE 1976

| Birthweight<br>in Grams | Total  | White  | Negro | Indian | Japan-<br>ese | Chin-<br>ese | Filipino | Other and<br>Not Stated |
|-------------------------|--------|--------|-------|--------|---------------|--------------|----------|-------------------------|
| TOTAL                   | 53,004 | 48,046 | 1,912 | 1,242  | 282           | 184          | 455      | 883                     |
| 1,000 and under         | 196    | 180    | 11    | 4      |               |              |          | 1                       |
| 1,001 - 1,500           | 250    | 217    | 15    | 7      | 3             |              | 1        | 7                       |
| 1,501 - 2,000           | 579    | 510    | 37    | 15     | 2             | 1            | 4        | 10                      |
| 2,001 - 2,500           | 1,898  | 1,612  | 139   | 64     | 17            | 7            | 22       | 37                      |
| 2,501 - 3,000           | 7,498  | 6,553  | 410   | 185    | 47            | 41           | 100      | 162                     |
| 3,001 - 3,500           | 18,828 | 16,954 | 716   | 416    | 114           | 83           | 210      | 335                     |
| 3,501 - 4,000           | 16,726 | 15,428 | 450   | 391    | 76            | 41           | 93       | 247                     |
| 4,001 - 4,500           | 5,608  | 5,259  | 110   | 127    | 15            | 10           | 21       | 66                      |
| 4,501 and over          | 1,344  | 1,264  | 23    | 29     | 8             | 1            | 4        | 15                      |
| Not Stated              | 77     | 69     | 1     | 4      |               |              |          | 3                       |

# LIVEBIRTHS BY MOTHER'S AGE BY BIRTHWEIGHT, WASHINGTON STATE 1976

| Birthweight<br>in Grams | Total  | Under<br>15 | 15-19 | 20-24  | 25-29  | 30-34 | 35-39 | 40-44 | 45 &<br>Over | Age<br>Unk. |
|-------------------------|--------|-------------|-------|--------|--------|-------|-------|-------|--------------|-------------|
| TOTAL                   | 53,004 | 102         | 7,580 | 19,332 | 17,473 | 6,622 | 1,586 | 284   | 17           | 8           |
| 1,000 and under         | 196    | 2           | 49    | 62     | 54     | 26    | 3     |       |              |             |
| 1,001 - 1,500           | 250    | 1           | 52    | 101    | 66     | 24    | 6     |       |              |             |
| 1,501 - 2,000           | 579    | 1           | 117   | 212    | . 153  | 63    | 26    | 7     |              |             |
| 2,001 - 2,500           | 1,898  | 2           | 356   | 684    | 538    | 235   | 63    | 18    | 1            | 1           |
| 2,501 - 3,000           | 7,498  | 29          | 1,304 | 2,800  | 2,259  | 856   | 210   | 37    | 2            | 1           |
| 3,001 - 3, <b>500</b>   | 18,828 | 40          | 2,868 | 7,047  | 6,075  | 2,187 | 528   | 76    | 5            | 2           |
| 3,501 - 4,000           | 16,726 | 16          | 2,144 | 6,071  | 5,781  | 2,144 | 468   | 95    | 4            | 3           |
| 4,001 - 4,500           | 5,608  | 10          | 596   | 1,914  | 1,993  | 848   | 205   | 37    | 5            |             |
| 4,501 and over          | 1,344  | 1           | 79    | 419    | 529    | 228   | 74    | 13    |              | 1           |
| Not Stated              | 77     |             | 15    | 22     | 25     | 11    | 3     | 1     |              |             |

### MULTIPLE LIVEBIRTHS, IMMATURE LIVEBIRTHS AND LIVEBIRTHS WITH Congenital malformations, by place of residence, washington state 1976

|   | Sets of Tw<br>2<br>Liveborn Li | ins<br>Ì<br>veborn | Sets of<br>3<br>Liveborn | Triplets<br>l<br>Liveborn | 2500 Grams<br>and Under | Congenital<br>Malformations |
|---|--------------------------------|--------------------|--------------------------|---------------------------|-------------------------|-----------------------------|
|   | 519                            | 2                  | 5                        | 3                         | 2,923                   | 627                         |
| TATE TOTAL                                  | 6                              | -                  |                          |                           | 22                      | 2                           |
| dams  | 4.                             |                    |                          |                           | 12                      |                             |
| Asotin                                      | 19                             |                    |                          |                           | 65                      | 11                          |
| Senton<br>Kennewick<br>Richland             | 8                              |                    |                          |                           | 26<br>24<br>23          | 2<br>4<br>7                 |
| helan<br>Wenatchee                          | 1                              |                    |                          |                           | 12<br>35                | 5                           |
| Clallam<br>Port Angeles                     | 6<br>3                         |                    |                          |                           | 9<br>109                | 2                           |
| Clark<br>Vancouver                          | 26<br>6                        |                    |                          | 1                         | 40                      | .5                          |
| Columbia                                    |                                |                    |                          |                           | 73                      | 13                          |
| Cowlitz<br>Kelso<br>Tongview                | 17<br>6<br>3                   | 1                  |                          |                           | 16<br>38                | 4<br>3                      |
| Douglas                                     | 2                              |                    |                          |                           | 13                      | 5                           |
| Ferry                                       | 3                              |                    |                          |                           | 4                       | 2                           |
| Franklin<br>Pasco                           | 6<br>4                         |                    |                          |                           | 42<br>29                | 4                           |
| Garfield                                    |                                |                    |                          |                           | 1                       |                             |
| Grant                                       | 2                              |                    |                          |                           | 30<br>7                 | 73                          |
| Moses Lake<br>Grays Harbor<br>Aberdeen      | 1<br>12<br>1                   |                    |                          |                           | 61<br>18                | 93                          |
| Hoquiam<br>sland<br>Oak Harbor              | 3<br>7<br>5                    |                    |                          |                           | 9<br>30<br>19           | 2<br>/<br>2                 |
| Jefferson                                   | 2                              |                    |                          |                           | 7                       | 6                           |
| ling  | 139                            |                    | 1                        |                           | 844                     | 178                         |
| Auburn<br>Bellevue                          | 5                              |                    | '                        |                           | 34<br>34                | 4                           |
| Kent  | . 4                            |                    |                          |                           | 21                      | 5                           |
| Kirkland<br>Mercer Island                   | 23                             |                    |                          |                           | 86                      | 6                           |
| Redmond<br>Renton                           | 37                             |                    |                          |                           | 17<br>33                | 1                           |
| Seattle                                     | 42                             |                    |                          |                           | 367                     | 96                          |
| itsap<br>Bremerton                          | 17                             |                    |                          |                           | 97<br>44                | 37<br>19                    |
| ittitas<br>Ellensburg                       | 3<br>1                         |                    |                          |                           | 18<br>5                 | 8<br>5                      |
| lickitat                                    | 2                              |                    |                          |                           | 19                      | 2                           |
| ewis<br>Centralia                           | 5                              |                    |                          |                           | 41<br>8                 | 11                          |
| incoln                                      | 2                              |                    |                          |                           | 6                       | I                           |
| ason  | 6                              |                    |                          |                           | 25                      | . 8                         |
| kanogan                                     | 3                              |                    |                          |                           | 27                      | s. 1                        |
| acific                                      | 3                              |                    |                          |                           | 6                       | 6                           |
| end Oreille                                 | 1                              |                    |                          |                           | 6                       | 2                           |
| ierce                                       | 62                             | 1                  | 1                        |                           | 406                     | 116                         |
| Puyallup<br>Tacoma                          | 3<br>24                        |                    |                          |                           | 19<br>154               | 2<br>30                     |
| an Juan                                     |                                |                    |                          |                           | ĩ                       | 1                           |
| kagit<br>Mount Vernon                       | 11                             |                    |                          |                           | 44                      | 8                           |
| kamania                                     | 1                              |                    |                          |                           | 8                       |                             |
| nohomish<br>Edmondr                         | 43                             |                    | 2                        |                           | 211                     | 41                          |
| Edmonds<br>Everett                          | 2                              |                    |                          |                           | 12<br>66                | 10                          |
| Lynnwood<br>Mountlake Terraci               | 6<br>2 3                       |                    |                          |                           | 22<br>8                 | 5                           |
| pokane<br>Spokane (city)                    | 49<br>25                       |                    | •                        |                           | 245<br>149              | 37<br>19                    |
| tevens                                      | 5                              |                    |                          |                           | 17                      | 4                           |
| Lacey<br>Olympia                            | 16<br>2<br>6                   |                    |                          |                           | 88<br>14<br>29          | 18<br>3<br>4                |
| ahkiakum                                    | 1                              |                    |                          |                           | 29                      | 4                           |
| ankiakum<br>alla Walla<br>Walla Walla (city | 5                              |                    |                          |                           | 2<br>28<br>15           | 6<br>2                      |
| hatcom<br>Bellingham                        | 11<br>4                        |                    | 1                        | 1                         | 65<br>30                | 85                          |
| hitean                                      | 1                              |                    | I                        | 1                         | 20                      | ,                           |
| Pullman                                     |                                |                    |                          |                           | 6                       | 2                           |
| ak ima                                      | 20<br>7                        |                    |                          |                           | 170                     | 22                          |

# LIVEBIRTHS BY CONGENITAL MALFORMATIONS BY NUMBER OF PREVIOUS DELIVERIES TO THIS MOTHER RESULTING IN FETAL DEATH, WASHINGTON STATE 1976

Number of previous pregnancies which did not terminate in a livebirth

| TYPE OF MALFORMATION                                       | Total | 0   | . 1              | 2      | 3      | 4 and<br>Over | Not<br>Stated |
|--|-------|-----|------------------|--------|--------|---------------|---------------|
| Birthmarks, Hemangiomas, benign neoplasms and neoplasms of |       |     |                  | ······ |        |               |               |
| unspecified nature   | 18    | . 9 | 5                | 1      | 1      | 1             |               |
| Endocrine Gland, Metabolic Diseases                        | 16    | 9   |                  | 1      | T      | 1             | 1             |
| Hernias  | 20    | 14  | 5                | T      |        | 1             | I             |
| Clubfoot   | 36    | 28  | 5                | 2      |        | 1             | <b>'1</b>     |
| Cleft Palate and Cleft Lip                                 | 36    | 23  | 4<br>5<br>5<br>7 | 1      | 2      | 1             | 1             |
| Malformations of the heart                                 | 87    | 62  | 19               | 1<br>3 | 2<br>1 | 1             | 2             |
| Malformations of the brain and centra                      | al    | 02  | 1.7              | Ű      | *      | 1             | · 1           |
| nervous system except malformations                        |       |     |                  |        |        |               |               |
| of sense organs  | 37    | 29  | 3                | 4      |        |               | 1             |
| Malformations of sense organs                              | 8     | 6   | 3<br>2<br>2      |        |        |               | Ŧ             |
| Malformations of circulatory system                        | 15    | 9   | 2                | 2      | 1      | 1             |               |
| Malformations of digestive system                          | 30    | 22  | 5                | 2      | 1      | -             | 1             |
| Malformations of genito-urinary                            |       |     | Ŭ                | • •    | -      |               | . 1           |
| system   | 105   | 78  | 16               | े 7    |        | 3             | 1             |
| Malformations of bone and joint                            | 106   | 78  | 17               | 6      | 1      | 1             | <del></del>   |
| Malformations of respiratory system                        | 10    | 7   | 1                |        | -      | <b>.</b> .    |               |
| Malformations of skin, hair, nails                         | 35    | 22  | 9                | 2<br>1 | 2      |               | 1             |
| Other and unspecified malformations                        | 68    | 50  | 9                | 4      | 2      |               | 1<br>3        |
| TOTAL CONGENITAL MALFORMATIONS                             | 627   | 446 | 109              | 35     | 11     | 10            | 16            |



# MORTALITY

DEATHS IN WASHINGTON STATE BY SELECTED CAUSES, 1976

|  |   |  |   |     | _  |   |   | _  |
|--|---|--|---|-----|----|---|---|--|
| A. Reside  | nce, Rac  | e by Sex   |   |     | D. | Residence Inf   | ant Deaths I  | by Race  |
| Race   | Total   | Male   | Female  | Unk | 0  | Race  |   | Number   |
| Total  | 30,275  | 16,782   | 13,492  | 1   |    | Total   |   | 765  |
| White<br>Negro<br>Indian<br>Japanese<br>Chinese<br>Filipino<br>Other<br>non-white<br>Not Stated                    | 29,123<br>543<br>305<br>118<br>56<br>66<br>51<br>13                                 | 16,053<br>337<br>187<br>64<br>37<br>58<br>37<br>9                                  | 13,070<br>205<br>118<br>54<br>19<br>8<br>14<br>4                                |     | E. | White<br>Negro<br>Indian<br>Japanese<br>Chinese<br>Filipino<br>Other Non-whi<br>Unknown<br>Month by Resi          |   | 697<br>32<br>23<br>1<br>2<br>1<br>8<br>1<br>2<br>1<br>8<br>1         |
| B. Reside  | nce, Mar  | ital Stat  | us By Se  | ex. |    | Month   | Res.  | Occ.   |
| Marital<br>Status  | Total   | Male   | Female  | Ünk | 0  | Total   | 30,275  | 30,552   |
| Total  | 30,275  | 16,782   | 13,492  | 1   |    | January<br>February<br>March  | 2,543<br>2,636<br>3,323                                     | 2,553<br>2,637<br>3,335  |
| Divorced<br>Widowed<br>Not stated  | 3,720<br>13,970<br>2,444<br>10,060<br>81<br>nce, Age                                | 2,523<br>9,813<br>1,624<br>2,754<br>68<br>Group By                                 | 1,196<br>4,157<br>820<br>7,306<br>13<br>Y Sex                                   | 1   |    | April<br>May<br>June<br>July<br>August<br>September<br>October  | 2,584<br>2,514<br>2,255<br>2,291<br>2,353<br>2,360<br>2,386 | 2,617<br>2,519<br>2,280<br>2,332<br>2,407<br>2,381<br>2,417          |
| Age Group  | Total   | Male   | Female  | Unk | ٥  | November<br>December  | 2,399<br>2,631  | 2,425<br>2,649   |
| Total  | 30,275  | 16,782   | 13,492  | 1   | F. | Institution b   | y Occurrence  | 5  |
| Under 1<br>1 - 4<br>5 - 14<br>15 - 24<br>25 - 34<br>35 - 44<br>45 - 54<br>55 - 64<br>65 - 74<br>75 - 84<br>85 - 94 | 765<br>140<br>217<br>752<br>719<br>833<br>2,243<br>4,460<br>6,748<br>7,754<br>5,065 | 467<br>78<br>126<br>547<br>495<br>504<br>1,374<br>2,866<br>4,215<br>3,910<br>1,996 | 297<br>62<br>91<br>205<br>224<br>329<br>869<br>1,594<br>2,533<br>3,844<br>3,069 | 1   |    | Institution<br>Total<br>General Hospi<br>Nursing Homes<br>Home<br>Mental Instit<br>Other Medical<br>Other and Not | ution<br>Care Facil   | Occ.<br>30,552<br>15,066<br>7,733<br>4,969<br>97<br>ity 124<br>2,563 |
| 95 & Over<br>Age Unk.  | 578<br>1  | 204  | 374<br>1  |     | G. | Attendant (Ce   | rtifier) by   | Occurrence   |
|  |   |  |   |     |    | Attendant   |   | Occ.   |
|  |   |  |   |     |    | Total   |   | 30,552   |
|  |   |  |   |     |    | M. D.<br>Coroner<br>Osteopath<br>Chiropractor<br>Other  |   | 24,849<br>5,307<br>379<br>2<br>15                                    |

30

-----

# TABLE 16 (Continued)

### DEATHS IN WASHINGTON STATE BY SELECTED TOPICS, 1976

|        | Cause                      | International<br>List Number        | Number<br>of Deaths | P <b>ercent</b> of<br>Total Deaths |
|--------|----------------------------|-------------------------------------|---------------------|------------------------------------|
| Η.     | Residence by Leading Cause | S                                   |                     |                                    |
| 1      | Diseases of the Heart      | 390-398,402,404,<br>410-413,420-429 | 10,911              | 36.0                               |
| 2      | Malignant Neoplasms        | 140-209                             | 6,165               | 20.4                               |
| 2<br>3 | Cerebrovascular Disease    | 430-438                             | 3,132               | 10.3                               |
| 4      | All Accidents              | 800-849                             | 1,808               | 6.0                                |
| 5      | Influenza and Pneumonia    | 470-486                             | 1,255               | 4.1                                |
| 6      | Arteriosclerosis           | 440                                 | 574                 | 1.9                                |
| 7      | Suicide                    | 950-959                             | 534                 | 1.8                                |
| 8      | Cirrhosis of the Liver     | 571                                 | 508                 | 1.7                                |
| 9      | Diabetes Mellitus          | 250                                 | 486                 | 1.6                                |
| 10     | Bronchitis, Emphysema, As  | thma 490-493                        | 450                 | 1.5                                |
|        | All Other Causes           |                                     | 4,452               | 14.7                               |
|        | TOTAL                      |                                     | 30,275              | 100.0                              |

I. Residence, Contributory Cause by Primary Cause

|   | Primary Cause of Death |                  |                                 |                           |                         |                       |                        |  |  |  |
|---|------------------------|------------------|---------------------------------|---------------------------|-------------------------|-----------------------|------------------------|--|--|--|
| Contributory Cause*<br>of Death   | Total                  | Heart<br>Dis.    | Cerebro-<br>vascular<br>Disease | Malign.<br>Neo-<br>plasms | Influ-<br>enza<br>Pneu. | Arterio-<br>sclerosis | All<br>Other<br>Causes |  |  |  |
| TOTAL   | 3,650                  | 1,401            | 533                             | 485                       | 311                     | 72                    | 848                    |  |  |  |
| Diabetes Mellitus<br>Diseases of the Heart<br>Malignant Neoplasms<br>Operations mentioned | 1,251<br>921<br>754    | 742<br>376       | 180<br>186<br>106               | 124<br>259<br>-           | 54<br>174<br>55         | 31<br>21              | 120<br>302<br>196      |  |  |  |
| in Medical Section<br>Falls<br>Tuberculosis   | 365<br>274<br>49       | 117<br>138<br>11 | 19<br>36<br>4                   | 75<br>14<br>10            | 2<br>15<br>6            | 3<br>15<br>2          | 149<br>56<br>16        |  |  |  |
| Motor Vehicle Accidents<br>Other Accidents<br>Pregnancy                                   | 21<br>9<br>6           | 15<br>2<br>-     | 1<br>1<br>-                     | 2<br>1<br>-               | 2<br>1<br>2             | -<br>-<br>-<br>-      | 1<br>4<br>4            |  |  |  |

\*These are deaths due primarily to some other condition, but with mention of these conditions on the death certificates.

DEATHS WITH RATES\* BY PLACE OF RESIDENCE AND OCCURRENCE, WASHINGTON STATE 1976

12

Ì

1

1

:

~

| DEATHS WITH R                     | ATES* BY PLACE OF F | RESIDENCE AN  | ID OCCURRENCE, W | ASHINGTON STATE 1 | 976          |
|-----------------------------------|---------------------|---------------|------------------|-------------------|--------------|
| County and City                   | Resio<br>Number     | ience<br>Rate |                  | Occurr<br>Number  | ence<br>Rate |
| STATE TOTAL                       | 30,275              | 8.5           |                  | 30,552            | 8.6          |
| Adams                             | 109                 | 8.0           |                  | 107               | 7.8          |
| Asotin                            | 176                 | 11.9          |                  | 163               | 11.0         |
| Benton                            | 495                 | 6.3           |                  | 496               | 6.3          |
| Kennewick<br>Richland             | 189<br>168          | 8.9<br>5.6    |                  | 153<br>243        | 7.2<br>8.1   |
| Chelan<br>Wenatchee               | 444<br>244          | 10.8<br>13.8  |                  | 548<br>392        | 13.3<br>22.1 |
| Clallam                           | 441                 | 11.1          |                  | 415               | 10.4         |
| Port Angeles                      | 173                 | 10.5          |                  | 241<br>1,178      | 14.6<br>7.6  |
| Clark<br>Vancouver                | 1,163<br>536        | ,7.5<br>11.5  |                  | 909               | 19.5         |
| Columbia                          | 65                  | 14.4          |                  | 61                | 13.6         |
| Cowlitz<br>Kelso                  | 614<br>128          | 8.6<br>12.2   |                  | 623<br>23         | 8.7          |
| Longview                          | 270                 | 9.1           |                  | 504<br>56         | 17.1<br>2.9  |
| Douglas                           | 142<br>34           | 7.5<br>7.9    |                  | 26                | 6.0          |
| Ferry<br>Franklin                 | 242                 | 8.8           |                  | 205               | 7.5          |
| Pasco                             | 186                 | 12.7          |                  | 177               | 12.1         |
| Garfield                          | 29                  | 10.0          |                  | 23                | 7.9          |
| Grant<br>Moses Lake               | 322<br>77           | 7.3<br>7.6    |                  | 267<br>80         | 6.1<br>7.9   |
| Grays Harbor                      | 650                 | 10.7          |                  | 577               | 9.5          |
| Aberdeen<br>Hoquiam               | 232<br>112          | 5.7<br>10.7   |                  | 410<br>48         | 10.1<br>4.6  |
| Island<br>Oak Harbor              | 254<br>53           | 7.6           |                  | 197<br>27         | 5.9<br>2.4   |
| Jefferson                         | 132                 | 11.2          |                  | 120               | 10.2         |
| King                              | 9,420               | 8.2           |                  | 10,077            | 8.7          |
| Auburn<br>Bellevue                | 190<br>359          | 8.4<br>5.4    |                  | 243<br>338        | 10.8         |
| Kent<br>Kirkland                  | 142<br>160          | 8.1<br>10.6   |                  | 25<br>305         | 1.4          |
| Mercer Island<br>Redmond          | 94<br>91            | 4.5           |                  | 82<br>96          | 3.9<br>5.8   |
| Renton<br>Seattle                 | 266<br>5,618        | 10.0          |                  | 466<br>6,826      | 17.6<br>13.6 |
| Kitsap<br>Bremerton               | 968<br>361          | 8.2<br>9.5    |                  | 895<br>596        | 7.5<br>15.7  |
| Kittitas<br>Ellensburg            | 207<br>96           | 8.1<br>7.3    |                  | 203<br>147        | 8.0<br>11.1  |
| Klickitat                         | 126                 | 9.5           |                  | 93                | 7.0          |
| Lewis<br>Centralia                | 543<br>184          | 11.2          |                  | 483<br>236        | 9.9<br>22.3  |
| Lincoln                           | 110                 | 11.6          |                  | 73                | 7.7          |
| Mason                             | 245                 | 10.1          |                  | 208               | 8.6          |
| Okanogan                          | 302                 | 11.2          |                  | 277               | 10.3         |
| Pacific                           | 212                 | 13.4          |                  | 206               | 13.0         |
| Pend Oreille                      | 81                  | 11.7          |                  | 72                | 10.4         |
| Pierce<br>Puyallup                | 3,416<br>180        | 8.1<br>11.6   |                  | 3,451<br>407      | 8.2<br>26.3  |
| Tacoma                            | 1,723               | 11.0          |                  | 1,969<br>58       | 12.6<br>10.2 |
| San Juan                          | 64                  | 11.2<br>9.9   |                  | 578               | 10.7         |
| Skagit<br>Mount Vernon            | 538<br>116          | 11.3          |                  | 212               | 20.6         |
| Skamania                          | 46                  | 7.9           |                  | 22                | 3.8          |
| Snohomish<br>Edmonds              | 1,995<br>239        | 7.4<br>9.5    |                  | 1,764<br>370      | 6.5<br>14.8  |
| Everett                           | 578<br>120          | 11.0          |                  | 798<br>45         | 15.2         |
| Lynnwood<br>Mountlake Terrace     | 65                  | 4.0           |                  | 16                | 1.0          |
| Spokane<br>Spokane (cîty)         | 2,895<br>2,031      | 9.6<br>11.6   |                  | 3,345<br>2,708    | ++.1<br>15.5 |
| Stevens                           | 177                 | 7.7           |                  | 131               | 5.7          |
| Thurston                          | 743                 | 7.9<br>9.4    |                  | 697<br>58         | 7.4<br>4.9   |
| Lacey<br>Olympia                  | 111<br>293          | 9.4           |                  | 477               | 18.7         |
| Wahkiakum                         | 22                  | 6.0           |                  | 19                | 5.2          |
| Walla Walla<br>Walla Walla (city) | 468<br>303          | 10.9<br>12.7  |                  | 553<br>440        | 12.9<br>18.5 |
| Whatcom<br>Bellingham             | 816<br>456          | 9.1<br>10.8   |                  | 798<br>590        | 8.9<br>14.0  |
| Whitman                           | 200                 | 4.9           |                  | 162               | 4.0<br>2.6   |
| Pullman                           | 45                  | 1.9<br>8.9    |                  | 60<br>1,325       | 8.6          |
| Yakima<br>Yakima (city)           | 645                 | 13.1          |                  | 889               | 18.1         |
|                                   |                     |               |                  |                   |              |

\*Rates per 1,000 population

 TABLE 18

 DEATHS BY SEX AND RACE BY PLACE OF RESIDENCE, WASHINGTON STATE 1976

|                                     | DEA                   | THS BY SE          | x and raci         | E BY PLACE     | OF RESI               | DENCE, W | SHINGTON     |               |              | <b>-</b> 11/  |         | N             |
|-------------------------------------|-----------------------|--------------------|--------------------|----------------|-----------------------|----------|--------------|---------------|--------------|---------------|---------|---------------|
| County and City                     | Total                 | Male               | Female             | Sex<br>Unknown | White                 | Negro .  | Indian       | Jap-<br>anese | Chi-<br>nese | Fili-<br>pino | Other   | Not<br>Stated |
| STATE TOTAL                         | 30,275                | 16,782             | 13,492             | 1              | 29,123                | 543      | 305          | 118           | 56           | 66            | 51      | 13            |
| Adams                               | 109                   | 79                 | 30                 |                | 109                   |          |              |               |              |               |         |               |
| Asotin                              | 176                   | 88                 | 88                 |                | 175                   |          |              |               |              |               | 1       |               |
| Benton<br>Kennewick<br>Richland     | 495<br>189<br>168     | 295<br>111<br>98   | 200<br>78<br>70    |                | 493<br>189<br>167     | 1        |              |               |              |               |         | 1             |
| Chelan<br>Wenatchee                 | 444<br>244            | 245<br>123         | 199<br>121         |                | 440<br>241            | 1<br>1   | 3            |               |              |               |         |               |
| Clallam<br>Port Angeles             | 441<br>173            | 257<br>90          | 184<br>83          |                | 428<br>169            | 1<br>1   | 12<br>3      |               |              |               | - (     |               |
| Clark<br>Vancouver                  | 1,163<br>536          | 650<br>289         | 513<br>247         |                | 1,151<br>529          | 5<br>4   | 3<br>1       | 1<br>1        |              | 1<br>1        | 1       | 1             |
| Columbia                            | 65                    | .34                | 31                 |                | 64                    | 1        |              |               |              |               |         |               |
| Cowlitz<br>Kelso<br>Longview        | 614<br>128<br>270     | 323<br>71<br>133   | 291<br>57<br>137   |                | 610<br>128<br>267     | 1        | 2<br>2       |               |              |               | 1       |               |
| Doùglas                             | 142                   | 85                 | 57                 |                | 142                   |          |              |               |              |               |         |               |
| ferry                               | 34                    | 21                 | 13                 |                | 32                    |          | 2            |               |              |               |         |               |
| Franklin<br>Pasco                   | 242<br>186            | 148<br>115         | 94<br>71           |                | 223<br>168            | 18<br>18 |              |               |              |               | 1       |               |
| Garfield                            | 29                    | 15                 | 14                 |                |                       | 29       |              |               |              |               |         |               |
| Grant<br>Moses Lake                 | 322<br>77             | 197<br>42          | 125<br>35          |                | 313<br>73             | 5<br>2   | 4<br>2       |               |              |               |         |               |
| Grays Harbor<br>Aberdeen<br>Hogutan | 650<br>232<br>112     | 359<br>120<br>57   | 291<br>112<br>55   |                | 634<br>229<br>110     |          | 14<br>3<br>1 |               |              | 2             |         |               |
| lsland<br>Dak Harbor                | 254<br>53             | 145<br>29          | 109<br>24          |                | 251<br>52             |          |              | 1             |              |               | 1<br>1  | 1             |
| Jefferson                           | 132                   | 74                 | 58                 |                | 127                   | 2        | 1            | 1             |              | 1             |         |               |
| King<br>Auburn                      | 9,420<br>190          | 5,094<br>93        | 4,326<br>97        |                | 8,773<br>186          | 354<br>1 | 75<br>1      | 90<br>1       | 49           | 47            | 21<br>1 | 6             |
| Bellevue<br>Kent                    | 359<br>142            | 178<br>85          | 181<br>57          |                | 354<br>139            | 2<br>1   | 2            | 1             | 1            |               |         | 1             |
| Kirkland<br>Mercer Island           | 160<br>94             | 75<br>53           | 85<br>41           |                | 158<br>93             |          | 1            | 1             |              |               |         |               |
| Redmond<br>Renton                   | 91<br>266             | 45<br>164          | 46<br>102          |                | 90<br>261             | 2        | 1            | 1             |              | 1             |         |               |
| Seattle                             | 5,618                 | 3,029              | 2,589              |                | 5,039                 | 335      | 57           | 11            | 46           | 43            | 16      | 5.            |
| Kitsap<br>Bremerton                 | 968<br>361            | 546<br>190         | 422<br>171         |                | 943<br>353            | 9<br>4   | 11<br>3      | 1.            |              | 2             | 2<br>1  |               |
| Kittitas<br>Ellensburg              | 207<br>96             | 112<br>51          | 95<br>45           |                | 204<br>95             | 1        | 1<br>1       |               |              | 1             |         |               |
| Klickitat                           | 126                   | 80                 | 46                 |                | 121                   | •        | 4            | i             |              |               |         |               |
| Lewis<br>Centralia                  | 543<br>184            | 293<br>94          | 250<br>90          |                | 540<br>184            | 2        | 1            |               |              |               |         |               |
| Lincoln                             | 110                   | 70                 | 40                 |                | 110                   |          |              |               |              |               |         |               |
| Mason                               | 245                   | 145                | 100                |                | 237                   |          | 7            |               |              |               | 1       |               |
| Ukanogan                            | 302                   | 184                | . 118              |                | 269                   |          | 32           |               |              |               | 1       |               |
| Pacific                             | 212                   | 131                | 81                 |                | 210                   | 1        | 1            |               |              |               |         |               |
| Pend Oreille                        | 81                    | 48                 | 33                 |                | 79                    |          | 2            |               |              |               |         |               |
| Pierce<br>Puyallup<br>Tacoma        | 3,416<br>180<br>1,723 | 1,887<br>99<br>911 | 1,528<br>81<br>812 | 1              | 3,274<br>179<br>1,621 | 93<br>78 | 17<br>11     | 12<br>3       | 3<br>1       | 6<br>1<br>2   | 10<br>6 | 1             |
| San Juan<br>Skagit                  | 64<br>538             | 28<br>285          | 36<br>253          |                | 64<br>529             |          | 7            |               |              |               | 2       |               |
| Mount Vernon -<br>Skamania          | 116<br>46:            | 56                 | 60<br>13           |                | 116<br>46             |          |              |               |              |               |         |               |
| Snohomish                           | 1,995                 | 1,149              | 846                |                | 1,972                 | 3        | 12           | 2             | 1            | 2             | .2      | 1             |
| Edmonds<br>Everett                  | 239<br>578            | 134<br>332         | 105<br>246         |                | 233<br>574            | 2        | 32           | 2             |              |               | 1       |               |
| Lynnwood<br>Mountlake Terrace       | 120<br>65             | 65<br>35           | 55<br>30           |                | 118<br>64             |          | . 1          |               | 1            |               |         |               |
| Spokane<br>Spokane (city)           | 2,895<br>2,031        | 1,552              | 1,343<br>956       |                | 2,838<br>1,982        | 27<br>26 | 14<br>12     | . 4           | 2<br>2       | 1             | 4 2     | 2<br>2        |
| Stevens                             | 177                   | 110                | 67                 |                | 168                   |          | 9            |               |              |               |         |               |
| Thurston<br>Lacey<br>Olympia        | 743<br>111<br>293     | 392<br>61<br>128   | 351<br>50<br>165   |                | 735<br>110<br>293     | 1<br>1   | 5            | 1             |              | 1             |         |               |
| Wahkiakum                           | 22                    | 18                 | 4                  |                | 22                    |          |              |               |              |               |         |               |
| Walla Walla<br>Walla Walla (city)   | 468<br>303            | 226<br>147         | 242<br>156         |                | 468<br>303            |          |              |               |              |               |         |               |
| Whatcom<br>Bellingham               | 816<br>456            | 447<br>235         | 369<br>221         |                | 800<br>451            |          | 14<br>4      |               | 1<br>1       |               | 1       |               |
| Whitman<br>Pullman                  | 200<br>45             | 116<br>29          | 84<br>16           |                | 200<br>45             |          |              |               |              |               |         |               |
| Yakima<br>Yakima (city)             | 1,369                 | 821<br>367         | 548<br>278         |                | 1,295                 | 17<br>11 | 52<br>3      | 1             |              | 2             | 2<br>1  | ~             |
|                                     |                       |                    |                    | 1              | 1 <u>1</u>            |          |              |               |              |               |         | - 1           |

### TABLE 19 DEATHS BY AGE GROUP BY PLACE OF RESIDENCE WASHINGTON STATE 197

|  | D                 | EATHS BY      | AGE GRO      | UP BY PLA     | CE OF RE     | SIDENCE,     | WASHING      | TON STAT      | TE 1976         |                 |                 |                |                |
|--|-------------------|---------------|--------------|---------------|--------------|--------------|--------------|---------------|-----------------|-----------------|-----------------|----------------|----------------|
| County and City                          | Total             | Under<br>1 Yr | 1 - 4<br>Yrs | 5 - 14<br>Yrs | 15-24<br>Yrs | 25-34<br>Yrs | 35-44<br>Yrs | 45-54<br>Yrs  | 55-64<br>Yrs    | 65-74<br>Yrs    | 75-84<br>Yrs    | 85 and<br>Over | Age<br>Unknown |
| STATE TOTAL                              | 30,275            | 765           | 140          | 217           | 752          | 719          | 833          | 2,243         | 4,460           | 6,748           | 7,754           | 5,643          | 1              |
| Adams                                    | 109               | 4             |              |               | 5            | 5            | 7            | 13            | 11              | 21              | 20              | 23             |                |
| Asotin                                   | 176               | 3             | 2            | 1             | 5            | 3            | 3            | 7             | 19              | 42              | 50              | 41             |                |
| Benton<br>Kennewick<br>Richland          | 495<br>189<br>168 | 13<br>6<br>6  | 3<br>1       | - 4<br>3<br>1 | 16<br>7<br>3 | 16<br>6<br>5 | 18<br>4<br>8 | 45<br>21<br>9 | 99<br>35<br>34  | 105<br>40<br>41 | 112<br>37<br>42 | 64<br>29<br>19 |                |
| Chelan<br>Wenatchee                      | 444<br>244        | 8<br>7        | 2            | 1             | 9<br>6       | 12<br>6      | 13<br>9      | 24<br>13      | 54<br>28        | 114<br>57       | 120<br>65       | 87<br>53       |                |
| Clallam<br>Port Angeles                  | 441<br>173        | 10<br>5       | 1            | 5<br>1        | 15<br>4      | 11           | 13<br>4      | 18<br>8       | 79<br>30        | 98<br>36        | 109<br>50       | 82<br>35       |                |
| Clark<br>Vancouver                       | 1,163<br>536      | 26<br>10      | 4<br>1       | 10<br>5       | 20<br>7      | 29<br>7      | 36<br>12     | 94<br>35      | 182<br>78       | 263<br>142      | 291<br>131      | 208<br>108     |                |
| Columbia                                 | 65                | 1             |              |               | 2            | 1            |              | 1             | 8               | 17              | 19              | 16             |                |
| Cowlitz<br>Kelso<br>Longview             | 614<br>128<br>270 | 22<br>3<br>10 | 3<br>1       | 5<br>1<br>1   | 13<br>4<br>5 | 13<br>5<br>5 | 22<br>4<br>7 | 49<br>7<br>19 | 101<br>25<br>33 | 142<br>35<br>68 | 149<br>29<br>63 | 95<br>15<br>58 |                |
| Douglas _                                | 142               | 2             |              | 2             | 4            | 6            | 2            | 7             | 33              | 31              | 30              | 25             |                |
| Ferry                                    | 34                | 4             | 2            |               | 2            | 2            | 5            | 2             | 6               | 5               | 3               | 3              |                |
| Franklin<br>Pasco                        | 242<br>186        | 14<br>8       | 3<br>2       | 3<br>3        | 13<br>5      | 6<br>5       | 9<br>4       | 16<br>15      | 38<br>28        | 62<br>49        | 44<br>38        | 34<br>29       |                |
| Garfield                                 | 29                |               |              |               | 1            |              |              |               | 5               | 6               | 9               | 8              |                |
| Grant<br>Moses Lake                      | 322<br>77         | 11<br>8       | 1            | 3<br>1        | 10<br>3      | 10<br>3      | 12<br>5      | 40<br>11      | 56<br>7         | 72<br>14        | 59<br>12        | 48<br>12       |                |
| Grays Harbor<br>Aberdeen<br>Hoquiam      | 650<br>232<br>112 | 23<br>8<br>5  | 4<br>2<br>2  | 4<br>3<br>1   | 24<br>7<br>2 | 7<br>1       | 17<br>6<br>4 | 48<br>18<br>7 | 86<br>28<br>11  | 167<br>55<br>35 | 175<br>68<br>31 | 95<br>36<br>14 |                |
| Island<br>Oak Harbor                     | 254<br>53         | 10<br>3       |              | 2             | 11<br>2      | 8<br>3       | 8<br>1       | 19<br>7       | 46<br>8         | 55<br>8         | 62<br>12        | 33<br>9        |                |
| Jefferson                                | 132               |               | 1            | 1             | 2            | 4            | 5            | 6             | 22              | 28              | 41              | 22             |                |
| King<br>Auburn                           | 9,420<br>190      | 191<br>8      | 37<br>1      | 54<br>1       | 210<br>5     | 212          | 253<br>5     | 753<br>10     | 1,446<br>29     | 2,048<br>45     | 2,357<br>51     | 1,858<br>32    | 1              |
| Bellevue<br>Kent                         | 359<br>142        | 5<br>3        | 3            | 53            | 8<br>7       | 13<br>2      | 11<br>5      | 41<br>16      | 58<br>26        | 66<br>34        | 91<br>29        | 58<br>17       | •              |
| Kirkland<br>Mercer Island                | 160<br>94         | 3<br>1        | 1            |               | 4            | 4<br>3       | 53           | 8             | 23<br>17        | 36<br>13        | 42<br>24        | 34<br>24       |                |
| Redmond<br>Renton                        | 91<br>266         | 4<br>10       | 1            | 1             | 2 8          | 2<br>9       | 2<br>10      | 13<br>25      | 16<br>46        | 13<br>64        | 21<br>59        | 16<br>31       |                |
| Seattle<br>Kitsap                        | 5,618<br>968      | 78<br>29      | 15<br>2      | 19<br>7       | 100          | 116<br>28    | 118<br>19    | 414<br>78     | 817<br>154      | 1,253<br>244    | 1,493<br>231    | 1,194<br>157   | 1              |
| Bremerton                                | 361               | 12            | -            | 3             | 8            | 12           | 5            | 31            | 58              | 93              | 80              | 59             |                |
| Kittitas<br>Ellensburg                   | 207<br>96         | 4<br>2        |              | 1             | 4<br>2       | 4<br>2       | 1            | 11<br>2       | 20<br>11        | 46<br>23        | 71<br>31        | 45<br>21       |                |
| Klickitat                                | 126               | 6             | 2            |               | 6            | 6            | ·6           | 9             | 12              | 27              | 26              | 26             |                |
| Lewis<br>Centralia                       | 543<br>184        | 19<br>4       | 2            | 3             | 20<br>5      | 4<br>2       | 18<br>3      | 48<br>7       | 52<br>16        | 118<br>43       | 140<br>50       | 119<br>54      |                |
| Lincoln                                  | 110               | 3             | 3            | 1             | 3            | 2            | 1            | 6             | 10              | 24              | 31              | 26             |                |
| Mason                                    | 245               | 4             |              | 1             | 9            | 7            | 7            | 20            | 33              | 66              | 61              | 37             |                |
| Okanogan<br>Pacífic                      | 302<br>212        | 9<br>4        | 3            | 4             | 12           | 18           | 7            | 17            | 43              | 65              | -71             | 53             |                |
| Pend Oreille                             | 81                | 2             | 1<br>2       |               | 1            | 4            | 3<br>1       | 12<br>3       | 35<br>16        | 58<br>33        | 60<br>15        | 34             |                |
| Pierce                                   | 3,416             | 112           | 20           | 33            | 94           | 91           | 110          | 278           | 514             | 771             | 810             | 583            |                |
| Puyallup<br>Tacoma                       | 180<br>1,723      | 8<br>39       | 10           | 6             | 1<br>43      | 4<br>31      | 3<br>37      | 15<br>118     | 20<br>246       | 42<br>416       | 44<br>434       | 43<br>343      |                |
| San Juan                                 | 64                |               | 1            |               | 2            | 2            |              | 2             | 12              | 17              | 12              | 16             |                |
| Skagit<br>Mount Vernon                   | 538<br>116        | 9<br>2        | 1            | 3             | 8<br>2       | 10<br>2      | 8<br>1       | 27<br>5       | 79<br>15        | 133<br>26       | 158<br>44       | 102<br>19      |                |
| Skamania                                 | 46                | 2             |              |               | 1            |              | 1            | 1             | 11              | 11              | 15              | 4              |                |
| Snohomish<br>Edmonds                     | 1,995<br>239      | 54<br>4       | 3            | 16<br>1       | 46<br>7      | 45<br>4      | 63<br>5      | 157<br>24     | 292<br>47       | 446<br>51       | 518<br>51       | 355<br>45      |                |
| Everett<br>Lynnwood<br>Mountlake Terrace | 578<br>120<br>65  | 12<br>8<br>2  |              | <b>4</b><br>1 | - 6<br>6     | 13<br>3<br>1 | 14<br>7<br>8 | 37<br>8<br>8  | 65<br>25<br>15  | 121<br>21<br>14 | 175<br>29<br>8  | 129<br>12<br>3 |                |
| Spokane                                  | 2,895             | 68            | 15           | 24            | 62           | 58           | 75           | 200           | 398             | 607             | 771             | 617            |                |
| Spokane (city)<br>Stevens                | 2,031             | 39<br>7       | 11           | 16<br>3       | 37<br>6      | 37<br>9      | 35<br>3      | 132           | 266<br>17       | 445<br>35       | 563<br>50       | 450<br>36      |                |
| Thurston                                 | /43               | 14            | 8            | 5             | 18           | 18           | 16           | 47            | 108             | 151             | 211             | 147            |                |
| lacey<br>Olympia                         | 111<br>293        | 1<br>8        | 1            | 1             | 2<br>7       | 2<br>10      | 2<br>3       | 3<br>21       | 9<br>38         | 14<br>62        | 39<br>79        | 37<br>59       |                |
| Watik i akum                             | 22                |               |              |               | 7            |              |              |               | 3               | 1:              | /               | 7              |                |
| Walla Walla<br>Walla Walla (city)        | 468<br>303        | /<br>6        |              | 1<br>1        | 9<br>6       | 12<br>5      | 1<br>3       | 39<br>26      | 63<br>43        | 89<br>56        | 144<br>96       | 97<br>61       |                |
| Whatcom<br>Bellingham                    | 816<br>456        | 19<br>8       | 3<br>3       | 4<br>1        | 25<br>13     | 20<br>9      | 17<br>12     | 37<br>16      | 93<br>50        | 168<br>95       | 261<br>144      | 169<br>105     |                |
| Whitman<br>Pullman                       | 200<br>45         | 4<br>1        |              | 2             | 2<br>1       | 4<br>1       | 4            | 8<br>1        | 24<br>4         | 44<br>15        | 65<br>16        | 43<br>4        | -              |
| Yakima<br>Yakima (city)                  | 1,369<br>645      | 47<br>16      | 10<br>6      | 14<br>8       | 40<br>12     | 31<br>14     | 43<br>16     | 91<br>42      | 180<br>91       | 311<br>145      | 376<br>179      | 226<br>116     |                |

TABLE 20 Deaths with rates\* by selected causes by place of residence, washington state 1976

| DEATHS WIT                               | Dise               | SELECTED<br>eases<br>Heart | CAUSES BY<br>Malig<br>Neopl | inant                   |                  | vascular               | DN STATE 1976 | lerosic               |
|--|--------------------|----------------------------|-----------------------------|-------------------------|------------------|------------------------|---------------|-----------------------|
| County and City                          | Number             | Rate                       | Number                      | Rate                    | Number           | Rate                   | Number        | Rate                  |
| STATE TOTAL                              | 10,911             | 305.5                      | 6,165                       | 172.6                   | 3,132            | 87.7                   | 574           | 16.1                  |
| Adams                                    | 29                 | 211.5                      | 21                          | 153.2                   | 17               | 124.0                  | 2             | 14.6                  |
| Asutin                                   | 6/                 | 452.7                      | 37                          | 250.0                   | 21               | 141.9                  | 2             | 13.5                  |
| Benton<br>Pennewick<br>Richland          | 164<br>56<br>65    | 208.4<br>262.9<br>216.6    | 100<br>40<br>27             | 127.1<br>187.8<br>90.0  | 50<br>24<br>16   | 63.5<br>112.7<br>53.3  | 6<br>2<br>2   | 7.6<br>4.4<br>6.7     |
| Chelan<br>Wenatchee                      | 145<br>75          | 352.8<br>423.7             | 103<br>61                   | 250.6<br>344.6          | 62<br>31         | 150.8<br>175.1         | /<br>6        | 17.0<br>33.9          |
| Clallam<br>Port Angeles                  | 165<br>59          | 414.6<br>357.4             | 87<br>36                    | 218.6<br>218.1          | 48<br>28         | 120.6<br>169.6         | 4<br>1        | 10.0                  |
| Clark<br>Vancouver                       | 469<br>222         | 304.0<br>477.4             | 230<br>89                   | 149.1<br>191.4          | 97<br>50         | 62.9<br>107.5          | 30<br>16      | 19.4<br>34.4          |
| Columbia                                 | 29                 | 644.4                      | 13                          | 288.9                   | 4                | 88.9                   | 0             | -                     |
| Cowlitz<br>Kelso<br>Longview             | 247<br>54<br>111   | 345.0<br>514.3<br>375.6    | 128<br>29<br>55             | 178.8<br>276.2<br>186.1 | 60<br>10<br>33   | 83.8<br>95.2<br>111.7  | 4<br>2<br>0   | 5.6<br>19.0           |
| Douglas                                  | 54                 | 284.2                      | 32                          | 168.4                   | 15               | 78.9                   | 4             | 21.0                  |
| Ferry                                    | 7                  | 162.8                      | 6                           | 139.5                   | 1                | 23.2                   | 0             | -                     |
| Franklin<br>Pasco                        | 80<br>71           | 290.9<br>485.7             | 28<br>24                    | 101.8<br>164.2          | 28<br>20         | 101.8<br>136.8         | 3<br>2        | 10.9<br>13.7          |
| Garfield                                 | -13                | 448.3                      | 6                           | 206.9                   | 2                | 69.0                   | · 1           | 34.5                  |
| Grant<br>Moses Lake                      | 104<br>22          | 236.9<br>216.4             | 64<br>9                     | 145.8<br>88.5           | 26<br>5          | 59.2<br>49.2           | 4             | 9.1<br>               |
| Grays Harbor<br>Aberdeen<br>Hoquiam      | 254<br>88<br>40    | 419.8<br>216.1<br>383.0    | 125<br>41<br>22             | 206.6<br>100.7<br>210.6 | 66<br>24<br>13   | 109.1<br>58.9<br>124.5 | 9<br>4<br>2   | 14.9<br>9.8<br>19.1   |
| Island<br>Oak Harbor                     | 87<br>17           | 259.7<br>150.8             | 53<br>12                    | 158.2<br>106.5          | 21<br>4          | 62.7<br>35.5           | 1<br>1        | 3.0<br>8.9            |
| Jefferson                                | 53                 | 449.2                      | 31                          | 262.7                   | 9                | 76.3                   | 0             | -                     |
| King<br>Auburn                           | 3,390<br>75        | 293.3<br>331.8             | 1,987<br>32                 | 171.9<br>141.6          | 959<br>24        | 83.0<br>106.2          | 150           | 13.0                  |
| Bellevue<br>Kent                         | 117                | 174.6                      | 105                         | 156.7                   | 41<br>14         | 61.2                   | 3<br>4<br>2   | 13.3<br>6.0<br>11.4   |
| Kirkland<br>Mercer Island                | 53<br>36           | 351.0                      | 37<br>19                    | 245.0                   | 11               | 72.8                   | 53            | 33.1<br>14.4          |
| Redmond<br>Renton                        | 20<br>105          | 121.6                      | 24<br>52                    | 145.9<br>196.2          | 13<br>19         | 28.8<br>79.0<br>71.7   | 3<br>1<br>4   | 6.1<br>15.1           |
| Seattle                                  | 2,040              | 405.2                      | 1,146                       | 227.6                   | 603              | 119.8                  | 89            | 17.7                  |
| Kitsap<br>Bremerton                      | 394<br>148         | 332.2<br>390.5             | 214<br>69                   | 180.4<br>182.0          | 76<br>32         | 64.1<br>84.4           | 5<br>0        | 4.2<br>-              |
| Kittitas<br>Ellensburg                   | 76<br>38           | 298.0<br>287.9             | 33<br>14                    | 129.4<br>106.1          | 31<br>14         | 121.6<br>106.1         | 4<br>3        | 15.7<br>22.7          |
| Klickitat                                | 35                 | 265.2                      | 19                          | 143.9                   | 14               | 106.1                  | 2             | 15.2                  |
| Lewis<br>Centralia                       | 204<br>70          | 419.8<br>661.5             | 75<br>27                    | 154.3 255.2             | 62<br>20         | 127.6<br>189.0         | 9             | 18.9<br>18.9          |
| Lincoln                                  | 36                 | 378.9                      | 23                          | 242.1                   | 10               | 105.3                  | 4             | 42.1                  |
| Mason                                    | 87                 | 358.0                      | 58                          | 238.7                   | 22               | 90.5                   | 0             | -                     |
| Okanogan                                 | 98                 | 364.3                      | 57                          | 211.9                   | 32               | 119.0                  | 4             | 14.9                  |
| Pacific                                  | 83                 | 525.3                      | 35                          | 221.5                   | 19               | 120.2                  | 7             | 44.3                  |
| Pend Oreille                             | 26                 | 376.8                      | 18                          | 260.9                   | 5                | 72.5                   | ຸ້ 1          | 14.5                  |
| Pierce<br>Puyallup<br>Tacoma             | 1,255<br>70<br>633 | 298.3<br>451.6<br>404.5    | 719<br>39<br>354            | 170.9<br>251.6<br>226.2 | 368<br>21<br>216 | 87.5<br>135.5<br>138.0 | 78<br>5<br>36 | 18.5<br>32.2<br>23.0  |
| San Juan                                 | 21                 | 368.4                      | 14                          | 245.6                   | 10               | 175.4                  | 3             | 52.6                  |
| Skagit<br>Mount Vernon                   | 223<br>43          | 412.2                      | 113<br>29                   | 208.9<br>281.6          | 45<br>8          | 83.2<br>77.7           | 7             | 12.9<br>19 <b>.</b> 4 |
| Skamania                                 | 17                 | 293.1                      | 9                           | 155.2                   | 7                | 120.7                  | 0             | -                     |
| Snohomish<br>Edmonds                     | 707<br>89          | 261.8<br>355.4             | 404<br>51                   | 149.6<br>203.7          | 210<br>14        | 77.7                   | 59<br>7       | 21.8                  |
| Everett<br>Lynnwood<br>Mountlake Terrace | 214<br>31<br>19    | 407.6<br>153.8<br>115.8    | 106<br>32<br>10             | 201.9<br>158.8<br>61.0  | 62<br>12         | 118.1<br>59.6<br>67.1  | 27<br>2<br>2  | 51.4<br>9.9<br>12.2   |
| Spokane<br>Spokane (city)                | 960<br>705         | 319.4<br>404.0             | 577<br>383                  | 191.9<br>219.5          | 300<br>213       | 99.8<br>122.1          | 94<br>65      | 31.3<br>37.2          |
| Stevens                                  | 48                 | 209.6                      | 36                          | 157.2                   | 19               | 83.0                   | 5             | 21.8                  |
| Thurston<br>Lacey<br>Olympia             | 285<br>45<br>101   | 302.2<br>379.4<br>396.4    | 150<br>20<br>59             | 159.1<br>168.6<br>231.6 | 74<br>14<br>32   | 78.5<br>118.0<br>125.6 | 14<br>2<br>4  | 14.8<br>16.9<br>15.7  |
| Wahkiakum                                | 15                 | 407.4                      | 1                           | 27.2                    | 0                | -                      | 1             | 27.2                  |
| Walla Walla<br>Walla Walla (city)        | 143<br>105         | 332.6<br>440.4             | 100<br>65                   | 232.6<br>272.6          | 71<br>35         | 165.1<br>146.8         | 6<br>5        | 14.0<br>21.0          |
| Whatcom<br>Bellingham                    | 318<br>180         | 353.3<br>427.6             | 164<br>93                   | 182.2<br>220.9          | 90<br>47         | 100.0<br>111.6         | 22<br>16      | 24.4<br>38.0          |
| Whitman<br>Pullman                       | 70<br>19           | 172.8<br>80.8              | 34<br>8                     | 84.0<br>34.0            | 21<br>3          | 51.8<br>12.8           | 2<br>0        | 4.9                   |
| Yakima<br>Yakima (city)                  | 453<br>208         | 295.5.<br>423.6            | 261<br>133                  | 170.2<br>270.9          | 160<br>84        | 104.4<br>171.1         | 20<br>11      | 13.0<br>22.4          |
|  |                    |                            |                             |                         |                  |                        |               |                       |

\*Rate per 100,000 estimated population

;

### DEATHS WITH RATES\* BY SELECTED CAUSES BY PLACE OF RESIDENCE, WASHINGTON STATE 1976

| DEATHS MI                                      | Influer         |                      |                  |                            |                            |                   | Certain                       | Causes                    |  |
|--|-----------------|----------------------|------------------|----------------------------|----------------------------|-------------------|-------------------------------|---------------------------|--|
| County and City                                | Pneur<br>Number | nonia<br>Rate        |                  | betes<br>litus<br>Rate     | Conge<br>Malform<br>Number |                   | of Morta<br>Early I<br>Number | lity in<br>nfancy<br>Rate |  |
| STATE TOTAL                                    | 1,255           | 35.1                 | 486              | 13.6                       | 214                        | 6.0               | 340                           | 9.5                       |  |
| Adams  | 4               | 29.2                 | 0                | -                          | 0                          | -                 | 2                             | 14.6                      |  |
| Asotin   | 5               | 33.8                 | 4                | 27.0                       | 2                          | 13.5              | 0                             | -                         |  |
| Benton<br>Kennewick<br>Richland                | 10<br>1<br>1    | 12.7<br>4.7<br>3.3   | 11<br>5<br>5     | 14.0<br>23.5<br>16.7       | 6<br>0<br>4                | 7.6<br>           | 4<br>2<br>1                   | 5.1<br>9.4<br>3.3         |  |
| Chelan<br>Wenatchee                            | 14<br>5         | 34.1<br>28.2         | 6<br>4           | 14.6<br>22.6               | 3<br>1                     | 7.3<br>5.6        | 5<br>5                        | 12.2 28.2                 |  |
| Clallam<br>Port Angeles                        | 26<br>7         | 65.3<br>42.4         | 5<br>1           | 12.6<br>6.1                | 2<br>1                     | 5.0<br>6.1        | 2<br>1                        | 5.0<br>6.1                |  |
| Clark<br>Vancouver                             | 39<br>21        | 25.3<br>45.2         | 9<br>6           | 5.8<br>12.9                | 5<br>1                     | 3.2<br>2.2        | 12<br>7                       | 7.8<br>15.1               |  |
| Columbia                                       | 4               | 88.9                 | 3                | 66.7                       | 0                          | -                 | 1                             | 22.2                      |  |
| Cowlitz<br>Kelso<br>- Longview                 | 14<br>4<br>8    | 19.6<br>38.1<br>27.1 | 15<br>2<br>7     | 20.9<br>19.0<br>23.7       | 6<br>1<br>2                | 8.4<br>9.5<br>6.8 | 9<br>0<br>6                   | 12.6                      |  |
| Douglas  | 4               | 21.1                 | 0                | -                          | 1                          | 5.3               | 0                             | -                         |  |
| Ferry  | 0               | -                    | 0                | - '                        | 3                          | 69.8              | 1                             | 23.2                      |  |
| Franklin<br>Pasco                              | 6<br>3          | 21.8<br>20.5         | 4<br>3           | 14.5<br>20.5               | 2                          | 7.3<br>13.7       | 9<br>5                        | 32.7<br>34.2              |  |
| Garfield                                       | 2               | 69.0                 | 0                | -                          | 0                          | _                 | 5                             | -                         |  |
| Grant<br>Moses Lake                            | 6<br>3          | 13.7<br>29.5         | 9<br>5           | 20.5<br>49.2               | 5<br>3                     | 11.4<br>29.5      | 3<br>3                        | 6.8<br>29.5               |  |
| Grays Harbor<br>Aberdeen<br>Hoguiam            | 15<br>4<br>3    | 24.8<br>9.8<br>28.7  | 15<br>8<br>1     | 24.8<br>19.6<br>9.6        | 2<br>2<br>0                | 3.3<br>4.9        | 11<br>4<br>3                  | 18.2<br>9.8<br>28.7       |  |
| Island<br>Oak Harbor                           | 15<br>2         | 44.8<br>17.7         | 1<br>1           | 3.0<br>8.9                 | 3<br>1                     | 9.0<br>8.9        | 7<br>2                        | 20.9                      |  |
| Jefferson                                      | 2               | 17.0                 | 5                | 42.4                       | 0                          | -                 | 0                             | -                         |  |
| King<br>Auburn                                 | 469<br>5        | 40.6                 | 152              | 13.2<br>22.1               | 48<br>2                    | 4.2<br>8.8        | 102<br>3                      | 8.8<br>13.3               |  |
| Bellevue<br>Kent                               | 18<br>1         | 26.9<br>5.7          | . 5<br>5<br>2    | 7.5<br>11.4                | 2                          | 3.0               | 4                             | 6.0<br>11.4               |  |
| Kirkland<br>Mercer Island                      | 16              | 106.0<br>19.2        | 2<br>3<br>2<br>2 | 19.9<br>9.6                | 1<br>0                     | 6.6               | 2<br>3<br>0                   | 19.9                      |  |
| Redmond<br>Renton<br>Seattle                   | 4<br>17<br>282  | 24.3<br>64.2<br>56.0 | 2<br>6<br>89     | 12.2<br>22.6<br>17.7       | 1<br>1<br>16               | 6.1<br>3.8<br>3.2 | 3<br>8<br>43                  | 18.2<br>30.2<br>8.5       |  |
| Kitsap<br>Bremerton                            | 40<br>19        | 33.7<br>50.1         | 16<br>• 2        | 13.5<br>5.3                | 7<br>3                     | 5.9<br>7.9        | 12<br>5                       | 10.1<br>13.2              |  |
| Kittitas<br>Ellensburg                         | 13<br>7         | 51.0<br>53.0         | 2<br>0           | 7.8                        | 1                          | 3.9<br>7.6        | 1<br>0                        | 3.9                       |  |
| Klickitat                                      | 8               | 60.6                 | 0                | -                          | 0                          | -                 | 6                             | 45.4                      |  |
| Lewis<br>Centralia                             | 29<br>15        | 59.7<br>141.8        | 21<br>9          | 43.2<br>85.1               | 6<br>2                     | 12.3<br>18.9      | 6<br>1                        | 12.3<br>9.4               |  |
| Lincoln  | 5               | 52.6                 | 2                | 21.1                       | 1                          | 10.5              | 2                             | 21.1                      |  |
| Mason  | 6               | 24.7                 | - 1              | 4.1                        | 1                          | 4.1               | 2                             | 8.2                       |  |
| Okanogan<br>Pacific                            | . 9             | 33.4                 | 3                | 11.2                       | 4                          | 14.9              | 4                             | 14.9                      |  |
| Pend Oreille                                   | 10<br>2         | 63.3<br>29.0         | 6<br>2           | 38.0<br>29.0               | 1<br>2                     | 6.3               | 0                             | -                         |  |
| Pierce   | 94              | 22.3                 | 43               | 10.2                       | 36                         | 29.0<br>8.6       | 0<br>44                       | -<br>10.4                 |  |
| Puyallup<br>Tacoma                             | 4<br>56         | 25.8<br>35.8         | 3<br>24          | 19.4<br>15.3               | 1<br>16                    | 6.4<br>10.2       | 6<br>17                       | 38.7<br>10.7              |  |
| San Juan                                       | 3               | 52.6                 | 1                | 17.5                       | 0                          | -                 | 0                             | -                         |  |
| Skagit<br>Mount Vernon<br>Skamania             | 17<br>5<br>0    | 31.4<br>48.5<br>-    | 11<br>2          | 20.3<br>19.4               | 6<br>1                     | 11.1<br>9.7       | 1<br>0                        | 1.8                       |  |
| Snohomish                                      | 70              | -<br>25.9            | 2<br>22          | 34.5                       | 2                          | 34.5              | 0                             | -                         |  |
| Edmonds<br>Everett<br>Lynnwood                 | 9<br>14<br>4    | 35.9<br>26.7<br>19.8 | 3<br>9<br>1      | 8.1<br>12.0<br>17.1<br>5.0 | 13<br>0<br>2<br>2          | 4.8<br>3.8<br>9.9 | 23<br>2<br>3<br>5             | 8.5<br>8.0<br>5.7<br>24.8 |  |
| Mountlake Terrace<br>Spokane<br>Spokane (city) | 4<br>114<br>84  | 24.4<br>37.9<br>48.1 | 1<br>48<br>31    | 6.1<br>16.0                | 0<br>16                    | -<br>5.3          | 1 26                          | 6.1<br>8.6                |  |
| Stevens  | 15              | 40.1<br>65.5         | 31               | 17.8<br>13.1               | 11                         | 6.3<br>-          | 14<br>5                       | 8.0                       |  |
| Thurston                                       | 31              | 32.9                 | 18               | 19.1                       | 7                          | -<br>7.4          | 5<br>6                        | 21.8<br>6.4               |  |
| Lacey<br>Olympia                               | 7<br>18         | 59.0<br>70.6         | 3<br>10          | 25.3<br>39.2               | 1<br>3                     | 8.4<br>11.8       | 1                             | 8.4<br>7.8                |  |
| Wahkiakum                                      | 0               | -                    | 0                | -                          | 0                          | -                 | 0                             | -                         |  |
| Walla Walla<br>Walla Walla (city)              | 32<br>21        | 74.4<br>88.1         | 11<br>4          | 25.6<br>16.8               | 2<br>1                     | 4.6<br>4.2        | 3<br>3                        | 7.0<br>12.6               |  |
| Whatcom<br>Bellingham<br>Whitman               | 32<br>12        | 35.6<br>28.5         | 86               | 8.9<br>14.2                | 6<br>3                     | 6.7<br>7.1        | 7<br>4                        | 7.8<br>9.5                |  |
| Whitman<br>Pullman                             | 20<br>4         | 49.4                 | 3<br>0           | 7.4                        | 2                          | 4.9<br>4.2        | 2<br>1                        | 4.9<br>4.2                |  |
| Yakima<br>Yakima (city)                        | 70<br>29        | 45.7<br>59.1         | 24<br>14         | 15.6<br>28.5               | 13<br>6                    | 8.5<br>12.2       | 22<br>8                       | 14.4<br>16.3              |  |

۳.

þ

and the second

\*Rates per 100.000 estimated population

### DEATHS WITH RATES\* BY SELECTED CAUSES BY PLACE OF RESIDENCE, WASHINGTON STATE 1976

| County and City                           | Emph             | chitis,<br>aysema<br>isthma<br>Rate | A1c<br>Numbe | oholism<br>r Rate |             | Note, Washington's<br>Nithout Mention<br>of Alcoholism | Total                       | Chroni<br>Unspec<br>Nephr | ified<br>itis   |
|---|------------------|-------------------------------------|--------------|-------------------|-------------|--|-----------------------------|---------------------------|-----------------|
| STATE FUTAL                               | 450              |                                     | 94           | 2.6               | 239         | Number   | Number Rate                 | Number                    | Rate            |
| Adams                                     | 3                |                                     | 0            | -                 | 0           | 269  | 508 14.2                    | . 72                      | 2.0             |
| Asotin                                    | 1                |                                     | 0            | -                 | 2           | 0  | 0 -                         | 0                         | -               |
| Benton                                    | 10               |                                     | 1            | 1.3               | 3           | 0  | 2 13.5                      | 0                         | •               |
| Kennewick<br>Richland                     | 4                | 18.8                                | i<br>O       | 4.7               | 3<br>1<br>1 | 6<br>2<br>3  | 9 11.4<br>3 14.1<br>4 13.3  | 1<br>0<br>1               | 1.3<br>-<br>3.3 |
| Chelan<br>Wenatchee                       | 9<br>3           | 21.9<br>16.9                        | 1<br>0       | 2.4               | 3<br>3      | 3<br>1   | 6 14.6<br>4 22.6            | 0                         | -               |
| Clallam<br>Port Angeles                   | 9<br>3           |                                     | 3<br>0       | 7.5               | 2<br>0      | 3<br>3   | 5 12.6<br>3 18.2            | 1                         | 2.5<br>6.0      |
| Clark<br>Vancouver                        | 25<br>12         | 16.2<br>25.8                        | 10<br>5      | 6.5<br>10.8       | 9<br>5      | 15<br>9  | 24 15.6<br>14 30.1          | 1                         | 0.6<br>2.2      |
| Columbia                                  | 0                | -                                   | 0            | -                 | 0           | 0  | 0 -                         | 0                         | -               |
| Cowlitz<br>Kelso<br>Longview              | 13<br>1<br>6     | 18.2<br>9.5<br>20.3                 | 4<br>0<br>3  | 5.6<br>10.2       | 4<br>1<br>0 | 5 0  | 9 12.6<br>1 9.5             | 0                         | -               |
| Douglas                                   | 3                | 15.8                                | 0            | -                 | 0           | 2<br>0   | 2 6.8                       | 0                         | -               |
| Ferry                                     | 1                | 23.2                                | 0            | _                 | 0           |  | 0 -                         | 0                         | -               |
| Franklin                                  | 8                | 29.1                                | .0           | -                 | 0           | 0<br>2   | 0 -<br>2 7.3                | 0                         | -               |
| Pasco                                     | 1                | 47.9                                | Ō            | -                 | ŏ           | 2  | 2 7.3<br>2 13.7             | 0                         | -               |
| Garfield                                  | 2                | 69.0                                | 0            | -                 | 0           | 0  | 0 -                         | 0                         | -               |
| Grant<br>Noses Lake                       | 5<br>1           | 11.4<br>9.9                         | 0            | -                 | 3<br>1      | 6<br>3   | 9 20.5<br>4 39.4            | ŀ                         | 2.3<br>9.9      |
| Grays Harbor<br>Aberdeen                  | 4                | 6.6<br>-                            | 2<br>1       | 3.3               | 8<br>4      | 5<br>2   | 13 21.5                     | 0                         | -               |
| Koquiam<br>Island                         | 1                | 9.6<br>9.0                          | 0<br>0       | -                 | 0           | 1  | 6 14.7<br>1 9.6             | 0                         | :               |
| Oak Harbor                                | ō                | -                                   | ŏ            | -                 | 2<br>1      | 1<br>0   | 3 9.0<br>1 8.8              | 1<br>0                    | 3.0             |
| Jefferson                                 | 5                | 42.4                                | 0            | -                 | 1           | 1  | 2 16.9                      | 0                         | -               |
| King<br>Auburn                            | 129<br>1         | 11.2                                | 22<br>2      | 1.9<br>8.8        | 78          | 114  | 192 16.6                    | 20                        | 1.8             |
| Bellevue<br>Kent                          | 2                | 3.0                                 | ĩ            | 1.5               | 0           | 2  | 3 13.3<br>0 -               | 0<br>1                    | 1.5             |
| Kirkland<br>Mercer Island                 | 4                | 26.5<br>9.6                         | ŏ            | -                 | 2           | 0<br>1   | 2 11.4<br>3 19.9            | 0                         | 2               |
| Redmond                                   | 02               | 7.5                                 | 0            | -                 | 0           | 2  | 2 9.6<br>2 12.2             | 0                         | -               |
| Seattle                                   | 79               | 15.7                                | 0<br>13      | 2.6               | 3<br>58     | 0<br>90  | 3 11.3<br>148 29.4          |                           | 3.8             |
| Kitsap<br>Bremerton                       | 8<br>4           | 6.7<br>10.6                         | 1<br>0       | 0.8<br>-          | 7<br>2      | 11<br>8  | 18 15.2<br>10 26.4          | 1<br>0                    | 0.8             |
| kittitas<br>Ellensburg                    | 1<br>0           | 3.9<br>-                            | 0<br>0       | :                 | 1<br>0      | 3  | 4 15.7<br>1 7.6             | 0                         | -               |
| Klickitat                                 | 1                | 7.6                                 | 1            | 7.6               | 2           | 1  | 3 22.7                      | 0                         | -               |
| Lewis<br>Centralia                        | 9<br>5           | 18.5<br>47.2                        | 1<br>0       | 2.0               | 5<br>1      | <b>4</b><br>2  | 9 18.5<br>3 28.4            | 3<br>2                    | 6.2<br>18.9     |
| Lincoln                                   | I                | 10.5                                | 0            | •                 | · 1         | 0  | 1 10.5                      | 0                         | -               |
| Mason                                     | 4                | 16.5                                | 2            | 8.2               | 2           | · 1  | 3 12.3                      | ſ                         | 4.1             |
| Okanogan                                  | 5                | 18.6                                | 1            | 3.7               | 5           | 4  | 9 33.4                      | 1                         | 3.7             |
| Pacific                                   | 4                | 25.3                                | 1            | 6.3               | 3           | 0  | 3 19.0                      |                           |                 |
| Pend Oreille                              | 5                | 72.5                                | 0            | -                 | 0           | 0  | 0 -                         | 0                         | -               |
| Pierce<br>Puyallup                        | 38<br>1          | 9.0<br>6.4                          | 16<br>0      | 3.8               | 40<br>1     | 12<br>0  | 52 12.4<br>1 6-4            | 12                        | 2.9             |
| Tacoma                                    | 23               | 14.7                                | 9            | 5.8               | 24          | 7  | 1 6.4<br>31 19.8            | 1                         | 6.4<br>4.5      |
| San Juan                                  | 1                | 17.5                                | 0            | -                 | 0           | 0  | 0 -                         | 0                         | -               |
| Skagit<br>Hount Vernon                    | 5<br>1           | 9.2<br>9.7                          | 1            | 1.8<br>-          | 4           | 6<br>0   | 10 18.5<br>1 9.7            | 2                         | 3.7<br>9.7      |
| Skamania                                  | 1                | 17.2                                | 0            | -                 | 0           | 0  | 0 -                         | 0                         | -               |
| Snohomish<br>Edmonds                      | 35<br>3          | 13.0                                | 8<br>1       | 3.0<br>4.0        | 11<br>0     | 20<br>3  | 31 11.5<br>3 12.0           | 5<br>0                    | 1.8             |
| Everett<br>Lynnwood                       | 10               | 19.0<br>19.9                        | 2            | 3.8               | 2           | 4  | 6 11.4<br>1 5.0             | Ö                         | -               |
| Mountlake Terrace                         | Ó                | -                                   | ĩ            | 6.1               | 1           | 1  | 2 12.2                      | Ŭ<br>Ŭ                    | -               |
| Spokane<br>Spokane (city)                 | 54<br>36         | 18.0<br>20.6                        | 5<br>4       | 1.7<br>2.3        | 22<br>19    | 29<br>21   | 51 1 <u>7.</u> 0<br>40 22.9 | 10<br>8                   | 3.3<br>4.6      |
| Stevens                                   | .1               | 4.4                                 | 0            | -                 | 0           | 0  | 0 -                         | 3                         | 13.1            |
| Thurston<br>Lacey<br>Olympia              | 3<br>2<br>1      | 3.2<br>16.9<br>3.9                  | 2<br>0<br>0  | 2.1               | 4<br>2<br>2 | 2<br>0<br>1  | 6 6.4<br>2 16.9<br>3 11.8   | 0                         | :               |
| Wahkiakum                                 | 0                | -                                   | 0            | -                 | -<br>0      | 0  | 0 -                         | 0                         | -               |
| Walla Walla<br>Walla Walla (city)         | 2                | 4.6<br>8.4                          | 2<br>1       | 4.6<br>4.2        | 2 2         | t<br>1   | 3 7.0<br>3 12.6             | 0                         | :               |
| Whatcom<br>Bellingham                     | 12<br>7          | 13.3                                | 4            | 4.4               | 5           | 6  | 11 12.2<br>7 16.6           | 5<br>3                    | 5.6             |
| Whitman<br>Pullman                        | 3                | 7.4<br>4.2                          | 2            | 4.9               | 1           | 0  | 1 2.5<br>1 4.2              | 3<br>1<br>0               | 7.1<br>2.5      |
| Yakima<br>Yakima (city)                   | 27               | 17.6                                | 4            | 2.6               | 9           | 8  | 17 11.1                     | 0                         | -               |
| Yakima (city)<br>*Rate per 100,000 estima | 19<br>ted popula | 38.7<br>ation.                      | 0            | -                 | 4           | 3  | 7 14.2                      | . 1                       | 2.0             |
|   |                  |                                     |              |                   |             |  |                             |                           |                 |

6

TABLE 23

### DEATHS BY CERTAIN INFECTIVE AND PARASITIC DISEASES BY PLACE OF RESIDENCE, WASHINGTON STATE 1976

| County and City                                | Iotal             | Tuberculosis<br>All Forms | Septicaemia<br>and<br>Pyemia | All Other<br>Causes |           |
|--|-------------------|---------------------------|------------------------------|---------------------|-----------|
| TATE TOTAL                                     | 219               | 43                        | 62                           | 114                 |           |
| dams   | 0                 |                           |                              |                     |           |
| sotin  | 1.                |                           | ı                            |                     |           |
| Senton<br>Kennewick<br>Richland                | 1<br>1<br>0       |                           | 1<br>1                       |                     |           |
| Chelan<br>Wenatchee                            | 2<br>1            | 2<br>1                    |                              |                     |           |
| Port Angeles                                   | 2<br>1            | 1                         |                              | 1                   |           |
| lark<br>Vancouver                              | 4<br>2            | 2<br>2                    |                              | 2                   |           |
| olumbia  | 0                 |                           |                              |                     |           |
| owlitz<br>Kelso<br>Longview                    | 7<br>2<br>2       | 1                         | 2<br>1                       | 4<br>1<br>1         |           |
| louglas  | 0                 |                           |                              |                     |           |
| Ferry  | 0                 |                           |                              |                     |           |
| ranklin  | 2                 |                           |                              | 2                   | •         |
| Pasco<br>Garfield                              | 0                 |                           |                              |                     |           |
| Grant<br>Moses Lake                            | 1<br>0            |                           |                              | 1.                  |           |
| Grays Harbor<br>Aberdeen<br>Hoquiam            | 5<br>1<br>1       | ו<br>ו                    | 1                            | 3<br>1              |           |
| Island<br>Oak Harbor                           | 0<br>0            |                           |                              |                     |           |
| Jefferson                                      | 0                 |                           |                              |                     |           |
| King<br>Auburn                                 | 87<br>1           | 18                        | 29                           | 40<br>1             |           |
| Bellevue<br>Kent                               | 1                 |                           | 1                            | i                   |           |
| Kirkland<br>Mercer Island                      | 0                 |                           |                              |                     |           |
| Redmond<br>Renton<br>Seattle                   | 0<br>4<br>66      | 1<br>16                   | 2<br>23                      | 1<br>27             |           |
| Kitsap<br>Bremerton                            | 9<br>5            |                           | 5<br>3                       | 4<br>2              |           |
| Kittitas<br>Ellensburg                         | 1<br>1            |                           |                              | 1<br>1              |           |
| Klickitat                                      | ١                 |                           |                              | I                   |           |
| Lewis<br>Centralia                             | 4<br>3            | 2 2                       | 1                            | 1                   |           |
| Lincoln  | 0                 |                           |                              |                     |           |
| Mason  | 1                 | 1                         |                              |                     | 4 1.<br>C |
| Okanogan                                       | 1                 |                           | 1                            |                     |           |
| Pacific  | 2                 | _                         |                              | 2                   |           |
| Pend Oreille                                   | 1                 | 1                         |                              | •                   |           |
| Pierce<br>Puyallup<br>Tacoma                   | 14<br>1<br>7      |                           | <b>4</b><br>1                | 10<br>7             |           |
| San Juan                                       | 0                 |                           |                              |                     |           |
| Skagit<br>Mount Vernon                         | 4<br>2            |                           | 1                            | 3<br>2              |           |
| Skamania                                       | 0                 |                           |                              | -                   |           |
| Snohomish<br>Edmonds<br>Everett<br>Lynnwood    | 13<br>1<br>5<br>0 | 2<br>1                    | 2                            | 9<br>1<br>4         |           |
| Mountlake Terrace<br>Spokane<br>Spokane (city) | 0<br>28<br>23     | 7<br>7                    | 7<br>6                       | 14<br>10            |           |
| Stevens  | 4                 | 1                         | 1                            | 2                   |           |
| Thurston<br>Lacey                              | 6<br>2            | 1                         | 3<br>2                       | 2                   |           |
| Olympia  | 1                 |                           | 1                            |                     |           |
| Wahkiakum<br>Walla Walla<br>Walla Walla (city) | 0<br>2<br>1       |                           |                              | 2                   |           |
| Whatcom<br>Bellingham                          | 52                |                           | 1                            | 4                   | •         |
| Whitman<br>Pullman                             | 2                 | 1                         |                              | 1.                  | •         |
| Fut (Man                                       |                   |                           |                              |                     |           |

DEATHS WITH RATES\* BY EXTERNAL CAUSES BY PLACE OF RESIDENCE, WASHINGTON STATE 1976

| Lounty and City                   | All Acc<br>Number | idents<br>Rate       | Motor V<br>Number | ehic1e<br>Rate       | Fal<br>Number | ls<br>Rate         | Drown<br>Number | ing<br>Rate        | lir<br>Number | s<br>Rate          | All D<br>Accide<br>Number | ents                |
|-----------------------------------|-------------------|----------------------|-------------------|----------------------|---------------|--------------------|-----------------|--------------------|---------------|--------------------|---------------------------|---------------------|
| STATE TOTAL                       | 1,808             | 50.6                 | 870               | 24.4                 | 253           | 7.1                | 169             | 4.7                | 99            | 2.8                | 417                       | н.7                 |
| Adams                             | 17                | 124.0                | 10                | 72.9                 | 1             | 7.3                | 1               | 7.3                | 0             |                    | 5                         | 36.5                |
| Asot in                           | 12                | 81.1                 | 6                 | 40.5                 | 3             | 20.3               | 0               | -                  | 0             | -                  | 3                         | 20.3                |
| Benton<br>Kennewick<br>Richłand   | 42<br>21<br>9     | 53.4<br>98.6<br>30.0 | 32<br>19<br>7     | 40.6<br>89.2<br>23.3 | 2<br>0<br>2   | 2.5<br>6.7         | 5<br>1<br>0     | 6.4<br>4.7         | 0<br>0<br>0   | -                  | 3<br>1<br>0               | 3.8<br>4.7          |
| Chelan<br>Wenatchee               | 22<br>11          | 53.5                 | 14<br>6           | 34.1<br>33.9         | 2<br>2        | 4.9<br>11.3        | 2<br>1          | 4.9<br>5.6         | 0             | Ξ                  | 4<br>2                    | 9.7<br>11.3         |
| Clallam<br>Port Angeles           | <b>29</b><br>5    | 72.9<br>30.3         | 16<br>2           | 40.2                 | 1<br>0        | 2.5                | 3<br>1          | 7.5<br>6.1         | 0<br>0        | Ξ                  | 9                         | 22.6                |
| Clark<br>Vancouver                | 65<br>22          | 42.1<br>47.3         | 33<br>8           | 21.4<br>17.2         | 9<br>6        | 5.8<br>12.9        | 4<br>2          | 2.6<br>4.3         | 2             | 1.3                | 17<br>6                   | 11.0<br>12.9        |
| Columbia                          | 3                 | 66.7                 | 3                 | 66.7                 | 0             | -                  | 0               | -                  | 0             | -                  | 0                         | -                   |
| Cowlitz<br>Kelso<br>Longview      | 29<br>8<br>7      | 40.5<br>76.2<br>23.7 | 13<br>5<br>0      | 18.2<br>47.6         | 4<br>1<br>3   | 5.6<br>9.5<br>10.2 | 5<br>2<br>1     | 7.0<br>19.0<br>3.4 | 1<br>0<br>1   | 1.4<br>3.4         | 6<br>0<br>2               | 8.4<br>6.8          |
| Douglas                           | 8                 | 42.1                 | 5                 | 26.3                 | . 1           | 5.3                | 1               | 5.3                | 0             | -                  | 1                         | 5.3                 |
| Ferry                             | 6                 | 139.5                | 1                 | 23.2                 | ı             | 23.2               | 0               | -                  | 0             | -                  | 4                         | 93.0                |
| Franklin<br>Pasco                 | 38<br>23          | 138.2<br>157.3       | 26<br>14          | 94.5<br>95.8         | 2<br>2        | 7.3<br>13.7        | 2<br>2          | 7.3<br>13.7        | 0             | :                  | 8<br>5                    | 29.1<br>34.2        |
| Garfield                          | 1                 | 34.5                 | 0                 | -                    | 1             | 34.5               | 0               | -                  | 0             | -                  | . 0                       | -                   |
| Grant<br>Moses Lake               | 39<br>13          | 88.8<br>127.9        | 22<br>9           | 50.1<br>88.5         | 5<br>1        | 11.4<br>9.8        | 1<br>0          | 2.3                | 1<br>1        | -2.3<br>9.8        | - 10                      | 22.8<br>19.7        |
| Grays Harbor<br>Aberdeen          | 47<br>17          | 77.7<br>41.7         | . 14              | 23.1<br>9.8          | 6<br>1        | 9.9<br>2.4         | 6<br>1          | 9.9<br>2.4         | /<br>6        | 11.6               | 14<br>5                   | 23.1                |
| lloquiam<br>Island                | 4<br>21           | 38.3<br>62.7         | 2<br>12           | 19.1<br>35.8         | U<br>0        | -                  | 0<br>0          | :                  | 1<br>0        | 9.6<br>-           | 1<br>9                    | 9.6<br>26.9         |
| Oak Harbor                        | 4                 | 35.5                 | 1                 | 8.9                  | 0             | -                  | 0               | -                  | 0             | -                  | 3                         | 26.6                |
| Jefferson                         | 8                 | 67.8                 | 8                 | 67.8                 | 0             | -                  | 0               | -                  | 0             | -                  | 0                         | -                   |
| King<br>Auburn                    | 463<br>11<br>21   | 40.1<br>48.7<br>31.3 | 177<br>5<br>7     | 15.3<br>22.1<br>10.4 | 93<br>1       | 8.0<br>4.4<br>9.0  | 50<br>2<br>4    | 4.3                | 28<br>1<br>1  | 2.4                | 115                       | 10.0                |
| Bellevue<br>Kent<br>Kirkland      | 11                | 62.8<br>19.9         | 6<br>2            | 34.3                 | 6<br>1<br>0   | 5.7                | 2               | 6.0<br>11.4        | 0             | 1.5                | 3<br>2<br>1               | 4.5                 |
| Mercer Island<br>Redmond          | 9<br>3            | 43.3                 | 32                | 14.4                 | 20            | 9.6                | 2               | 9.6                | 0             | -                  | 2                         | 6.6<br>9.6          |
| Renton<br>Seattle                 | 16<br>246         | 60.4<br>48.8         | . 9<br>75         | 34.0                 | 0<br>65       | 12.9               | 3<br>21         | 6.1<br>11.3<br>4.2 | 0<br>20       | -<br>4.0           | 4                         | 15.1<br>12.9        |
| Kitsap                            | 55                | 46.4                 | 22                | 18.5                 | 2             | 1.7                | 10              | 8.4                | 6             | 5.1                | 15                        | 12.6                |
| Bremerton                         | 19<br>11          | 50.1<br>43.1         | -7<br>8           | 18.5<br>31.4         | i<br>o        | 2.6                | .ŭ<br>4<br>0    | 10.6               | 2             | 5.3                | 15<br>2                   | 13.2<br>7.8         |
| Ellensburg                        | 5                 | 37.9                 | 3                 | 22.7                 | 0             | -                  | Ó               | -                  | Î             | 7.6                | 1                         | 7.6                 |
| Klickitat                         | 15                | 113.6<br>80.2        | 11                | 83.3                 | 1             | 7.6                | 1               | 7.6                | 0<br>1        | -                  | 2                         | 15.2                |
| Lewis<br>Centralia                | 39<br>7           | 66.2                 | 22<br>3           | 45.3<br>28.4         | 6<br>2        | 12.3<br>18.9       | 3<br>0          | 6.2                | ŏ             | 2.1                | 2                         | 14.4<br>18.9        |
| Lincoln                           | 11                | 115.8                | 6                 | 63.2                 | ſ             | 10.5               | 0               | -                  | 1             | 10.5               | 3                         | 31.6                |
| Mason                             | 16                | 65.8                 | 12                | 49.4                 | 2             | 8.2                | . 0             | -                  | 2             | 8.2                | 0                         | -                   |
| Okanogan                          | 34                | 126.4                | 24                | 89.2                 | 0             | -                  | 0               | -                  | 4             | 14.9               | 6                         | 22.3                |
| Pacific                           | 14                | 88.6                 | . 8               | 50.6                 | 2             | 12.6               | 2               | 12.6               | 0             | ι -                | 2                         | 12.6                |
| Pend Oreille                      | 4                 | 58.0                 | 2                 | 29.0                 | 1             | 14.5               | 1<br>24         | 14.5<br>5.7        | 0<br>14       | -<br>3.3           | 0<br>70                   | -<br>16.6           |
| Pierce<br>Puyallup<br>Tacoma      | ·227<br>7<br>94   | 54.0<br>45.2<br>60.1 | 86<br>2<br>31     | 20.4<br>12.9<br>19.8 | 33<br>1<br>18 | 7.8<br>6.4<br>11.5 | 0<br>11         | 7.0                | 05            | 3.2                | 4<br>29                   | 25.8                |
| San Juan                          | 4                 | 70.2                 | 1                 | 17.5                 | 2             | 35.1               | 0               | -                  | 1             | 17.5               | 0                         |                     |
| Skagit<br>Mount Vernon            | 26<br>4           | 48.1<br>38.8         | 14<br>1           | 25.9<br>9.7          | 4<br>1        | 7.4<br>9.7         | 3<br>0          | 5.5                | 1             | 1.8<br>9.7         | 4                         | 7.4                 |
| Skamania                          | 2                 | 34.5                 | 0                 | -                    | 0             | -                  | 0               | -                  | 1             | 17.2               | 1                         | 17.2                |
| Snohomish                         | 108               | 40.0                 | 51                | 18.9                 | 9             | 3.3                | .18             | 6.7                | 6             | 2.2                | 24                        | 8.9                 |
| Edmonds<br>Everett                | 9<br>26           | 35.9<br>49.5         | 2<br>10           | 8.0<br>19.0          | 1             | 4.0<br>3.8         | 3               | 12.0               | 0<br>4        | -<br>7.6           | 3<br>6                    | 12.0<br>11.4        |
| Lynnwood<br>Mountlake Terrace     | 8<br>5            | 39.7<br>30.5         | 6<br>1            | 29.8<br>6.1          | 0<br>0        | 2                  | 1               | 5.0<br>6.1         | 0             | -                  | 1                         | 5.0<br>18.3         |
| Spokane<br>Spokane (city)         | 154<br>104        | 51.2<br>59.6         | 76<br>47          | 25.3<br>26.9         | 33<br>23      | 11.0<br>13.2       | 10<br>7         | 3.3<br>4.0         | 10<br>9       | 3 <u>.3</u><br>5.2 | 25<br>18                  | 8.3<br>10.3         |
| Stevens                           | · 17              | 74.2                 | 7                 | 30_6                 | 1             | 4.4                | 1               | 4.4                | 4             | 17.5               | . 4                       | 17.5                |
| Thurston<br>Lacey<br>Olympia      | 42<br>2<br>18     | 44.5<br>16.9<br>70.6 | 20<br>1<br>7      | 21.2<br>8.4<br>27.5  | 5<br>0<br>3   | 5.3<br>11.8        | 3<br>0<br>2     | 3.2                | 4<br>0<br>3   | 4.2<br>11.8        | 10<br>1<br>3              | 10.6<br>8.4<br>11.8 |
| Wahkiakum                         | -3                | 81.5                 | 2                 | 54.3                 | 0             | -                  | 0               | -                  | 0             | -                  | ī                         | 27.2                |
| Walla Walla<br>Walla Walla (city) | 23<br>15          | 53.5<br>62.9         | 16<br>10          | 37.2<br>41.9         | 2<br>2        | 4.6<br>8.4         | 0               | . =                | l             | 2.3<br>4.2         | 4<br>2                    | 9.3<br>8.4          |
| Whatcom<br>Bellingham             | 42<br>24          | 46.7<br>57.0         | 23<br>9           | 25.6<br>21.4         | 75            | 7.8<br>11.9        | 4               | 4.5<br>9.5         | 1<br>0        | 1.1                | 7                         | 7.8                 |
| Whitman<br>Pullman                | 8                 | 19.8<br>12.8         | 3                 | 7.4                  | 1             | 2.5                | 1               | 2.5                | 0             |                    | 3                         | 7.4                 |
| Yakima                            | 103               | 67.2                 | 64                | 41.7                 | 10            | 6.5                | 8               | 5.2                | 2             | 1.3                | 19                        | 12.4                |
| Yakima (city)                     | 45                | 91.6                 | 26                | 53.0                 | 6             | 12.2               | 4               | 8.1                | 1             | 2.0                | 8                         | 16.3                |

\*Rate per 100,000 estimated population

39

DEATHS WITH RATES\* BY EXTERNAL CAUSES BY PLACE OF OCCURRENCE, WASHINGTON STATE 1976

12.3 28.4

14.5

16.2 12.9 18.5

7.4 8.0 17.1 5.0

6.1

11.3 13.8

6.4 8.4 7.8

2.3

6 3

0 -

0 -

8 29.7

2 12.6

1

68 2 29

7 122.8

4 0 7.4

4 69.0

20

29

1

34 24

4 17.5

6

ż

1 27.2

1 0

3 2 3.3 4.8

5 0 12.3

23 9 15.0

| County and City          | All Acc<br>Number | idents<br>Rate | Motor W  | /ehicle<br>Rate | Fal<br>Number | ls<br>Rate  | Drown<br>Number | ing<br>Rate | Fi<br>Number | re<br>Rate   | All Ot<br>Accide<br>Number |              |
|--------------------------|-------------------|----------------|----------|-----------------|---------------|-------------|-----------------|-------------|--------------|--------------|----------------------------|--------------|
|                          |                   |                |          |                 |               |             |                 |             |              |              |                            |              |
| STATE TOTAL              | 1,831             | 51.3           | 885      | 24.8            | 260           | 7.3         | 164             | 4.6         | 101          | 2.8          | 421                        | 11.8         |
| Adams                    | 23                | 167.8          | 19       | 138.6           | 1             | 7.3         | 0               | -           | 0            | -            | 3                          | 21.9         |
| Asotin                   | 10                | 67.6           | 4        | 27.0            | 3             | 20.3        | 1               | 6.8         | 0            | -            | 2                          | 13.5         |
| Benton                   | 57                | 72.4           | 42       | 53.4            | 5             | 6.4         | 5               | 6.4         | 0            | -            | 5                          | 6.4          |
| Kennewick<br>Richland    | 6<br>26           | 28.2<br>86.6   | 4<br>20  | 18.8<br>66.6    | 0<br>5        | 16.7        | 0               | -           | 0            | 2            | 2<br>1                     | 9.4<br>3.3   |
| Chelan                   | 40                | 97.3           | 24       | 58.4            | 5             | 12.2        | 5               | 12.2        | 0            | -            | 6                          | 14.6         |
| Wenatchee                | 19                | 107.3          | 11       | 62.1            | 4             | 22.6        | 0               | ~           | . 0          | -            | 4                          | 22.6         |
| Clallam                  | 33                | 82.9           | 21       | 52.8            | 1             | 2.5         | 2               | 5.0         | 0            | -            | 9                          | 22.6         |
| Port Angeles             | 5                 | 30.3           | 3        | 18.2            | C             | -           | 0               | -           | 0            | -            | 2                          | 12.1         |
| Clark                    | 69                | 44.7           | 37       | 24.0            | 11            | 7.1         | 4               | 2.6         | 3            | 1.9          | 14                         | 9.1          |
| Vancouver                | 41                | 88.2           | 20       | 43.0            | 10            | 21.5        | 0               | -           | 1            | 2.2          | 10                         | 21.5         |
| Columbia                 | 5                 | 111.1          | 5        | 111.1           | 0             | -           | 0               | -           | 0            | -            | 0                          | -            |
| Cowlitz                  | 34                | 47.5           | 13       | 18.2            | 4             | 5.6         | 5               | 7.0         | 0            | -            | 12                         | 16.8         |
| Kelso<br>Longview        | 1                 | 9.5<br>40.6    | 1        | 9.5<br>13.5     | 0<br>3        | 10.2        | 0               | -           | · 0          | -            | 05                         | 16.9         |
| Douglas                  | 4                 | 21.0           | 3        | 15.8            | 0             | -           | 0               | -           | 0            | -            | 1                          | 5.3          |
| Ferry                    | 8                 | 186.0          | 2        | 46.5            | 1             | 23.2        | ì               | 23.2        | 0            | -            | 4                          | 93.0         |
| Franklin                 | 22                | 80.0           | 14       | 50.9            | 2             | 7.3         | 1               | 3.6         | 0            |              | 5                          | 18.2         |
| Pasco                    | -9                | 61.6           | 5        | 34.2            | 2             | 13.7        | ò               | -           | ŏ            | -            | ž                          | 13.7         |
| Garfield                 | 0                 | -              | 0        | -               | 0             | - 2         | 0               | -           | 0            | -            | - 0                        | -            |
| Grant                    | 36                | 82.0           | 19       | 43.3            | 3             | 6.8         | 7               | 15.9        | 1            | 2.3          | 6                          | 13.7         |
| Moses Lake               | 4                 | 39.4           | 1        | 9.8             | 1             | 9.8         | 0               | -           | 1            | 9.8          | 1                          | 9.8          |
| Grays Harbor<br>Aberdeen | 42<br>21          | 69.4<br>51.6   | 12       | 19.8<br>4.9     | 5<br>4        | 8.3<br>9.8  | 5<br>0          | 8.3         | 7            | 11.6<br>17.2 | 13                         | 21.5<br>19.6 |
| Hoguiam                  | . 0               | -              | ō        | 4.9             | ŏ             | -           | ŏ               | -           | ó            | -            | ő                          | - 19.0       |
| Island                   | 17                | 50.7           | n        | 32.8            | 1             | 3.0         | 1               | 3.0         | 0            | -            | 4                          | 11.9         |
| Oak Harbor               | 0                 | -              | 0        | -               | 0             | -           | 0               | -           | 0            | -            | 0                          | -            |
| Jefferson                | 20                | 169.5          | 13       | 110.2           | 0             | -           | 3               | 25.4        | 0            | -            | 4                          | 33.9         |
| King                     | 442               | 38.2           | 169      | 14.6            | 83            | 7.2         | 37              | 3.2         | 36           | 3.1          | 117                        | 10.1         |
| Auburn<br>Bellevue       | 14<br>16          | 61.9<br>23.9   | 7        | 31.0<br>11.9    | 2             | 8.8<br>3.0  | 1               | 4.4         | 0            | Ξ.           | 4                          | 17.7         |
| Kent                     | 3                 | 17.1           | 2        | 11.4            |               | 3.0         | 3               | 4.5         | 1            | 1.5          | 2                          | 3.0<br>5.7   |
| Kirkland                 | 10                | 66.2           | ĩ        | 46.4            | ĩ             | 6.6         | ĩ               | 6.6         | ŏ            | -            | i                          | 6.6          |
| Mercer Island            | 2                 | 9.6            | 1        | 4.8             | 0             | -           | 0               | -           | Ó            | -            | i                          | 4.8          |
| Redmond                  | 3                 | 18.2           | 2        | 12.2            | 0             | -           | 0               | -           | 0            | -            | 1                          | 6.1          |
| Renton<br>Seattle        | 39<br>270         | 147.2<br>53.6  | 28<br>77 | 105.7<br>15.3   | 1<br>66       | 3.8<br>13.1 | 3<br>17         | 11.3<br>3.4 | 0<br>31      | 6.2          | 7<br>79                    | 26.4<br>15.7 |
| Kitsap                   | 54                | 45.5           | 22       | 18.5            | 4             | 3.4         | 8               | 6.7         | 5            | 4.2          | 15                         | 12.6         |
| Bremerton                | 31                | 81.8           | 14       | 36.9            | 3             | 7.9         | 0               | -           | 5            | 13.2         | 9                          | 23.7         |
| Kittitas<br>Ellenchurg   | 21<br>6           | 82.4           | 12<br>4  | 47.0            | 2<br>0        | 7.8         | 2               | 7.8         | ;            | 3.9          | 4                          | 15.7         |
| Ellensburg               | -                 | 45.4           |          | 30.3            |               | -           | 0               | -           | 1            | 7.6          | 1                          | 7.6          |
| Klickitat                | 12                | 90.9           | 11       | 83.3            | 0             | -           | 1               | 7.6         | 0            | -            | 0                          | -            |

42

1 10.5

0 -

0

1 6.3

1 14.5

36 3 26

1 17.5

6 3

4 69.0

37 32 12.3

1 4.4

9 0 9.5

9

0 -

22 4.6 8.4

42 4.4 4.8

0 0 -

10 6.5 18.3

8.2 18.9

-

8.6 19.4 16.6

11.1 29.1

4.4 12.0 11.4

-

35.3

4 0 8.2

0

3

0 -

12 75.9

1 14.5

15 0 5

1 17.5

2 0 3.7

0 -

6 2 2.0

0 -

0 0

0 -

2 0

4

0 0

5 3.3 2.0

-

12.3

3.6

3.2

5.2 8.0 3.8

2

7.4

-

4.6

4.4 2.4

-

1 2.0

0 -

0 -

3

0 -

0

15 0 7

0 -

1

1 17.2

13 12

3 13.1

4

0 3

0 \_

0 0 -

1 0

0 0

1

11.2

-

3.6

4.5

1.8 9.7

- ----

4.3

4.2

11.8

1.1

2

0.6 2.0

TABLE 25

\*Rate per 100,000 estimated population

32 6 65.8 56.7

> 4 42.1

13 53.5

218 12 102

35 9 64.7 87.4

165 115

15 65.5

50 53.0

1 24 8.4 94.2

2 54.3

18 9 41.9 37.8

30 13

8 0 19.8

109 71.1

32 119.0

24 151.9

8 115.9

10 175.4

9 155.2

37.0

67.9 76.2

5.0

54.9 65.9

33.3 30.9

51.8 77.4 65.2

Lewis Centralia

i.incoln

Okanogan

Pacific

Pend Oreille

Pierce Puyallup Tacoma

Skagit Mount Vernon

Lynnwood Mountlake Terrace

Spokane Spokane (city)

San Juan

Skamania

Snohomish Edmonds Everett

Stevens

Thurston

Wahkiakum

Lacey Olympia

Whatcom Bellingham

Yakima Yakima (city)

Whitman Pullmán

Walla Walla Walla Walla (city)

Mason

17

3

10

5 72.5

84 7 35

1 17.5

22 5

0 -

75 45 25.0

7 30.6

24 25.4

0 10

1 27.2

13 7 30.2 29.4

18 8

3

35.0 9.4

31.6

41.2

78.1 21

> 57.0 9

> > 20.0 45.2 22.4

40.7 48.5

-

39.2

20.0 19.0

7.4

45.7 61.1 70 30

DEATHS WITH RATES\* BY EXTERNAL CAUSES BY PLACE OF RESIDENCE, WASHINGTON STATE 1976

|                                   | Suid          | ide                  | Homic         | :ide              | Undeter<br>External |              |
|-----------------------------------|---------------|----------------------|---------------|-------------------|---------------------|--------------|
| County and City                   | Number        | Rate                 | Number        | Rate              | Number              | Rate         |
| STATE IOTAL<br>Adams              | 534<br>3      | 15.0<br>21.9         | 179           | 5.0               | 95                  | 2.6          |
| Asotin                            | 3             | 20.3                 | 0             | -                 | 0                   | •            |
| Benton                            | 12            | 15.2                 | 8             | 10.2              | 3                   | 3.8          |
| Kennewick<br>Richland             | 5<br>6        | 23.5<br>20.0         | 3<br>3        | 14.1<br>10.0      | 1<br>0              | 4.7          |
| Chelan<br>Wenatchee               | 9<br>6        | 21.9<br>33.9         | 2<br>1        | 4.9<br>5.6        | 0                   | - 1          |
| Clallam<br>Port Angeles           | 3<br>1        | 7.5<br>6.0           | 2<br>2        | 5.0<br>12.1       | 6<br>2              | 15.1<br>12.1 |
| Clark<br>Vancouver                | 21<br>7       | 13.6<br>15.0         | 7<br>2        | 4.5<br>4.3        | 4<br>3              | 2.6<br>6.4   |
| Columbia                          | 0             | -                    | 0             | -                 | 0                   | -            |
| Cowlitz<br>Kelso<br>Longview      | 6<br>2<br>2   | 8.4<br>19.0<br>6.8   | 2<br>1<br>0   | 2.8<br>9.5<br>-   | 1<br>1<br>0         | 1.4<br>9.5   |
| Douglas                           | 2             | 10.5                 | 0             | -                 | 0                   | -            |
| Ferry                             | 1             | 23.2                 | 0             | -                 | 1                   | 23.2         |
| Franklin<br>Pasco                 | 2<br>1        | 7.3<br>6.8           | 3<br>3        | 10.9<br>20.5      | 3<br>3              | 10.9<br>20.5 |
| Garfield                          | 0             | -                    | 0             | -                 | 0                   | -            |
| Grant<br>Moses Lake               | 6<br>1        | 13.7<br>9.8          | 1<br>0        | 2.3<br>-          | 0                   |              |
| Grays Harbor<br>Aberdeen          | 13<br>2       | 21.5<br>4.9          | 1<br>1        | 1.6<br>2.4        | 2                   | 3.3          |
| Hoquiam<br>Island                 | 2<br>3<br>7   | 28.7                 | 0<br>2        | -                 | 2                   | 4.9          |
| Oak H <b>ar</b> bor               | ó             | -                    | Ő             | 6.0<br>-          | 1<br>0              | 3.0          |
| Jefferson                         | 3             | 25.4                 | 0             | -                 | 0                   | -            |
| King<br>Auburn<br>Bellevue        | 180<br>2<br>7 | 15.6<br>8.8<br>10.4  | 62<br>2<br>0  | 5.4<br>8.8        | 33<br>0<br>0        | 2.8          |
| Kent<br>Kirkland                  | 4             | 22.8<br>33.1         | 1             | 5.7               | 0                   | -<br>6.6     |
| Mercer Island<br>Redmond          | 25            | 9.6<br>30.4          | Ŏ             | -                 | 1                   | 4.8<br>6.1   |
| Renton<br>Seattle                 | 4<br>89       | 15.1<br>17.7         | 1<br>42       | 3.8<br>8.3        | 0 23                | 4.6          |
| Kitsap<br>Bremerton               | 11<br>4       | 9.3<br>10.6          | 5<br>2        | 4.2<br>5.3        | 3<br>0              | 2.5          |
| Kittitas<br>Ellensburg            | 1             | 3.9<br>7.6           | 0             | :                 | 0                   | -            |
| Klickitat                         | 2             | 15.1                 | . 0           | -                 | 1                   | 7.6          |
| Lewis<br>Centralia                | 5<br>1        | 10.3<br>9.4          | 3<br>2        | 6.2<br>18.9       | 0                   | -            |
| Lincoln                           | 1             | 10.5                 | 0             | •                 | 0                   | -            |
| Mason                             | 5             | 20.6                 | 3             | 12.3              | 0                   |              |
| Okanogan                          | 6             | 22.3                 | 1             | 3.7               | 2                   | 7.4          |
| Pacific                           | 1             | 6.3                  | 0             | -                 | 2                   | 12.6         |
| Pend Greille                      | 1             | 14.5                 | 0             | -                 | 0                   | -            |
| Pierce<br>Puyallup<br>Tacoma      | 66<br>2<br>32 | 15.7<br>12.9<br>20.4 | 32<br>1<br>12 | 7.6<br>6.4<br>7.7 | 8<br>0<br>3         | 1.9<br>1.9   |
| San Juan                          | 1             | 17.5                 | 0             | -                 | 0                   | -            |
| Skagit<br>Mount Vernon            | 5<br>2        | 9.2<br>19.4          | 2<br>0        | 3.7               | 1                   | 1.8<br>9.7   |
| Skamania                          | 1             | 17.2                 | . 0           | -                 | 0                   | -            |
| Snohomish<br>Edmonds              | 40            | 14.8                 | 6             | 2.2               | 7                   | 2.6          |
| Everett<br>Lynnwood               | 4<br>13<br>4  | 16.0<br>24.8<br>19.8 | · 2<br>2<br>0 | 8.0<br>3.8<br>-   | 0<br>3<br>1         | 5.7<br>5.0   |
| Mountlake Terrace                 | 3<br>56       | 18.3<br>18.6         | 1<br>17       | 6.1<br>5.6        | 1<br>7              | 6.1<br>2.3   |
| Spokane (city)<br>Stevens         | 34            | 19.5<br>13.1         | 9             | 5.2               | 4                   | 2.3          |
| Thurston                          | 11            | 13.1                 | 2             | 8.7<br>3.2        | 1                   | 4.4          |
| Lacey<br>Olympia                  | 2 4           | 16.9<br>15.7         | 0<br>1        | 3.9               | 0<br>0              | -            |
| Wahkiakum .                       | 0             | +                    | 0             | -                 | 0                   | -            |
| Walla Walla<br>Walla Walla (city) | 12<br>7       | 27.9.<br>29.4        | 0<br>0        | :                 | 1                   | 2.3<br>4.2   |
| Whatcom<br>Bellingham             | 15<br>6       | 16.7<br>14.2         | 4             | 4.4<br>2.4        | 1                   | 1.1<br>2.4   |
| Whitman<br>Pullman                | 2<br>0        | 4.9<br>-             | 0<br>0        | -                 | 0                   | -            |
| Yakima<br>Yakima (city)           | 18<br>5       | 11.7<br>10.2         | 11<br>6       | 7.2<br>12.2       | 7                   | 4.6<br>10.2  |
| *Rate per 100,000 estimat         |               |                      | ·             |                   | 5                   |              |
|                                   |               |                      |               |                   |                     |              |

DEATHS WITH RATES\* BY EXTERNAL CAUSES BY PLACE OF OCCURRENCE, WASHINGTON STATE 1976

| County and City                   | Suic<br>Number | ide<br>Rate         | Homic<br>Number | ide<br>Rate  | Undeter<br>External<br>Number | Injuri<br>Rate    |
|-----------------------------------|----------------|---------------------|-----------------|--------------|-------------------------------|-------------------|
| STATE TOTAL                       | 541            | 15.1                | 181             | 5.1          | 100                           | 2.8               |
| Adams                             | 2              | 14.6                | C               | -            | 0                             | -                 |
| Asotin                            | .3             | 20.3                | 0               | -            | ٥                             | -                 |
| Benton                            | 12             | 15.2                | 8               | 10.2         | 5                             | 6.4               |
| Kennewick<br>Richland             | 2-<br>8        | 9.4<br>26.6         | 4<br>3          | 18.8<br>10.0 | 1<br>2                        | 4.7<br>6.7        |
| Chelan<br>Wenatchee               | 9<br>7         | 21.9<br>39.5        | 3<br>0          | 7.3          | 0                             | Ξ                 |
| Clallam<br>Port Angeles           | 2<br>0         | 5.0<br>-            | 3<br>1          | 7.5<br>6.0   | 5<br>1                        | 12.6<br>6.0       |
| Clark<br>Vancouver                | 22<br>10       | 14.2<br>21.5        | 6<br>4          | 3.9<br>8.6   | 3<br>2                        | 1.9<br>4.3        |
| Columbia                          | 0              | -                   | 0               | -            | 0                             | -                 |
| Cowlitz                           | 7              | 9.8<br>19.0         | 2<br>0          | 2.8          | 0<br>0                        | -                 |
| Kelso<br>Longview                 | 2              | 6.8                 | 0               | -            | 0                             | -                 |
| Douglas                           | 2<br>0         | 10.5                | 0               | -            | 0                             | -                 |
| ferry<br>Searchlin                | 3              | -<br>10.9           | 0<br>2          | -<br>7.3     | 3                             | -<br>10.9         |
| Franklin<br>Pasco                 | 2              | 13.7                | 1               | 6.8          | 3                             | 20.5              |
| Garfield                          | 0              | -                   | 0               | -            | 0                             | . ••              |
| Grant<br>Moses Lake               | 7<br>1         | 15.9<br>9.8         | 1<br>0          | 2.3          | 0                             | -                 |
| Grays Harbor<br>Aberdeen          | 12<br>3        | 19.8                | 1               | 1.6          | 2                             | 3.3<br>4.9        |
| Hoquian<br>Island                 | 2<br>6         | 19.1<br>17.9        | 0<br>2          | -<br>6.0     | 0<br>3                        | -<br>9.0          |
| Oak Harbor<br>Jefferson           | 0              | -                   | 0               | -            | 0                             | -                 |
| Jetterson<br>King                 | 179            | 25.4<br>15.5        | 0<br>59         | -<br>5.1     | 37                            | -<br>3.2          |
| Auburn<br>Bellevue                | 3              | 13.3<br>11.9        | · 0<br>1        | 1.5          | . 0<br>0                      | -                 |
| Kent                              | 1              | 5.7                 | 0               | -            | 0                             | -                 |
| Kirkland<br>Mercer Island         | 8              | 53.0<br>9.6         | 0               | 2            | 0                             | 4.8               |
| Redmond<br>Renton<br>Seattle      | 1<br>9<br>91   | 6.1<br>34.0<br>18.1 | 0<br>4<br>46    | 15.1<br>9.1  | 1<br>1<br>29                  | 6.1<br>3.8<br>5.8 |
| Kitsap<br>Bremerton               | 11 4           | 9.3<br>10.6         | 7               | 5.9<br>7.9   | 3                             | 2.5               |
| Kittitas                          | 2              | 7.8                 | 1               | 3.9          | 0                             | -                 |
| Ellensburg<br>Klickitat           | 1              | 7.6<br>-            | . 0             | -            | 0                             | -<br>7.6          |
| Lewis<br>Čentralia                | 6<br>2         | 12.3<br>18.9        | 2               | 4.1<br>9.4   | 0<br>0                        | -                 |
| Lincoln                           | 0              | -                   | 0               | -            | 0                             | -                 |
| Mason                             | 6.             | 24.7                | 2               | 8.2          | 0                             | <b>-</b> .        |
| Okanogan                          | 6              | 22.3                | 2               | 7.4          | 1                             | 3.7               |
| Pacific                           | 3              | 19.0                | 0               | -            | 3                             | 19.0              |
| Pend Oreille                      | . 2            | 29.0                | . 0             | -            | 0                             | -                 |
| Pierce<br>Puyallup                | 68<br>2        | 16.2<br>12.9        | 32<br>2         | 7.6<br>12.9  | 6<br>1                        | 1.4<br>6.4        |
| Тасота                            | 26             | 16.6                | .11             | 7.0          | 3                             | 1.9               |
| San Juan<br>Skagit                | 1              | 17.5<br>7.4         | 0<br>2          | -<br>3.7     | 0<br>3                        | -<br>5.5          |
| Mount Vernon                      | 3              | 29.1                | 1               | 9.7          | 1                             | 9.7               |
| Skamania                          | . 2            | 34.5                | 0               | -            | 0                             | -                 |
| Snohomish<br>Edmonds              | 37<br>5        | 13.7<br>20.0        | 7               | 2.6<br>4.0   | 4                             | 1.5               |
| Everett<br>Lynnwood               | 13<br>2        | 24.8<br>9.9         | 3               | 5.7<br>5.0   | 1                             | 1.9<br>5.0        |
| Mountlake Terrace                 | 1 60           | 6.1<br>20.0         | 0<br>20         | -<br>6.6     | 1                             | 6.1<br>2.7        |
| Spokane (city)                    | 38             | 21.8                | 11              | 6.3          | 8                             | 4.6               |
| Stevens                           | 2              | 8.7                 | 2               | 8.7          | 2                             | 8.7               |
| fhurston<br>Lacey<br>Olympia      | 12<br>0<br>6   | 12.7<br>23.5        | 4<br>0<br>3     | 4.2          | . 0<br>0                      |                   |
| Wahkiakum                         | 0              | -                   | · 0             | -            | 0                             | -                 |
| Walla Walla<br>Walla Walla (city) | 11<br>6        | 25.6<br>25.2        | . 1             | 2.3<br>4.2   | 1<br>1                        | 2.3<br>4.2        |
| Whatcom                           | 19             | 21.1                | - 3<br>1        | 3.3          | 3                             | 3.3<br>4.8        |
| Bellingham<br>Whitman             | 8<br>2         | 19.0<br>4.9         | 0               | 2.4          | 0                             | 4.8<br>-          |
| Pullman.                          | 0              | -                   | 0               | -            | 0                             | -                 |
| Yakima<br>Yakima (city)           | 18<br>6        | 11.7<br>12.2        | 9<br>5          | 5.9<br>10.2  | 7                             | 4.6<br>10.2       |

-

\* Rate per 100,000 estimated population

RESIDENCE DEATHS WITH RATES 1/BY SELECTED CAUSES BY SEX, WASHINGTON STATE 1976

Sex Unk.

| Male Female<br>r Rate Number Rate    | 948.9 13,492 748.3 | 25-1-1-744-1<br>25-1-1-744-1  | 0.1 2 0.1<br>1.9 35 1.9  | 187.3 2,853 158.2  | 4.8 (50) 2.8 | 47.4 (688) 38.2<br>64.7 (426) 23.6<br>0.1 (602) 33.4<br>21.6 (363) 20.1 | (63)                             | 20.1 (346) 19.2<br>9.3 (115) 6.4 | 9.2 (170) 9.4               | 1.9 28 1.6<br>11.4 285 15.8  | 1.2         26         1.4           1.4         24         1.3           3.8         27         1.5           0.8         14         0.8 |
|--------------------------------------|--------------------|---|--|--|--------------|---|----------------------------------|----------------------------------|-----------------------------|--|---|
| Mumber                               | 16,782             | ∝ ∞   | 34   | 3,312  | (82)         | (838)<br>(1,145)<br>(1)<br>(1)<br>(383)                                 | (178)                            | (355)<br>(164)                   | (163)                       | 34<br>201  | 22<br>24<br>14  |
| al<br>Rate                           | 847.7              |   | 1.9<br>1.9   | 172.6  | 3°8          | 42.7<br>44.0<br>16.9<br>20.9  | 7.6                              | 19.6<br>7.8                      | 9.3                         | 1.7<br>13.6  |   |
| Total<br>Number                      | 30,275             | 28<br>28<br>28<br>28<br>28<br>28<br>28<br>29<br>29  | 6 <u>9</u>   | 6,165  | (132)        | (1,526)<br>(1,571)<br>(603)<br>(746)                                    | (271)                            | (701)<br>(279)                   | (333)                       | 62<br>486  | 48<br>48<br>28  |
| Cause with International List Number | TOTAL ALL CAUSES   | Amebiasis (006)<br>Enteritis and other diarrheal disease (008, 009)<br>Tuberculosis, All Forms (010-019)<br>Tuberculosis of the respiratory system (010-012)<br>Strep throat & scarlet fever (034)<br>Meningococcal infection (036)<br>Septicemia (038)<br>Svuhilis and its securated (000-007) | All other infective and parasitic diseases (000-136)<br>excluding numbers listed above | Malignant neoplasms including neoplasms of lymphatic<br>and hematopoietic tissues (140-209)<br>Malignant neoplasms of burcal cavity and pharvary | organs a     | espiratory system (]<br>reast (174)<br>jenital organs (180-1            | irinary organs<br>ther and unspe | hemátopoietic                    | tissues (200-203, 208, 209) | Benign and unspecified neoplasms (210-239)<br>Diabetes Mellitus (250)<br>Avitaminosis and other nutritional deficiency |   |

43

BY SELECTED CAUSES BY SEX, WASHINGTON STATE 1976 RESIDENCE DEATHS WITH RATES 1/

3.2 1.5 226.8 90.7 Rate 0.8 0.1 20.6 2.8 100.4 18.0 2.3 3.5 11.5 0.4 35.3 35.3 11.0 11.0 1.6 1.6 1.2 392.2 259.5 Female (15) (4,089) (1,636) 637 (199) (438) 26 Number 134 (58) **,**810 325 64 A2 7,071 4.679 (371 50 207 83 (27 Rate 459.3 1.2 153.0 3.6 0.2 352.4 7.5 2.3 2.3 2.3 311.8 311.8 157.6 0.1 29.6 2.3 74.8 15.8 0.3 34.9 9.5 3.2 3.2 14.0 0.9 2.7 14.1 Male 618 618 (168) (450) 57 (22) 6,232 (132) (5,515) (2,787) Number 8,123 280 16 63 48 247 (41 (21 4 Rate 268.9 123.8 0.4 35.1 10.3 24.9 9.2 9.2 1.0 305.5 7.4 2.8 1.3 2.9 0.2 3.1 1.0 13.6 425.4 0.1 25.0 2.5 87.7 16.1 Total (5,142) (894) 90 3,132 574 13 255 888) 83 330 37 (9,604) (4,423) Number 266) (66) 48) 487 105 112 15,194 10,911 Hernia and intestinal obstruction (550-553, 560) Other acute and subacute forms of ischemic Hypertensive heart and renal disease (404) Pneumonia (480-486) Bronchitis (chronic and unspecified)(490-491) Chronic rheumatic heart disease (390-398) Hypertensive heart disease (402) Diseases of the circulatory system (390-448) Other diseases of arteries, arterioles and Diseases of the heart (390-398, 402, 404, Other forms of heart disease (420-429) Chronic ischemic heart disease (412) Ulcer of stomach and duodenum (531-533) Acute myocardial infarction (410) Hypertensive disease (400, 401, 403) Cerebrovascular disease (430-438) Cause with International List Number schemic heart disease (410-413) Influenza and pneumonia (470-486) Angina pectoris (413) heart disease (411) Arteriosclerosis (440) capillaries (441-448) Appendicitis (540-543) Acute bronchitis (466) Influenza (470-474) 410-413, 420-429) Emphysema (492) Asthma (493)

44

Sex Unk. TABLE 28 (CONTINUED)

RESIDENCE DEATHS WITH RATES 1/ BY SELECTED CAUSES BY SEX, WASHINGTON STATE 1976

Sex Unk.

Cause with International List Number

| LAUSE WICH INCETHALIONAL LISC NUMBER  | Total<br>Number         | l<br>Rate            | Male<br>Number F        | le<br>Rate           | Female<br>Number R    | ale<br>Rate          |  |
|---|-------------------------|----------------------|-------------------------|----------------------|-----------------------|----------------------|--|
|   | 508                     | 14.2                 | 337                     | 19.1                 | 171                   | 9.5                  |  |
| Cholelithiasis, cholecystitis and cholangitis<br>(574,575)<br>Acute nephritis and nephrotic syndrome (580, 581)                       | 47<br>12                | 1.3<br>0.3           | 23<br>8                 | 1.3<br>0.5           | 24<br>4               | 1.3                  |  |
| Chronic and unspecified nephritis and renal<br>sclerosis (582-584)<br>Infections of kidney (590)<br>Hyperplasia of the prostate (600) | 72<br>46<br>12          | 2.0<br>1.3<br>0.3    | 43<br>22<br>12          | 2.4                  | 29<br>24              | 1.6                  |  |
| Complications of pregnancy, childbirth and puerperium (630-639, 650-678)  | 4                       | 0.1                  |                         | •                    | 4                     | 0.2                  |  |
| Congenital anomalies (740-759)  | 214                     | 6.0                  | 112                     | 6.3                  | 101                   | 5.6                  |  |
| Birth injury, difficult labor and other anoxic and<br>hypoxic conditions (764-768, 772, 776)  | 229                     | 6.4                  | 152                     | 8.6                  | 77                    | 4.3                  |  |
| Other causes of mortality in early infancy<br>(760-763, 769-771, 774-775, 777-778)<br>Sudden infant death syndrome (795.0)            | 112<br>149              | 3.1<br>4.2           | 63<br>93                | 3.6<br>5.3           | - <b>4</b> 9<br>56    | 2.7<br>3.1           |  |
| Senility and ill-defined symptoms (780-794, 795.1-796)<br>All other diseases except above (residual)                                  | 80<br>1,888             | 2.2<br>52.9          | 47<br>1,061             | 2.7<br>60.0          | 33<br>819             | 1.8<br>45.4          |  |
| All accidents (E800-E949)<br>Motor vehicle accidents (E810-E823, E940)<br>All other accidents   | 1,808<br>(845)<br>(963) | 50.6<br>23.7<br>27.0 | 1,275<br>(595)<br>(680) | 72.1<br>33.6<br>38.5 | 533<br>(250)<br>(283) | 29.6<br>13.9<br>15.7 |  |
| Suicide (E950-E959)<br>Homicide (E960-E978)<br>Undetermined external injuries (E980-E989)   | 534<br>179<br>94        | 15.0<br>5.0<br>2.6   | 374<br>126<br>59        | 21.1<br>7.1<br>3.3   | 160<br>53<br>35       | 8.9<br>2.9<br>1.9    |  |
| Operations of war (E990-E999)   | <b>-</b> .              | 2/                   |                         | 0.1                  |                       |                      |  |
| 1/ Rates per 100,000 estimated population.<br>$\overline{2}$ / Less than .05 of one percent.  |                         |                      |                         |                      |                       |                      |  |

### RESIDENCE DEATHS WITH RATES 1/ AND PERCENT 2/ BY AGE GROUP AND SEX BY FIVE LEADING CAUSES, WASHINGTON STATE 1976

|   | International   |  | Total  |  |   | Male   |   | For   | nale t   |  |
|---|---|--|--|--|---|--|---|---|--|--|
|   | List Number   | Number   | Rate   |  | Number  |  | Percent3/   | Number  |  | Percent3/  |
| ALL AGES  |   |  |  |  |   |  |   |   |  |  |
| All causes<br>Diseases of the heart   | 390-398,402,401   | 30,275*  |  | 100.0  | 16,782  | 948.9  | 100.0   | 13,492†   |  | 100.0  |
| Malignant neoplasms<br>Cerebrovascular disease<br>All accidents<br>Influenza & pneumonia<br>All other causes  | 410-413,420-429<br>140-209<br>430-438<br>800-949<br>470-486 | 10,911†<br>6,165<br>3,132<br>1,808<br>1,255<br>7,003 | 305.5<br>172.6<br>87.7<br>50.6<br>35.1<br>196.1  | 36.0<br>20.4<br>10.3<br>6.0<br>4.1<br>23.1         | 6,232<br>3,312<br>1,322<br>1,275<br>618<br>4,02 | 352.4<br>187.3<br>74.8<br>72.1<br>34.9<br>227.5  | 37.1<br>19.7<br>7.9<br>7.6<br>3.7<br>24.0         | 4,679†<br>2,853<br>1,810<br>533<br>637<br>2,980 | 259.5<br>158.2<br>100.4<br>29.6<br>35.3<br>165.3 | 34.7<br>21.1<br>13.4<br>4.0<br>4.7<br>22.1       |
| UNDER 1   |   |  | 4  |  |   |  |   |   |  |  |
| All causes  |   | 765*   | 1502.9   | 100.0  | 467   | 1796.2   | 100.0   | 297   | 1192.8   | 100.0  |
| Certain causes of mortality<br>in early infancy<br>Sudden infant death syndrome<br>Congenital anomalies<br>Pneumonia<br>All accidents<br>All other causes | 760-778<br>795.0<br>740-759<br>480-486<br>800-949           | 340<br>149<br>137*<br>27<br>14<br>98                 | 668.0<br>292.7<br>269.2<br>53.0<br>27.5<br>192.5 | 44.4<br>19.5<br>18.0<br>3.5<br>1.8<br>12.8         | 214<br>93<br>79<br>18<br>13<br>50               | 823.1<br>357.7<br>303.8<br>69.2<br>50.0<br>192.3 | 45.8<br>19.9<br>16.9<br>3.9<br>2.8<br>10.7        | 126<br>56<br>57<br>9<br>1<br>48                 | 506.0<br>224.9<br>228.9<br>36.1<br>4.0<br>192.8  | 42.4<br>18.9<br>19.2<br>3.0<br>0.3<br>16.2       |
| <u>1 - 4</u>  | · ·   |  |  |  |   |  |   |   |  |  |
| All causes<br>All accidents<br>Congenital anomalies<br>Malignant neoplasms<br>Meningitis<br>Homicide<br>All other causes                                  | 800-949<br>740-759<br>140-209<br>320<br>960-978             | 140<br>61<br>17<br>9<br>6<br>5<br>42                 | 70.9<br>30.9<br>8.6<br>4.6<br>3.0<br>2.5<br>21.3 | 100.0<br>43.6<br>12.1<br>6.4<br>4.3<br>3.6<br>30.0 | 78<br>37<br>5<br>4<br>4<br>5<br>23              | 77.3<br>36.7<br>5.0<br>4.0<br>4.0<br>5.0<br>22.8 | 100:0<br>47.4<br>6.4<br>5.1<br>5.1<br>6.4<br>29.5 | 62<br>24<br>12<br>5<br>2<br>0<br>19             | 64.2<br>24.9<br>12.4<br>5.2<br>2.1<br>-<br>19.7  | 100.0<br>38.7<br>19.4<br>8.1<br>3.2<br>-<br>30.6 |
| 5 - 14  |   |  |  |  |   |  |   |   |  |  |
| All causes<br>All accidents<br>Malignant neoplasms<br>Congenital anomalies<br>Diseases of the Heart   | 800-949<br>140-209<br>740-759<br>390-398, 402,404           | 217<br>107<br>30<br>18                               | 35.5<br>17.5<br>4.9<br>2.9                       | 100.0<br>49.3<br>13.8<br>8.3                       | 126<br>64<br>22<br>9                            | 40.3<br>20.5<br>7.0<br>2.9                       | 100.0<br>50.8<br>17.5<br>7.1                      | 91<br>43<br>8<br>9                              | 30.5<br>14.4<br>2.7<br>3.0                       | 100.0<br>47.3<br>8.8<br>9.9                      |
| Suicide<br>All other causes   | 410-413,420-429<br>950-959                                  | 7<br>6<br>49   | 1.1<br>1.0<br>8.0                                | 3.2<br>2.8<br>22.6                                 | 2<br>6<br>23                                    | 0.6<br>1.9<br>7.4                                | 1.6<br>4.8<br>18.3                                | 5<br>0<br>26                                    | 1.7<br>-<br>8.7                                  | 5.5<br>28.6                                      |
| <u>15 - 24</u>  |   |  |  |  |   |  |   |   |  |  |
| All causes<br>All accidents<br>Suicide<br>Homicide<br>Malignant neoplasms   | 800-949<br>950-959<br>960-978<br>140-209                    | 752<br>462<br>89<br>47<br>44                         | 108.3<br>66.5<br>12.8<br>6.8<br>6.3              | 100.0<br>61.4<br>11.8<br>6.2<br>5.9                | 547<br>366<br>69<br>33<br>25                    | 154.4<br>103.3<br>19.5<br>9.3<br>7.1             | 100.0<br>66.9<br>12.6<br>6.0<br>4.6               | 205<br>96<br>20<br>14<br>19                     | 60.3<br>28.2<br>5.9<br>4.1<br>5.6                | 100.0<br>46.8<br>9.8<br>6.8<br>9.3               |
| External cause, undetermined<br>whether suicide or homicide<br>All other causes   | 980-989   | 17<br>93   | 2.4<br>13.4                                      | 2.3<br>12.4  | 9<br>45   | 2.5<br>12.7                                      | 1.6<br>8.2  | 8<br>48   | 2.4<br>14.1                                      | 3.9<br>23.4                                      |
| <u>25 - 34</u>  |   |  |  |  |   |  |   |   |  |  |
| All causes<br>All:accidents<br>Suicide<br>Malignant neoplasms<br>Homicide   | 800-949<br>950-959<br>140-209<br>960-978                    | 719<br>299<br>106<br>73<br>41                        | 129.0<br>53.7<br>19.0<br>13.1<br>7.4             | 100.0<br>41.6<br>14.7<br>10.2<br>5.7               | 495<br>237<br>78<br>33<br>31                    | 176.2<br>84.3<br>27.8<br>11.7<br>11.0            | 100.0<br>47.9<br>15.8<br>6.7<br>6.3               | 224<br>62<br>28<br>40<br>10                     | 81.1<br>22.4<br>10.1<br>14.5<br>3.6              | 100.0<br>27.7<br>12.5<br>17.9<br>4.5             |
| Diseases of the Heart<br>All other causes   | 390-398,402,404,<br>410-413,420-429                         | 30<br>170  | 5.4<br>30.5                                      | 4.2<br>23.6  | 21<br>95  | 7.5<br>33.8                                      | 4.2<br>19.2                                       | 9<br>75   | 3.3<br>27.2                                      | 4.0<br>33.5                                      |

۳.

### TABLE 29 (Cont'd)

RESIDENCE DEATHS WITH RATES 1/ AND PERCENT 2/ BY AGE GROUP AND SEX BY FIVE LEADING CAUSES, WASHINGTON STATE 1976

|  | International    |                     | Total   |             |              | lale             | . 27    |              | male Date D | ercent3/          |
|--|------------------|---------------------|---------|-------------|--------------|------------------|---------|--------------|-------------|-------------------|
|  |                  | Number              | Rate Pe | rcent3/     | Number       | Rate Pe          | rcent3/ | Number       | Ratery      | ercenc <u>s</u> / |
| 35 - 44  |                  |                     |         |             |              |                  |         |              |             |                   |
| <u> </u>   |                  |                     |         | 100 0       | 504          | 275.1            | 100.0   | 329          | 179.4       | 100.0             |
| All causes   |                  | 833                 |         | 100.0       | 504<br>74    | 40.4             | 14.7    | 116          | 63.2        | 35.3              |
| Malignant neoplasms  | 140-209          | 190                 | 51.8    | 22.8        | 115          | 62.8             | 22.8    | 43           | 23.4        | 13.1              |
| All accidents  | 800-949          | 158                 | 43.1    | 19.0        | 115          | 02.0             | 22.00   | 10           |             |                   |
| Diseases of the Heart  | 390-398,402,404, |                     |         | 17.0        | 127          | 69.3             | 25.2    | 21           | 11.5        | 6.4               |
|  | 410-413,420-429  | 148                 | 40.4    | 17.8        | 49           | 26.7             | 9.7     | 27           | 14.7        | 8.2               |
| Suicide  | 950-959          | 76                  | 20.7    | 9.1         | 29           | 15.8             | 5.8     | 20           | 10.9        | 6.1               |
| Cirrhosis of the liver   | 571              | 49                  | 13.4    | 5.9<br>25.5 | 110          | 60.0             | 21.8    | 102          | 55.6        | 31.0              |
| All other causes   |                  | 212                 | 57.8    | 29.9        | 110          |                  |         |              |             |                   |
| 45 - 54  |                  |                     |         |             |              |                  |         |              |             |                   |
|  |                  | 2,243               | 590.7   | 100.0       | 1,374        | 740.7            | 100.0   | 869          | 447.5       | 100.0             |
| All causes   | 390-398,402,404, |                     |         |             |              |                  |         |              |             | 10.0              |
| Diseases of the heart  | 410-413,420-429  | 686                 | 180.7   | 30.6        | 521          | 280.9            | 37.9    | 165          | 85.0        | 19.0              |
|  | 140-209          | 667                 | 175.7   | 29.7        | 310          | 167.1            | 22.6    | 357          | 183.8       | 41.1              |
| Malignant neoplasms  | 800-949          | 161                 | 42.4    | 7.2         | 106          | 57.1             | 7.7     | 55           | 28.3        | 6.3               |
| All accidents  | 571              | 140                 | 36.9    | 6.2         | 98           | 52.8             | 7.1     | 42           | 21.6        | 4.8               |
| Cirrhosis of the liver   | 430-438          | 97                  | 25.5    | 4.3         | 47           | 25.3             | 3.4     | 50           | 25.7        | 5.8<br>23.0       |
| Cerebrovascular disease  | 100 100          | 492                 | 129.6   | 21.9        | 292          | 157.4            | 21.3    | 200          | 103.0       | 23.0              |
| All other causes   |                  |                     |         |             |              |                  |         |              |             |                   |
| 55 - 64  |                  |                     |         |             |              |                  |         |              | 004 7       | 100.0             |
|  |                  | 4,460               | 1303.0  | 100.0       | 2,866        | 1725.5           | 100.0   | 1,594        | 904.7       | 100.0             |
| All causes<br>Diseases of the heart                                | 390-398,402,404  | -                   |         |             |              |                  | 7 40 0  | 392          | 222.5       | 24.6              |
| Diseases of the neuro  | 410-413,420-429  | 1,603               | 468.3   | 35.9        | 1,211        | 729.1            | 42.3    | 592<br>679   | 385.4       | 42.6              |
| Malignant neoplasms  | 140-209          | 1,440               | 420.7   | 32.3        | 761          | 458.2            | 26.6    |              | 67.5        | 7.5               |
| Cerebrovascular disease  | 430-438          | 249                 | 72.7    | 5.6         | 130          | 78.3             | 4.5     | 119<br>45    | 25.5        | 2.8               |
| All accidents  | 800-949          | 172                 | 50.2    | 3.9         | 127          | 78.5             | 4.4     | 45           | 25.5        | 3.1               |
| Cirrhosis of the liver   | 571              | 171                 | 50.0    | 3.8         | 122          | 73.4             | 4.3     | 310          | 75.9        | 19.4              |
| All other causes   |                  | 825                 | 241.0   | 18.5        | 515          | 310.1            | 18.0    | 310          | 13.5        | 13.4              |
| All Other cluses   |                  |                     |         |             |              |                  |         |              |             |                   |
| 65 - 74  |                  |                     |         |             |              |                  |         |              |             | 100.0             |
|  |                  | 6.748               | 3005.8  | 100.0       | 4,215        | 4100.2           | 100.0   | 2,533        | 2081.3      | 100.0             |
| All causes   | 390-398,402,404  |                     |         |             |              |                  |         | -10          | 747 7       | 35.9              |
| Diseases of the heart  | 410-413,420-429  | 2,626               | 1169.7  | 38.9        | 1,716        | 1669.3           | 40.7    | 910          |             | 29.7              |
| Williams meenlager   | 140-209          | 1822                | 811.6   | 27.0        | 1,069        | 1039.9           | 25.4    | 753          |             | 9.8               |
| Malignant neoplasms  | 430-438          | 605                 | 269.5   | 9.0         | 358          | 348.2            | 8.5     | 247<br>65    | 53.4        | 2.6               |
| Cerebrovascular disease  | 470-486          | 166                 | 73.9    | 2.5         | 101          | 98.2             | 2.4     | 05           | 55.4        | 2.0               |
| Influenza and pneumonia  |                  |                     |         |             |              |                  |         | 41           | 33.7        | 1.6               |
| Bronchitis, Emphysema &<br>Asthma                                  | 490-493          | 165                 | 73.5    |             | 124          | 120.6            | 2.9     | 517          |             | 20.4              |
| All other causes   |                  | 1,364               | 607.6   | 20.2        | 847          | 823.9            | 20.1    | 517          | 46.910      | 2011              |
| 25 and Output  |                  |                     |         |             |              |                  |         |              |             |                   |
| 75 and Over  |                  |                     |         |             | c            | 10052 6          | 100.0   | 7 287        | 7963.9      | 100.0             |
| All causes   |                  | 13,397              | 9064.3  | 100.0       | 6,110        | 10852.6          | 100.0   | 1,207        |             |                   |
| Diseases of the heart  | 390-398,402,40   | 4                   |         |             | 0 (00        | A650 0           | 42.9    | 3 170        | 3465.6      | 43.5              |
| Discuses of the near of  | 410-413,420-42   | 9 5,793             | 3920.2  |             | 2,623        | 4659.0<br>1348.1 | 12.4    | 1,356        | 1482.0      | 18.6              |
| Cerebrovascular disease  | 430-438          | 2,115               | 1431.0  |             | 759          | 1799.3           | 16.6    | 878          |             |                   |
|  | 140-209          | 1,891               | 1279.4  |             | 1,013<br>398 | 706.9            | 6.5     | 500          |             |                   |
| Mallanant neuvidsus  |                  |                     |         |             |              |                  |         |              |             |                   |
| Malignant neoplasms<br>Influenza and pneumonia                     | 470-486          | 898                 | 607.6   |             |              |                  |         | 284          | 310.4       | 3.9               |
| Malignant neoplasus<br>Influenza and pneumonia<br>Arteriosclerosis | 470-486<br>440   | 898<br>491<br>2,209 | 332.2   | 3.7         | 207          | 367.7            | 3.4     | 284<br>1.099 | 310.4       | 1                 |

1/ Rate per 100,000 population in age - sex group. 2/ Percent of total deaths in each age group. 3/ Detail may not add to 100 percent due to rounding. \* Total includes 1 sex unknown, under 1 year of age. † Total includes 1 female, age unknown.

48

## TABLE 30

|                               | DEATH             | IS BY MO             | NTH OF                    | OCCURRE              | NCE BY         | PLACE O        | F RESID             | ENCE, W       | ASHINGT        | ON STAT              | E 1976          |                      |                |
|-------------------------------|-------------------|----------------------|---------------------------|----------------------|----------------|----------------|---------------------|---------------|----------------|----------------------|-----------------|----------------------|----------------|
| County and City               | Total             | Jan                  | Feb                       | Mar                  | Apr            | May            | Jun                 | Jul           | Aug            | Sep                  | Oct             | Nov                  | Dec            |
| STATE TOTAL                   | 30,275            | 2,543                | 2,636                     | 3,323                | 2,584          | 2,514          | 2,255               | 2,291         | 2,353          | 2,360                | 2,386           | 2,399                | 2,631          |
| Adams                         | 109               | 10                   | 15                        | 7                    | 3              | 10             | 13                  | 6             | 6              | 6                    | 15              | 11                   | 7              |
| Asotin<br>Benton<br>Kennewick | 176<br>495<br>189 | 15<br>32<br>13<br>11 | 14<br>- 44<br>- 9<br>- 25 | 10<br>43<br>12<br>20 | 17<br>38<br>18 | 18<br>42<br>15 | 17<br>37<br>20<br>9 | 9<br>46<br>18 | 14<br>37<br>12 | 12<br>38<br>17<br>11 | 51<br>22        | 24<br>40<br>20<br>12 | 15<br>47<br>13 |
| Richland<br>Chelan            | 168<br>444        | 39                   | 39                        | 49                   | 9<br>39        | 15<br>34       | 31                  | 13<br>33      | 11<br>37       | 29                   | 16<br>25        | 51                   | 16<br>38       |
| Wenatchee                     | 244               | 22                   | 21                        | 24                   | 23             | 21             | 13                  | . 21          | 18             | 19                   | 16              | 30                   | 16             |
| Clallam                       | 441               | 38                   | 32                        | 58                   | 37             | 41             | 25                  | 19            | 38             | 39                   | 41              | 44                   | 29             |
| Port Angeles                  | 173               | 17                   | 15                        | 19                   | 18             | 13             | 10                  | 10            | 16             | 15                   | 13              | 14                   | 13             |
| Clark                         | 1,163             | 115                  | 91                        | 116                  | 91             | 103            | 89                  | 84            | 89             | 89                   | 86              | 105                  | 105            |
| Vancouver                     | 536               | 67                   | 51                        | 49                   | 27             | 50             | 37                  | 36            | 44             | 45                   | 44              | 45                   | 41             |
| Columbia                      | 65                | 6                    | 4                         | 5                    | 6              | 1              | 4                   | 5             | 7              | 9                    | 4               | 8                    | 6              |
| Cowlitz                       | 614               | 46                   | 54                        | 62                   | 58             | 53             | 59                  | 48            | 45             | 32                   | 51              | 52                   | 54             |
| Kelso                         | 128               | 6                    | 12                        | 13                   | 16             | 7              | 15                  | 12            | 9              | 8                    | 7               | 15                   | 8              |
| Longview                      | 270               | 24                   | 22                        | 30                   | 21             | 25             | 26                  | 22            | 16             | 14                   | 24              | 16                   | 30             |
| Douglas                       | 142               | 7                    | 15                        | 13                   | 14             | 11             | 9                   | 12            | 11             | 9                    | 12              | 13                   | 16             |
| Ferry                         | 34                | 5                    | 2                         | 2                    | 4              | 3              | 5                   | 3             | 3              | 1                    | 2               | 3                    | 1              |
| Franklin                      | 242               | 16                   | 32                        | 37                   | 17             | 24             | 8                   | 24            | 12             | 16                   | 18              | 18                   | 20             |
| Pasco                         | 186               | 14                   | 20                        | 30                   | 10             | 17             | 5                   | 18            | 9              | 15                   | 17              | 15                   | 16             |
| Garfield                      | 29                | ۱                    |                           | 4                    | 2              | 3              | 2                   | 1             | ı              | 6                    | 3               | 5                    | ł              |
| Grant                         | 322               | 26                   | 24                        | 35                   | 32             | 22             | 23                  | 17            | 27             | 37                   | 23              | -: 28                | 28             |
| Moses Lake                    | 77                | 5                    | 6                         | 3                    | 9              | 8              | 3                   | 5             | 6              | 9                    |                 | 11                   | 5              |
| Grays Harbor                  | 650               | 47                   | 55                        | 62                   | 50             | 51             | 66                  | 45            | 54             | 48                   | 57              | 51                   | 64             |
| Aberdeen                      | 232               | 18                   | 16                        | 24                   | 19             | 17             | 21                  | 13            | 20             | 19                   | 20              | 18                   | 27             |
| Hoquiam                       | 112               | 10                   | 6                         | 11                   | 11             | 5              | 11                  | 8             | 10             | 7                    | 14              | 9                    | 10             |
| Island                        | 254               | 19                   | 30                        | 27                   | 22             | 21             | 14                  | 20            | 20             | 23                   | 20              | 16                   | 22             |
| Oak Harbor                    | 53                | 6                    | 3                         | 8                    | 5              |                | 3                   | 3             | 3              | 9                    | 6               | 5                    | 2              |
| Jefferson                     | 132               | 21                   | 13                        | 13                   | 13             | 6              | 10                  | 6             | 12             | 13                   | 8               | 10                   | 7              |
| King                          | 9,420             | 814                  | 802                       | 1,102                | 818            | 787            | 714                 | 670           | 730            | 732                  | 732             | 701                  | 818            |
| Auburn                        | 190               | 17                   | 21                        | 21                   | 14             | 16             | 18                  | 15            | 16             | 8                    | 11              | 15                   | 18             |
| Bellevue                      | 359               | 26                   | 30                        | 45                   | 26             | 25             | 33                  | 23            | 30             | 30                   | 27              | 36                   | 28             |
| Kent                          | 142               | 8                    | 11                        | 9                    | 21             | 11             | 9                   | 18            | 10             | 9                    | 14              | . 9                  | 13             |
| Kirkland                      |                   | 14                   | 23                        | 17                   | 15             | 22             | 7                   | 9             | 11             | 11                   | 7               | 9                    | 15             |
| Mercer Island<br>Redmond      | 94<br>91          | 10<br>11             | 5<br>11                   | 8<br>14              | 11             | 7<br>6         | 13                  | 10<br>5       | 7<br>6         | 5<br>5               | 5<br>8          | 9<br>9               | 4<br>8         |
| Renton                        | 266               | 25                   | 17                        | 36                   | 24             | 18             | 15                  | 18            | 27             | 22                   | 25              | 18                   | 21             |
| Seattle                       | 5,618             | 487                  | 497                       | 662                  | 491            | .471           | 420                 | 375           | 437            | 451                  | 445             | 388                  | 494            |
| Kitsap                        | 968               | 85                   | 90                        | 112                  | 76             | 89             | 75                  | 66            | 77             | 65                   | 72              | 85                   | 76             |
| Bremerton                     | 361               | 27                   | 30                        | 47                   | 23             | 36             | 26                  | 30            | 27             | 32                   | 28              | 29                   | 26             |
| Kíttitas                      | 207               | 20                   | 16                        | 20                   | 12             | 22             | 15                  | 27            | 10             | 17                   | 22              | 15                   | 1)             |
| Ellensburg                    | 96                | 10                   | 8                         | 11                   | 4              | 11             | 5                   | 10            | 3              | 10                   | 10              | 10                   | 4              |
| Klickitat                     | 126               | 5                    | 11                        | 14                   | 14             | 16             | 8                   | 5             | 9              | 10                   | . 11            | 6                    | 17             |
| Lewis                         | 543               | 45                   | 55                        | 65                   | 41             | 47             | 47                  | .46           | 44             | 30                   | 41              | 38                   | 44             |
| Centralia                     | 184               | 15                   | 19                        | 22                   | 17             | 14             | 13                  | 15            | 16             | 6                    | 15              | 15                   | 17             |
| Lincoln                       | 110               | 12                   | 7                         | 10                   | 9              | 6              | 9                   | 6             | 9              | 12                   | 9               | 8                    | 13             |
| Mason                         | 245               | 18                   | 12                        | 23                   | 27             | 21             | 23                  | 16            | 18             | 22                   | 19              | 22                   | 24             |
| Okanogan                      | 302               | 25                   | 25                        | 31                   | 12             | 35             | 17                  | 21            | 30             | 22                   | 26              | 31                   | 27             |
| Pacific                       | 212               | 9                    | 21                        | 25                   | 22             | 12             | 19                  | 19            | 16             | 18                   | 14 ِ            | 20                   | 17             |
| Pend Oreille                  | 81                | 6                    | 5                         | 10                   | 5              | 6              | 7                   | 7             | 9              | 5                    | 8               | 7                    |                |
| Pierce                        | 3,416             | 284                  | 301                       | 359                  | 279            | 283            | ,<br>250            | ,<br>304      | 242            | 257                  | 285             | 256                  | 316            |
| Puyallup                      | 180               | 16                   | 22                        | 23                   | 10             | 9              | 14                  | 12            | 13             | 14                   | 14              | 13                   | 20             |
| Tacoma                        | 1,723             | 141                  | 159                       | 195                  | 144            | 127            | 129                 | 148           | 123            | 132                  | 126             | 140                  | 159            |
| San Juan                      | 64                | 8                    | 8                         | 11                   | 9              | 5              | 2                   | 2             | 4              | 3                    |                 | 8                    | 4              |
| Skagit                        | 538               | 41                   | 46                        | 64                   | 34             | 55             | 32                  | 39            | 45             | 49                   | 32              | 47                   | 54             |
| Mount Vernon                  | 116               | 10                   | 8                         | 14                   | 6              | 10             | 8                   | 7             | 12             | 12                   | 7               |                      | 9              |
| Skamania                      | 46                | 4                    | 8                         | 3                    | 3              | 4              | 2                   | 2             | 6              | 4                    | 3               | 3                    | 4              |
| Snohomish<br>Edmonds          | 1,995             | 174 27               | 152<br>20                 | 209<br>23            | 189<br>20      | 171<br>21      | 149<br>17           | 140<br>15     | 177<br>24      | 157<br>19            | 154<br>18       | 156<br>13            | 167<br>22      |
| Everett                       | 578               | 54                   | 45                        | 65                   | 59             | 38             | 34                  | 42            | 53             | 42                   | 52              | 49                   | 45             |
| Lynnwood                      | 120               | 8                    | 14                        | 20                   | 15             | 14             | 11                  | 8             | 10             | 4                    | 7               | 2                    | 7              |
| Mountlake Terrad              | ce 65             | 6                    | 3                         | 3                    | 9              | 7              | 10                  | 2             | 5              | 8                    | 4               | 5                    | 3              |
| Spokane                       | 2,895             | 232                  | 243                       | 314                  | 249            | 239            | 196                 | 244           | 228            | 248                  | 222             | 228                  | 252            |
| Spokane (city)                | 2,031             | 159                  | 177                       | 223                  | 175            | 162            | 139                 | 170           | 158            | 157                  | 166             | 156                  | 189            |
| Stevens                       | 177               | 10                   | 19                        | 20                   | 15             | 14             | 12                  | 12            | 16             | 15                   | 14              | 10                   | 20             |
| Thurston<br>lacey<br>Olympila | 743<br>111<br>294 | 66<br>12<br>10       | 66<br>12<br>18            | 81<br>8<br>14        | 65<br>11<br>71 | 59<br>11<br>to | 48<br>13<br>11      | 64<br>6       | 41<br>6<br>14  | 62<br>5<br>21        | 59<br>'4<br>. 1 | 70<br>12<br>10       | 62<br>5        |
| Wahk takum                    | 22                | z                    | 2                         |                      | ì              | ł              | ł                   | ٤             |                | 6                    | 3               |                      | 1              |
| Walla Walla                   | 468               | 41                   | 50                        | 61                   | 34             | 34             | 39                  | 28            | 33             | 43                   | 41              | 34                   | 30             |
| Walla Walla (cit              | Ly1 303           | 27                   | 33                        | 41                   | 21             | 17             | 22                  | 14            | 22             | 29                   | 26              | 26                   | 25             |
| Whatcom                       | 816               | /9                   | 78                        | 84                   | 81             | 53             | 77                  | 59            | 68             | 60                   | 57              | 48                   | 72             |
| Bellingham                    | 456               | 42                   | 48                        | 40                   | 38             | 32             | 37                  | 37            | 41             | 39                   | 33              | 25                   | 44             |
| Whitman<br>Puliman            | 200<br>45         | 17                   | 26<br>8                   | 27<br>6              | 16<br>1        | 16<br>4        | 11<br>2             | 21<br>5       | 15<br>6        | 9                    | 12              | 17 2                 | 13<br>1        |
| Yakima                        | 1,369             | 103                  | 129                       | 135                  | 130            | 94             | 90                  | 112           | 113            | 107                  | 123             | 110                  | 123            |
| Yakima (city)                 | 645               | 46                   | 56                        | 72                   | 58             | 37             | 40                  | 62            | 61             | 45                   | 59              | 54                   | 55             |

•

DEATHS BY TYPE OF INSTITUTION BY PLACE OF OCCURRENCE, WASHINGTON STATE 1976

| DERINS D  |                            | INSTITUTIO            | N DI TENGE OF         | Other                 |                   | SINC IS             |                         |
|---|----------------------------|-----------------------|-----------------------|-----------------------|-------------------|---------------------|-------------------------|
| County and City                                   | Total                      | General<br>Hospital   | Mental<br>Institution | Med. Care<br>Facility | Nursing<br>Homes  | Home                | Other and<br>Not Stated |
| STATE TOTAL                                       | 30,552                     | 15,066                | 97                    | 124                   | 7,733             | 4,969               | 2,563                   |
| Adams   | 107                        | 53                    |                       | 1                     | 25                | 8                   | 20                      |
| Asotin  | 163                        | 86                    |                       |                       | 42                | 27                  | 8                       |
| Benton<br>Kennewick<br>Richland                   | 496<br>153<br>243          | 293<br>82<br>168      |                       |                       | 67<br>29<br>30    | 57<br>27<br>18      | 79<br>15<br>27          |
| Chelan<br>Wenatchee                               | 548<br>392                 | 293<br>238            |                       | 1                     | 136<br>99         | 56<br>27            | 62<br>28                |
| Clallam<br>Port Angeles                           | 415<br>241                 | 142<br>126            |                       | 2<br>1                | 137<br>68         | 71<br>25            | 63<br>21                |
| Clark<br>Vancouver                                | 1,178<br>909               | 663<br>662            |                       | 1                     | 260<br>158        | 179<br>57           | 75<br>31                |
| Columbia  | 61                         | 29                    |                       | 1                     | 19                | 3                   | 9                       |
| Cowlitz<br>Kelso<br>Longview                      | 623<br>23<br>504           | 338<br>1<br>337       |                       | 4                     | 137<br>4<br>110   | 90<br>16<br>39      | 54<br>2<br>14           |
| Douglas   | 56                         |                       |                       |                       | 24                | 22                  | 10                      |
| Ferry   | 26                         | 14                    |                       |                       |                   | 2                   | 10                      |
| Franklin<br>Pasco                                 | 205<br>177                 | 116<br>116            |                       |                       | 28<br>28          | 37<br>25            | 24<br>8                 |
| Garfield  | 23                         | 12                    |                       |                       | 8                 | 2                   | 1                       |
| Grant<br>Moses Lake                               | 267<br>80                  | 144<br>41             |                       |                       | 18<br>18          | 33<br>7             | 72<br>14                |
| Grays Harbor<br>Aberdeen<br>Hoquiam               | 577<br>410<br>48           | 284<br>267            |                       | 3<br>3                | 149<br>79<br>40   | 77<br>35<br>6       | 64<br>26<br>2           |
| Island<br>Oak Harbor                              | 197<br>27                  | 64<br>1               |                       | 8<br>1                | 36<br>19          | 52<br>6             | 37                      |
| Jefferson   | 120                        | 37                    |                       | 11                    | 16                | 15                  | 41                      |
| King<br>Auburn                                    | 10,077<br>243              | 5,128<br>142          | 4                     | 53                    | 2,559<br>33       | 1,701<br>18         | 632<br>50               |
| Bellevue<br>Kent                                  | 338<br>25                  | 186                   |                       |                       | 65<br>1           | 73<br>20            | 14                      |
| Kirkland<br>Mercer Island                         | 305<br>82                  | 116                   | 1                     |                       | 155<br>55         | 25<br>21            | 8                       |
| Redmond<br>Renton<br>Seattle                      | 96<br>466<br>6,826         | 249<br>4,115          |                       | 48                    | 80<br>95<br>1,267 | 10<br>28<br>1,131   | 6<br>93<br>265          |
| Kitsap<br>Bremerton                               | 895<br>596                 | 379                   |                       | 8                     | 292<br>141        | 143<br>54           | 73<br>22                |
| Kittitas<br>Ellensburg                            | 203<br>147                 | 71<br>70              |                       |                       | 62<br>52          | 32<br>12            | -38<br>13               |
| Klickitat   | 93                         | 40                    |                       |                       | 13                | 22                  | 18                      |
| Lewis<br>Centralia                                | 483<br>236                 | 230<br>102            |                       |                       | 117<br>102        | 87<br>19            | 49<br>13                |
| Lincoln   | 73                         | 33                    |                       |                       | 17                | 13                  | 10                      |
| Mason   | 208                        | 95                    |                       |                       | 39                | 44                  | 30                      |
| Okanogan  | 277                        | 147                   |                       | 3                     | 36                | 54                  | 37                      |
| Pacific   | 206                        | 77                    |                       |                       | 40                | 42                  | 47                      |
| Pend Oreille                                      | 72                         | 32                    |                       |                       | 6                 | 16                  | 18                      |
| Pierce<br>Puyallup<br>Tacoma                      | 3,451<br>407<br>1,969      | 1,719<br>190<br>1,159 | 82                    | 12<br>1<br>2          | 817<br>175<br>464 | 581<br>24<br>268    | 240<br>17<br>76         |
| San Juan  | 58                         |                       |                       | 2                     | 25                | 16                  | 15                      |
| Skagit<br>Mount Vernon                            | 578<br>212                 | 327<br>141            |                       |                       | 136<br>55         | 62<br>8             | 53<br>8                 |
| Skamania  | 22                         |                       |                       | 2                     |                   | 7                   | 13                      |
| Snohomish   | 1,764                      | 773                   |                       |                       | 546               | 299                 | 146                     |
| Edmonds<br>Everett<br>Lynnwood<br>Mountlake Terra | 370<br>798<br>45<br>Ice 16 | 203<br>475<br>1       |                       |                       | 95<br>213<br>33   | 36<br>86<br>8<br>15 | 36<br>24<br>3<br>1      |
| Spokane<br>Spokane (city)                         | 3,345 2,708                | 1,753<br>1,610        | 11                    | 8<br>6                | 843<br>626        | 531<br>364          | 199<br>102              |
| Stevens   | 131                        | 47                    |                       |                       | . 34              | 31                  | 19                      |
| Thurston<br>Lacey                                 | 697<br>58                  | 323                   |                       | 1                     | 192<br>42         | 119<br>15           | 62<br>1                 |
| Olympia<br>Wahkiakum                              | 477<br>19                  | 320                   |                       |                       | 90<br>7           | 42<br>9             | 25                      |
| Walla Walla<br>Walla Walla (ci                    | 553                        | 320<br>320            |                       |                       | 131<br>67         | 67<br>37            | 35<br>16                |
| Whatcom<br>Bellingham                             | 798<br>590                 | 276                   |                       | 2                     | 322<br>228        | 146<br>72           | 52<br>14                |
| Whitman<br>Pullman                                | 162<br>60                  | 77<br>34              |                       |                       | 39<br>16          | 25<br>6             | 21<br>4                 |
| Yakima  | 1,325<br>889               | 651<br>503            |                       | . 1                   |                   | 191<br>103          | 124<br>45               |
| Yakima (city)                                     | 003                        |                       |                       |                       |                   |                     |                         |

DEATHS BY MONTH OF OCCURRENCE BY SELECTED CAUSES, WASHINGTON STATE 1976

TABLE 32

| Cause of Death   | Total     | Home     | Farm | Industrial<br>including<br>Mines | Recre-<br>ation | Street<br>Hiway | Public<br>Building | Resident<br>Institution | Other and<br>Unspecified |
|--|-----------|----------|------|----------------------------------|-----------------|-----------------|--------------------|-------------------------|--------------------------|
| TOTAL  | 747       | 371      | 10   | 74                               | 5               | 29              | 11                 | 72                      | 175                      |
| Poisoning by solid and liquid<br>substances (850-869)<br>Poisoning by gases and vapors | 88        | 69       |      |                                  |                 | I               | 2                  | I                       | 15                       |
| (870-877, 942)<br>Falts (880-887, 943)   | 12<br>243 | 6<br>122 | 2    | 5<br>9                           | 2               | 19              | 6                  | 54                      | 1<br>29                  |
| (alls on stairs and ladders (880, 881)   | 37        | 27       |      | 6                                |                 | 1               | 1                  | 1                       | 1                        |
| Falls from one level to another (882-884)  | 54        | 12       | 2    | 2                                | 1               | 2               | 3                  | 12                      | 20                       |
| Falls on same level<br>(885,886)   | 15        | 7        |      |                                  | 1               | 2               | 1                  | 2                       | 2                        |
| Other and unspecified falls (887)  | 136       | 76       |      | 1                                |                 | 14              | I                  | 39                      | 5                        |
| Late effect of accidental fall (943)   | ۱         |          |      |                                  |                 |                 |                    |                         | 1                        |
| Fire (890-899)   | 99        | 94       |      |                                  |                 | 3               |                    |                         | 2                        |
| Natural and environmental factors (900–909)  | 12        | 2        |      | 1                                |                 | 2               |                    | 1                       | 6                        |
| Drowning, excluding submersion<br>in small boat (910)                                  | 114       | 15       |      | 2                                | 3               |                 | 1                  |                         | 93                       |
| Inhalation and ingestion causing<br>suffocation and obstruction<br>(911, 912)          | 25        | 9        |      |                                  |                 |                 | 2                  | 13                      | 1                        |
| Mechanical suffocation (913)   | 14        | 6        |      | 4                                |                 |                 |                    | 1                       | 3                        |
| Struck by, against, or between<br>objects (916, 917, 918)                              | 55        | п        | 2    | 37                               |                 |                 |                    | 1                       | 4                        |
| Cutting and piercing instruments (920)   | ſ         |          |      |                                  |                 | ı               |                    |                         |                          |
| Explosion and explosive<br>material (921, 923)   | 7         |          |      | 4                                |                 |                 |                    |                         | 3                        |
| Firearms (922)   | 43        | 29       |      |                                  |                 | 2               |                    |                         | 12                       |
| Hot substance, corrosive<br>liquid and steam (924)                                     | 6         | 3        |      | 1                                |                 |                 |                    |                         | 2                        |
| Electricity (925)  | 7         | 1        | 1    | 4                                |                 |                 |                    |                         | 1                        |
| Machinery (928)  | 13        | 3        | 5    | 4                                |                 |                 |                    |                         | 1.                       |
| Other and unspecified<br>accidents (929, 946)  | 8         | 1        |      | 3                                |                 | I               |                    | 1                       | 2                        |

LENGTH OF ATTENDANCE\* BY SELECTED CAUSES, WASHINGTON STATE 1976

| Cause of Death  | Total  | Never<br>Attended | Under<br>7 days | 7 days<br>Under<br>1 mo. | 1 mo.<br>Under<br>6 mo. | 6 mo.<br>Under<br>1 yr. | l yr.<br>Under<br>3 yrs. | 3 yrs.<br>and<br>over | Not<br>Stated |
|---|--------|-------------------|-----------------|--------------------------|-------------------------|-------------------------|--------------------------|-----------------------|---------------|
| ALL CAUSES  | 30,275 | 6,269             | 3,368           | 2,721                    | 3,576                   | 1,859                   | 3,521                    | 8,892                 | 69            |
| Infectious and<br>Parasitic Diseases                              | 219    | 15                | 50              | 39                       | 31                      | 9                       | 27                       | 46                    | 2             |
| Malignant Neoplasms   | 6,165  | 284               | 460             | 786                      | 1,411                   | 698                     | 914                      | 1,604                 | 8             |
| Diabetes Mellitus   | 486    | 49                | 51              | 20                       | 53                      | 29                      | 79                       | 205                   | -             |
| Cerebrovascular<br>Disease  | 3,132  | 191               | 371             | 311                      | 338                     | 188                     | 442                      | 1,285                 | 6             |
| Diseases of Heart   | 10,911 | 2,514             | 1,126           | 753                      | 885                     | 533                     | 1,216                    | 3,858                 | 26            |
| Influenza and<br>Pneumonia  | 1,255  | 104               | 145             | 120                      | 161                     | 94                      | 208                      | 421                   | 2             |
| Cirrhosis of Liver  | 508    | 112               | 76              | 101                      | 60                      | 24                      | 42                       | 91                    | 2             |
| Certain Causes of<br>Mortality in Early<br>Infancy                | 340    | 23 <sup>°</sup>   | 274             | 38                       | 5                       | -                       | -                        | _                     | -             |
| Deaths due to external<br>causes (Accidents,<br>Homicide, Suicide |        |                   |                 |                          | ал <sub>с</sub>         |                         |                          |                       |               |
| and Undetermined)   | 2,616  | 2,258             | 159             | 55                       | 28                      | 15                      | 24                       | 67                    | 10            |
| All Other Causes  | 4,643  | 719               | 656             | 498                      | 604                     | 269                     | 569                      | 1,315                 | 13            |

\*Length of Attendance by the person who signs death certificate.

### MATERNAL MORTALITY SUMMARY, WASHINGTON STATE 1976

# A. Maternal Deaths and Deaths with Mention of Pregnancy: Residence by Race by Age Group with Rates per 10,000 Livebirths

|   | Mate        | ernal             | With Mention of Pregnancy |                    |  |  |  |
|---|-------------|-------------------|---------------------------|--------------------|--|--|--|
| TOTAL   | Number<br>3 | Rate<br>0.6       | Number<br>5               | Rate<br>1.0        |  |  |  |
| <u>Race</u><br>White<br>Negro<br>Other          | 2<br>1      | 0.4<br>5.2        | 3                         | 0.6<br>5.2<br>11.6 |  |  |  |
| Age<br>15 - 19<br>20 - 24<br>25 - 29<br>30 - 34 | ]<br>]<br>] | 0.5<br>0.6<br>1.5 | 3<br>1<br>1               | 4.0<br>0.5<br>0.6  |  |  |  |

B. Maternal Deaths, Residence and Occurrence by Cause

|   | Residence | <b>Occurrence</b> |
|---|-----------|-------------------|
| Ruptured tubal pregnancy<br>Other complications of pregnancy<br>Eclampsia | ]         | 1<br>1<br>1       |

C. Deaths with Mention of Pregnancy, Residence and Occurrence by Primary Cause

|  | Residence   |                  |  |
|--|-------------|------------------|--|
| Arteriovenous Malformation<br>Influenza-pneumonia<br>Pneumonia<br>Auto Accidents | 1<br>1<br>2 | 1<br>1<br>1<br>2 |  |

### TABLE 35 (Cont'd)

an an stàiteachtaire

### MATERNAL MORTALITY SUMMARY, WASHINGTON STATE 1976

| D. | Maternal | Deaths | and D | )eaths | with | Mention | of | Pregnancy. | Residence | and | Occurrence |
|----|----------|--------|-------|--------|------|---------|----|------------|-----------|-----|------------|
|----|----------|--------|-------|--------|------|---------|----|------------|-----------|-----|------------|

|                       | . ·    |             |        |            |      | . *                   | -             |            |
|-----------------------|--------|-------------|--------|------------|------|-----------------------|---------------|------------|
|                       |        | Mater       | rna 1  |            | With | Mention               | of Pr         | 'egnancy*  |
| County and City       | Resi   | dence       | 0ccu   | rrence     | Resi | dence                 | 0 <b>сс</b> і | irrence    |
|                       | No.    | Rate        | No.    | Rate       | No.  | Rate                  | No.           | Rate       |
| STATE TOTAL           | 3      | 0.6         | 3      | 0.6        | 5    | 0.9                   | 5             | 1.0        |
| GRANT<br>Moses Lake   |        |             |        |            | 1    | 11.4<br>52 <u>.</u> 6 | Ì             | 13.4       |
| MASON                 |        |             |        |            | 1    | 30.2                  | 1             | 52.9       |
| KING<br>Seattle       | 1<br>1 | 0.7<br>1.8  | 1      | 0.7<br>1.1 |      |                       |               |            |
| PIERCE<br>Tacoma      | 1      | 1.4         | 1<br>1 | 1.4<br>3.3 | 1    | 1.4                   | 1             | 1.3        |
| SNOHOMISH<br>Everett  |        |             |        |            | 1    | 2.5                   | 1             | 3.2<br>6.1 |
| SPOKANE               |        |             |        |            | 1    | 2.1                   | ľ             | 1.8        |
| WHATCOM<br>Bellingham | 1<br>1 | 7.6<br>19.1 | ן<br>1 | 8.4<br>8.4 |      |                       |               |            |

\*Primary cause of death was due to some cause not related to pregnancy, but with mention of pregnancy on the death certificate.

|        |            |              |        | TABLE     | 36 |                    |                       |
|--------|------------|--------------|--------|-----------|----|--------------------|-----------------------|
| FETAL. | PERINATAL, | NEONATAL AND | INFANT | MORTALITY | BY | PLACE OF RESTORACE | WASHINGTON STATE 1976 |

| FETAL, PERIN  | ATAL, NEO        | DHATAL AND IN              | FANT MORT               | ALITY BY PLAC                                | E OF RES                | IDENCE, WASH               | INGTON STATE 1976                             |            |
|---|------------------|----------------------------|-------------------------|--|-------------------------|----------------------------|---|------------|
| County and City                                     | Fetal<br>Number  | Deaths<br>Ratio <u>1</u> / |                         | natal<br>ality <u>2</u> /<br>Rate <u>3</u> / | Neon<br>Morti<br>Number |                            | Infant<br>Mortality<br>Number Rate <u>1</u> / | <b>,</b> . |
| STATE TOTAL   | 439              | 8.3                        | 871                     | 16.3   | 492                     | 9.2                        | 765 14.4                                      |            |
| Adams   | 6                | 20.4                       | 8                       | 26.7   | 4                       | 13.6                       | 4 13.6  |            |
| Asotin  | 0                | -                          | 0                       | -  | 0                       | -                          | 3 12.9  |            |
| Benton<br>Kennewick<br>Richland                     | 13<br>6<br>2     | 9.8<br>14.2<br>4.2         | 20<br>7<br>10           | 14.9<br>16.3<br>20.8                         | 10<br>3<br>6            | 7.5<br>7.1<br>12.6         | 13 9.8<br>6 14.2<br>6 12.6                    |            |
| Chelan<br>Wenatchee                                 | 5<br>1           | 9.8<br>4.4                 | 11<br>6                 | 21.4<br>26.3                                 | 6<br>5                  | 11.8<br>22.0               | 8 15.7<br>7 30.8                              |            |
| Clallam<br>Port Angeles                             | 6<br>2           | 9.3<br>9.2                 | 10<br>2                 | 15.3<br>9.1                                  | 3<br>1                  | 4.6<br>4.6                 | 10 15.5<br>5 22.9                             |            |
| Clark<br>Vancouver                                  | 16<br>5          | 6.5<br>5.7                 | 43<br>18                | 17.2<br>20.3                                 | 15<br>7                 | 6.0<br>7.9                 | 26 10.5<br>10 11.3                            |            |
| Columbia  | 0                | -                          | 1                       | 13.7   | 1                       | 13.7                       | 1 13,7  |            |
| Cowlitz<br>Kelso<br>Longview                        | 6<br>2<br>3      | 4.9<br>8.8<br>6.0          | 27<br>5<br>11           | 21.9<br>21.9<br>21.8                         | 16<br>2<br>7            | 13.1<br>8.8<br>13.9        | 22 18.0<br>3 13.3<br>10 19.9                  |            |
| Douglas   | 3                | 10.3                       | ı                       | 3.4  | 1                       | 3.4                        | 2 6.8   |            |
| Ferry   | 0                | -                          | 4                       | 60.6   | .4                      | 60.6                       | 4 60.6  |            |
| Franklin<br>Pasco                                   | 7<br>4           | 10.6<br>11.3               | 15<br>10                | 22.5<br>27.9                                 | 10<br>6                 | 15.2<br>16.9               | 14 21.2<br>8 22.5                             |            |
| Garfield  | 0                | -                          | 0                       | -  | 0                       | -                          | 0 -   |            |
| Grant<br>Moses Lake                                 | 15<br>4          | 17.1<br>21.1               | 19<br>10                | 21.3<br>51.5                                 | 6<br>5                  | 6.8<br>26.3                | 11 12.5<br>8 42.1                             |            |
| Grays Harbor<br>Aberdeen<br>Hoqu1am                 | 10<br>1<br>4     | 10.8<br>3.8<br>25.5        | 29<br>6<br>9            | 30.9<br>22.8<br>55.9                         | - 19<br>7<br>4          | 20.5<br>26.7<br>25.5       | 23 24.8<br>8 30.5<br>5 31.8                   |            |
| Island<br>Oak Harbor                                | 4<br>3           | 6.2<br>9.9                 | 8<br>3                  | 12.3<br>9.8                                  | 6<br>2                  | 9.3<br>6.6                 | 10 15.5<br>3 9.9                              |            |
| Jefferson   | 3                | 17.5                       | 1                       | 5.7  | 0                       | -                          | 0 -   |            |
| King<br>Auburn                                      | 109<br>1         | 7.9<br>2.6                 | 223<br>5                | 16.1<br>13.2                                 | 128 ·<br>4              | 9.3                        | 191 13.9                                      |            |
| Bellevue<br>Kent                                    | 2                | 3.0<br>3.1                 | 62.                     | 9.0  | 4                       | 10.6                       | 8 21.1<br>5 7.5                               |            |
| Kirkland<br>Mercer Island                           | 2                | 6.6<br>7.4                 | 14                      | 13.0   | 3                       | 9.3<br>9.8                 | 3 9.3<br>3 9.8                                |            |
| Redmond   | i<br>3           | 4.1                        | 0                       | 16.2   | 0<br>4                  | 16.3                       | 1 7.4<br>4 16.3                               |            |
| Seattle   | 60               | 6.2<br>11.0                | 9<br>107                | 18.4<br>19.3                                 | 8<br>54                 | 16.5<br>9.9                | 10 20.6<br>78 14.2                            |            |
| Kitsap<br>Bremerton                                 | 21<br>6          | 11.8<br>9.5                | 36<br>11                | 20.1<br>17.3                                 | 20<br>7                 | 11.3<br>11.1               | 29 16.4<br>12 19.0                            |            |
| Kittitas<br>Ellensburg                              | 2<br>0           | 6.5<br>-                   | 3<br>0                  | 9.7  | 2<br>1                  | 6.5<br>7.3                 | 4 13.1<br>2 14.6                              |            |
| Klickitat   | 0                | -                          | 7                       | 29.2   | 6                       | 25.0                       | 6 25.0  |            |
| Lewis<br>Centralia                                  | 11<br>5          | 12.9<br>23.8               | 22<br>5                 | 25.4<br>23.3                                 | 12<br>2                 | 14.0 9.5                   | 19 22.2<br>4 19.0                             |            |
| Lincoln   | 3                | 20.8                       | 8                       | 54.4   | 2                       | 13.9                       | 3 20.8  |            |
| Mason<br>Okanogan                                   | 2                | 6.0                        | 3                       | 9.0  | 2                       | 6.0                        | 4 12.1  |            |
| Pacific   | . 0              | 13.2<br>4.3                | 11<br>3                 | 23.9<br>12.8                                 | 5                       | 11.0                       | 9 19.8  |            |
| Pend Oreille  | 0                | -                          | 0                       | -  | 2<br>0                  | 8.5                        | 4 17.1 2<br>2 17.0                            |            |
| Pierce  | 70               | 9.5                        | 125                     | 16.8   | 65                      | 8.8                        | 112 15.2                                      |            |
| Puyallup<br>Tacoma<br>San Juan                      | 1<br>24<br>0     | 4.7<br>9.9                 | 7<br>44                 | 32.7<br>18.0                                 | 8<br>25                 | 37.6<br>10.3               | 8 37.6<br>39 16.1                             |            |
| Skagit  | 8                | 9.3                        | 0<br>10                 | -  | 0                       | -                          | 0 -   |            |
| Mt. Vernon<br>Skamania                              | 2<br>0           | 10.1                       | 2                       | 11.5<br>10.0<br>26.8                         | 62                      | 7.0                        | 9 10.5<br>2 10.1                              |            |
| Snohomi sh  | 27               | 6.6                        | 53                      |  | 1                       | 8.9                        | 2 17.9  |            |
| Edmonds<br>Everett<br>Lynnwood<br>Mountlake Terrace | 2<br>8<br>6<br>0 | 8.4<br>9.2<br>18.3         | 33<br>4<br>8<br>12<br>1 | 13.0<br>16.6<br>9.1<br>36.0                  | 4 ·<br>5                | 8.1<br>16.7<br>4.6<br>15.3 | 54 13,3<br>4 16.7<br>12 13.8<br>8 24.5        |            |
| Spokane<br>Spokane (city)                           | 26<br>12         | 5.5<br>4.7                 | 61<br>31                | 5.3<br>12.8<br>12.1                          | 1<br>45                 | 5.3<br>9.5                 | 2 10.5<br>68 14.3                             |            |
| Stevens   | 2                | 5.1                        |                         | 12.7   |                         | 10.2<br>15.3               | 39 <del>15</del> .3<br>7 17.9                 |            |
| Thurston<br>Lacey                                   | 10               | 6.5                        | 15                      | 9.7  | 6                       | 3.9                        | 14 9.1  |            |
| Olympia   | 2<br>3           | 9.9<br>5.9                 | 6                       | 14.6<br>11.7                                 | 1<br>2                  | 4.9<br>3.9                 | 1 4.9<br>8 15.7                               |            |
| Wahkiakum<br>Walla Walla                            | 0<br>5           | -<br>8.9                   | · 0<br>9                | -  | 0                       | -                          | 0 -   |            |
| Walla Walla (city)                                  | 4                | 12.9                       | 9                       | 15.9<br>28.7                                 | 4                       | 7.1<br>12.9                | 7 12.5<br>6 19.4                              |            |
| Whatcom<br>Bellingham                               | 10<br>5          | 7.6<br>9.5                 |                         | 13.6<br>18.9                                 | 12<br>7                 | 9.1<br>13.4                | 19 14.4<br>8 15.3                             |            |
| Whitman<br>Pullman                                  | 1                | 2.1<br>4.6                 | 4<br>2                  | 8.5<br>9.2                                   | 3<br>1                  | 6.4<br>4.6                 | 4 8.5<br>1 4.6                                |            |
| Yakima<br>Yakima (city)                             |                  | 11.0<br>15.4               |                         | 19.2<br>28.0                                 |                         | 11.0                       | 47 16.6<br>16 19.0                            |            |
| 1/ Ratio per 1,000 11                               | ebirths          |                            |                         |  |                         |                            |   |            |

 $\frac{1}{2}/$  Ratio per 1,000 livebirths  $\frac{2}{2}/$  Fetal deaths plus liveborn infants dying at 6 days and under  $\frac{3}{2}/$  Rate per 1,000 livebirths plus fetal deaths

55

- -

56

|  |                 |                            |                        | TABLE 37                                     |                          |                   |                          |                    |
|--|-----------------|----------------------------|------------------------|--|--------------------------|-------------------|--------------------------|--------------------|
| FETAL, PERIN                             | ATAL, NEC       | NATAL AND IN               |                        |  | CE OF OCCL               | IRRENCE, WASH     | INGTON STA               | TE 1976            |
| County and City                          | Fetal<br>Number | Deaths<br>Ratio <u>1</u> / | Peri<br>Mort<br>Number | natal<br>ality <u>2</u> /<br>Rate <u>3</u> / | Neona<br>Morta<br>Number |                   | Infa<br>Mortal<br>Number |                    |
| STATE TOTAL                              | 447             | 8.5                        | 861                    | 16.2   | 505                      | 9.6               | 781                      | 14.8               |
| Adams                                    | 5               | 17.2                       | 7                      | 23.6   | 3                        | 10.3              | 5                        | 17.2               |
| Asotin                                   | 0               | -                          | 0                      | -  | 0                        | -                 | 2                        | 6.4                |
| Benton<br>Kennewick<br>Richland          | 16<br>6<br>8    | 11.4<br>12.8<br>9.7        | 20<br>7<br>12          | 14.1<br>14.8<br>14.4                         | 6.<br>2<br>4             | 4.3<br>4.3<br>4.8 | 9<br>5<br>4              | 6.4<br>10.7<br>4.8 |
| Chelan<br>Wenatchee                      | 5<br>4          | 6.2<br>5.6                 | 8                      | 9.8<br>8.3                                   | 5<br>4                   | 6.2<br>5.6        | 7<br>6                   | 8.6<br>8.4         |
| Clallam<br>Port Angeles                  | 6<br>6          | 9.3<br>10.8                | 11<br>11               | 16.8<br>19.5                                 | 3<br>3                   | 4.6<br>5.4        | 8<br>6                   | 12.3               |
| Clark<br>Vancouver                       | 16<br>16        | 9.0<br>9.1                 | 21<br>20               | 11.7<br>11.3                                 | 5<br>4                   | 2.8<br>2.3        | 14<br>C                  | 7.9<br>4.6         |
| Columbia                                 | 0               | -                          | 0                      | -  | 0                        | -                 | 0                        | -                  |
| Cowlitz<br>Kelso<br>Longview             | 6<br>0<br>6     | 4.1                        | 15<br>0<br>15          | 10.2   | 10<br>0<br>10            | 6.9<br>-<br>6.9   | 15<br>0<br>14            | 10.3<br>9.6        |
| Douglas                                  | 0               | -                          | 0                      | -  | 0                        | -                 |                          | 000.0              |
| Ferry                                    | 0               | -                          | . 1                    | 50.0   | 1                        | 50.0              | 1                        | 50.0               |
| Franklin<br>Pasco                        | 4               | 7.4<br>7.4                 | 1                      | 12.8   | 3                        | 5.5<br>5.5        | 6<br>4                   | 11.1               |
| Garfield                                 | 0               | -                          | 0                      | -  | 0                        | -                 | 0                        | 7.4                |
| Grant<br>Moses Lake                      | 11              | 14.6                       | 13<br>10               | 17.0   | 3<br>2                   | 4.0<br>4.4        | 6                        | - 8.0<br>8.8       |
| Grays Harbor<br>Aberdeen                 | 76              | 8.8<br>8.2                 | 10<br>10<br>8          | 12.5   | 4                        | 5.1<br>5.4        | 9<br>6                   | 11.4               |
| Hogu fam<br>Island                       | 0<br>3          | -                          | 0<br>5                 | - 8.4  | 0                        | - 5.1             | 0<br>6                   | -                  |
| Oak Harbor<br>Jefferson                  | 1               | <u>4</u> /<br>24.0         | 1                      | _4/<br>7.8                                   | ĭ<br>0 ·                 | <u>4</u> /        | 1<br>0                   | 4/                 |
| King                                     | 128             | 8.4                        | 307                    | 20.1   | 222                      | -                 |                          | - 20.8             |
| Auburn<br>Bellevue                       | 1<br>4          | 1.8<br>3.1                 | 5<br>9                 | 9.2<br>6.9                                   | 35                       | 5.5<br>3.8        |                          | 16.5<br>5.4        |
| Kent<br>Kirkland<br>Mercer Island        | 0<br>2<br>0     | 3.6                        | 05                     | 9.1  | 02                       | -<br>3.6          | 03                       | 5.5                |
| Redmond<br>Renton<br>Seattle             | 0<br>11<br>101  | 7.1<br>10.6                | 0<br>0<br>17           | -  | 0<br>6                   | 3.9               | 08                       | 5.2                |
| Kitsap<br>Bremerton                      | 19<br>19        | 10.9                       | 256<br>28<br>27        | 26.7<br>15.9<br>15.7                         | 201<br>11                | 21.1<br>6.3       | 16                       | 28.0<br>9.2        |
| Kittitas<br>Ellensburg                   |                 | 3.6<br>3.7                 | 33                     | 10.9   | 9                        | 5.3<br>3.6        |                          | 7.7                |
| Klickitat                                | 0               | -                          | 5                      | 23.1   | 1                        | 3.7<br>23.1       |                          | 11.1<br>27.8       |
| Lewis<br>Centralia                       | 11<br>7         | 14.6                       | 16<br>10               | 20.9   | 6<br>2                   | 8.0               | 10                       | 13.3               |
| Lincoln                                  | 2               | 23.3                       | 4                      | 45.5   | 1                        | 4.6<br>11.6       | 3                        | 7.0<br>34.9        |
| Hason                                    | 1               | 5.3                        | 1                      | 5.3  | 0                        | -                 |                          | 10.6               |
| Okanogan                                 | 8               | 16.7                       | 8                      | 16.5   | 0                        | -                 | 4                        | 8.4                |
| Pacific                                  | T               | 9.6                        | 2                      | 19.0   | 1                        | 9.6               | 2                        | 19.2               |
| Pend Oreille                             | 0               | -                          | 0                      | - 1  | 0                        | -                 | 1                        | 24.4               |
| Pierce<br>Puyallup                       | 70<br>3         | 9.4<br>4.2                 | 116<br>6               | 15.5<br>8.4                                  | 54<br>3                  | 7.3<br>4.2        | 98<br>4                  | 13.2<br>5.6        |
| Tacoma<br>San Juan                       | 27<br>0         | 9.0<br>-                   | 40<br>0                | 13.3   | 14<br>0                  | 4.7               | 28<br>0                  | 9.4<br>-           |
| Skagit<br>Mount Vernon                   | 7               | 6.7                        | 9                      | 8.6  | 2                        | 1.9               | 3                        | 2.9                |
| Skamania                                 | <b>4</b><br>0   | 7.9<br>-                   | , 5<br>0               | 9.7  | 1<br>0                   | 2.0               | 2<br>0                   | 3.9                |
| Snohomish<br>Edmonds                     | 20<br>8         | 6.4                        | 29                     | 9.3  | ŋ                        | 3.5               | 24                       | 1.7                |
| Everett<br>Lynnwood<br>Mountlake Terrace | 8<br>1<br>0     | 7.5<br>4.9<br>8.8          | 11<br>14<br>1<br>0     | 10.3<br>8.6<br>8.8                           | 3<br>6<br>0<br>0         | 2.8<br>3.7<br>-   | 4<br>12<br>0<br>1 100    | 3.8<br>7.4         |
| Spokane<br>Spokane (city)                | 35<br>32        | 6.6<br>7.4                 | 99<br>92               | 18.4<br>21.0                                 | 83<br>77                 | 15.6<br>17.7      | 115 2                    | 21.6<br>23.4       |
| Stevens                                  | 2               | 6.9                        | 5                      | 17.1   | 4                        | 13.7              |                          | 13.7               |
| Thurston                                 | 9               | 5.7                        | 19                     | 12.0   | 9                        | 5.7               | 14                       | 8.9                |
| Lacey<br>Olympia                         | 0<br>9          | 5.7                        | 0<br>19                | 12.0   | 0<br>9                   | 5.7               | 0<br>13                  | 8.3                |
| Wahkiakum<br>Walla Walla                 | 0<br>7          | -<br>9.2                   | 0<br>16                | -<br>20.8                                    | 0<br>9                   | -<br>11.8         |                          | -                  |
| Walla Walla (city)<br>Whatcom            | 7<br>10         | 9.2                        | 16                     | 20.9   | 9                        | 11.8              | 11 1                     | 4.4                |
| Bellingham                               | 8               | 8.4<br>6.7                 | 15<br>14               | 12.4   | 1                        | 5.9<br>5.9        | 9                        | 0.0                |
| Whitman<br>Pullman                       | 2<br>1          | 4.0<br>2.6                 | 5<br>4                 | 9.9 ·-<br>10.4                               | 3                        | 5.9<br>7.8        | 3                        | 7.9<br>7.8         |
| Yakima<br>Yakima (city)                  | 32<br>24        | 11.1<br>12.8               | 55<br>40               | 18.8<br>21.1                                 | 30<br>21                 | 10.4              |                          | 5.6<br>4.9         |
| 1/Watio nee 1 600 12                     | a free ho       |                            |                        |  |                          |                   |                          |                    |

TABLE 37

1/Ratio per 1,000 livebirths. Z/Fetal deaths plus liveborn infants dying at 6 days and under. 3/Rate per 1,000 livebirths plus fetal deaths. 3/The rate cannot be calculated as there were no livebirths in Oak Harbor.

-

FETAL MORTALITY BY SEX AND WEIGHT, WASHINGTON STATE 1976

| Gramweight          | Total | Male | Female | Sex<br>Unknown |
|---------------------|-------|------|--------|----------------|
| STATE TOTAL         | 439   | 220  | 213    | 6              |
| 1,000 grams or less | 97    | 50   | 44     | 3              |
| 1,001 - 1,500       | 54    | 25   | 29     | 0              |
| 1,501 - 2,000       | 33    | 15   | 17     | 1              |
| 2,001 - 2,500       | 32    | 15   | 17     | 0              |
| 2,501 - 3,000       | 42    | 23   | 19     | 0              |
| 3,001 - 3,500       | 37    | 19   | 18     | 0              |
| 3,501 - 4,000       | 27    | 8    | 19     | 0              |
| 4,001 - 4,500       | 4     | ו    | 3      | 0              |
| 4,501 and Over      | 8     | 4    | 4      | 0              |
| Weight Not Stated   | 105   | 60   | 43     | 2              |

# FETAL MORTALITY BY CAUSE, WASHINGTON STATE 1976

| Cause with International List Number   | Number                                       |
|--|--|
| TOTAL ALL CAUSES   | 439  |
| Congenital Anomalies (740-759)<br>Anencephalus (740)<br>Spina Bifida (741)<br>Hydrocephalus (742)<br>Other Anomalies of Nervous System (743)<br>Anomalies of the Heart (746)<br>Other Anomalies of Circulatory System (747)<br>Anomalies of Urinary System (753)<br>Other Anomalies of Musculoskeletal System (756)<br>Other and Unspecified Congenital Anomalies (758, 759) | 43<br>17<br>1<br>3<br>2<br>2<br>1<br>2<br>12 |
| Certain Causes of Perinatal Morbidity and Mortality (760-778)<br>Chronic Circulatory and Genitourinary Diseases in Mother (760)<br>Chronic Hypertension (7602)   | 396<br>3<br>3                                |
| Other Maternal Conditions Unrelated to Pregnancy (761)<br>Diabetes Mellitus (7611)<br>Influenza (7612)<br>Injury (7615)<br>Chemical Substances Transmitted through Placenta (7617)<br>Other Maternal Causes (7619)   | 38<br>19<br>1<br>8<br>1<br>9                 |
| Toxemia of Pregnancy (762)<br>Maternal Infection (ante- and Intrapartum) (763)   | 13<br>4                                      |
| Difficulties of Labor (764-768)<br>Difficult Labor with Abnormality of Bones, Organs, or Tissues<br>of Pelvis (764)<br>Difficult Labor with Malposition of Fetus (766)<br>Difficult Labor with Other and Unspecified Complications (768)   | 7<br>1<br>1<br>5                             |
| Other Complications of Pregnancy and Childbirth (769)  | 24   |
| Placenta and Cord Conditions (770, 771)  | 153  |
| Hemolytic Disease of Newborn Without Mention of Kernicterus (775)<br>Other Anoxic and Hypoxic Conditions (776)   | 6<br>20                                      |
| Diseases of the Fetus and Ill-defined Causes (486, 773-778)<br>Immaturity (777)<br>Other Conditions of Fetus and Newborn (778)<br>Pneumonia (486)  | 128<br>19<br>108<br>1                        |

-

а

### INFANT MORTALITY BY RACE BY PLACE OF RESIDENCE, MASHINGTON STATE 1976

| Co                | unty and City                                 | Total              | White              | Negro  | Indian | Japanese | Chinese | Filipimo | Other and<br>Not Stated                  | Unknown |       |
|-------------------|---|--------------------|--------------------|--------|--------|----------|---------|----------|--|---------|-------|
| 51/               | ATE TOTAL                                     | 765                | 697                | 32     | 23     | 1        | 2       | 1        | 8  | 1       |       |
| Ade               | ems   | 4                  | 4                  |        |        |          |         |          |  |         |       |
| Asc               | otin  | i '                | 3                  |        |        |          |         |          |  |         |       |
|                   | nton<br>Kennewick<br>Richland                 | 13<br>6<br>6       | .13<br>6<br>. 6    |        |        |          |         |          |  |         |       |
| Che               | elan<br>Wenatchee                             | 87                 | 8<br>7             |        |        |          |         |          |  |         |       |
|                   | illam<br>Port Angeles                         | 10<br>5            | 9                  |        | 1      |          |         |          | -  |         |       |
| Cla               | rk<br>Vancouver                               | 26<br>10           | 25<br>10           |        |        |          |         |          |  | 1       |       |
| Col               | sidmu   | .1                 | 1                  |        |        |          |         |          |  |         |       |
|                   | litz<br>Kelso<br>Longview                     | 22<br>3<br>10      | 22<br>3<br>10      |        |        |          |         |          | •  |         |       |
| Đou               | glas  | 2                  | 2                  |        |        |          |         |          |  |         |       |
| Fer               | ry  | 4                  | . 4                |        |        |          |         |          |  |         |       |
| Fra               | nklin<br>Pasco                                | 14<br>8            | 13                 | 1      |        |          |         |          |  |         |       |
| Gar               | field   | . 0                |                    |        |        |          |         |          |  |         |       |
|                   | Moses Lake                                    | 11<br>8            | 9<br>7             | 2      |        |          |         |          |  |         |       |
|                   | ys Harbor<br>Aberdeen<br>Hoquiam              | 23 ·<br>8<br>5     | 22<br>8<br>5       | •      | 1      |          |         |          |  | •       |       |
| Isl               | and<br>Dak Harbor                             | 10<br>3            | 92                 |        |        |          |         |          |  | 1       |       |
| Jef               | ferson  | 10                 |                    |        |        |          |         |          |  |         |       |
| E                 | Auburn<br>Bellevue                            | 191<br>8<br>5      | 167<br>8<br>5      | 16     | 2      |          | 1       | 1        | 4  |         |       |
| 1                 | Kent<br>Kirkland                              | 3                  | 3                  |        |        |          |         |          |  |         |       |
| F                 | Mercer Island<br>Redmond<br>Renton<br>Seattle | 1<br>4<br>10<br>78 | 1<br>4<br>10<br>58 | 15     | 2      |          | 1       | 1        | . 1                                      |         |       |
| Kits              | the first state of the                        | 29<br>12           | 26<br>11           | 3      | •      |          | •       |          | ·  |         |       |
| Kitt              | titas<br>Flensburg                            | 4                  | 4                  |        |        |          |         |          |  | · ·     |       |
| Klic              | ckitat  | 6                  | 5                  |        | 1      |          |         |          |  |         |       |
|                   | Centralia                                     | 19<br>4            | 19<br>4            |        |        |          |         |          |  |         | · · · |
| Linc              |   | 3                  | 3                  |        |        |          |         |          |  |         |       |
| Maso              |   | . 4                | 2                  |        | 2      |          |         |          |  |         | 1     |
|                   | iogan   | 9.                 | 61 .               |        | .3     |          |         |          |  |         |       |
| Paci<br>Pend      | fic<br>  Oreille                              | 4<br>2             | 2                  |        |        |          |         |          | n an |         |       |
| Pier<br>P<br>T    | ce<br>uyallup<br>aComa                        | 112<br>8<br>39     | 105<br>8<br>36     | 5<br>3 |        |          |         |          | 2  |         |       |
| San               | Juan  | 0                  |                    |        |        |          |         |          |  |         |       |
|                   | ount Vernon                                   | 9<br>2             | 9<br>2             |        |        |          |         |          |  |         |       |
| Skam              |   | 2                  | 2                  |        |        |          |         | •        |  |         |       |
| E E               | omish<br>dmonds<br>verett<br>ynnwood          | 54<br>4<br>12<br>8 | 48<br>4<br>10<br>7 |        | 4      |          | 1       |          | . 1                                      |         |       |
| M<br>Spoka        | ountlake Terrace<br>ane                       | 2<br>68            | 1<br>63, .         | 4      |        | 1        | 1       |          | 4<br>                                    | -<br>-  |       |
| Steve             | pokane (city)<br>ens                          | 39<br>7            | 35<br>6            | •      | ,<br>1 |          |         |          |  |         |       |
| Thur:<br>La<br>Oi | ston<br>acey<br>lympia                        | 14<br>1<br>8       | 14<br>1<br>8       |        |        |          |         |          |  |         |       |
| Wahki             |   | 0                  |                    |        |        |          |         |          |  |         |       |
| Walla             | a Walla<br>alla Walla (city)                  | 7                  | 7                  |        |        |          | ·       |          |  |         |       |
| Whato<br>Be       | com<br>ellingham                              | 19<br>8            | 17<br>8            |        | 2      |          |         |          |  |         |       |
|                   |   |                    |                    |        |        |          |         |          |  |         |       |
| White<br>Pu       | nan<br>Jiman                                  | 4 1                | 4                  |        |        |          |         |          |  |         |       |

### INFANT MORTALITY BY AGE AND SEX BY CAUSE, WASHINGTON STATE 1976

الكريكي وأعرض فالمحرب فتحرب المتعادية أستاكر بالمحاج الحجاجا

~.

| Cause and International List Number  |                      | T  | ota                         | 1 |                  |   | nde<br>Daj  |   | Un                 | Day<br>der<br>Day |   |                  | Unc         | iys<br>Ier<br>Iays |             | Une         | )ay<br>der<br>10. |   | U           | 8 Ma<br>Inde<br>5 Ma | ŝŕ | ម          | Mo<br>ndei<br>Mo | r | U           | Mo<br>nde<br>2 M | r |
|--|----------------------|----|-----------------------------|---|------------------|---|-------------|---|--------------------|-------------------|---|------------------|-------------|--------------------|-------------|-------------|-------------------|---|-------------|----------------------|----|------------|------------------|---|-------------|------------------|---|
|  | м                    |    | F                           | ป | м                | F | . 1         | U | M                  | F                 | U | М                | F           | U                  | м           | F           | •                 | u | M           | F                    | U  | ́м         | F                | U | м           | F                | U |
| TOTAL ALL CAUSES   | 467                  | 29 | 97                          | 1 | 143              | 9 | 9           | 1 | 108                | 52                |   | 53               | 36          | i                  | 78          | 49          | )                 |   | 50          | 35                   |    | 17         | 16               |   | 18          | 10               |   |
| All infective and parasitic diseases (000-136)<br>Malignant neoplasms (140-209)<br>Meningitis (320)<br>Pneumonia (480-486)<br>Bronchitis (466, 490, 491)<br>Other diseases of respiratory system (500-519)               | 15<br>5<br>18<br>4   |    | 11<br>2<br>6<br>9<br>2<br>2 |   | 3<br>1           |   | 1           |   | 5<br>1             | 6<br>1            |   | 5<br>2<br>3      |             | 2                  | 1<br>7<br>1 | 1           | <br>3<br>         |   | 1<br>3<br>3 | _1<br>2              |    | 1          | 1                |   | 2<br>3      | 1<br>3<br>1<br>1 |   |
| Hernia and intestinal obstruction (550-553, 560)   | 6                    |    | 2                           |   | 3                |   | 1           |   | 2                  | 1                 |   |                  |             |                    |             |             |                   |   |             |                      |    | 1          |                  |   |             |                  |   |
| Congenital malformations (740-759)<br>Anencephalus (740)<br>Spina bifida and meningocele (741)<br>Hydrocephalus (742)<br>Other central nervous system malformations  | 79<br>4<br>1<br>3    |    | 57<br>8<br>2<br>1           | 1 | 21<br>3          |   | 1<br>7<br>1 | 1 | 20<br>1            |                   |   | 13<br>1<br>1     | 11          |                    | 11<br>1     | <u>c</u>    | )                 |   | 8           | 5<br>1               |    | - 4<br>- 1 | 2                |   | 2           | 3                |   |
| <ul> <li>(743)</li> <li>Anomalies of the heart (746)</li> <li>Other anomalies of circulatory system (747)</li> <li>Anomalies of the respiratory system (748)</li> <li>Anomalies of the digestive system (751)</li> </ul> | 8<br>32<br>5<br>7    | 2  | 4<br>21<br>3<br>5           |   | 2<br>3<br>1<br>3 |   | 1<br>2      |   | 2<br>9<br>2        |                   |   | 1<br>5<br>3<br>1 | 7<br>2<br>2 |                    | 2<br>6<br>1 | 1<br>5<br>1 | 5                 |   | 1           | 3                    |    | 3          | 1<br>1           |   | 2           | 1<br>2           |   |
| Anomalies of the genito-urinary system (753)<br>Other congenital malformations (744,750,<br>754-759)   | 4                    |    | 3<br>9                      | 1 | 4<br>5           |   | 3<br>7 1    |   | 6                  |                   |   | 1                |             |                    | 1           | 2           | -                 |   | :<br>1      | •                    |    |            |                  |   |             |                  |   |
| Certain diseases of early infancy (760-778)  | 214                  | 12 | 26                          |   | 113              | 7 | 2           |   | 72                 | 36                |   | 22               | 15          |                    | 4           | 3           | 5                 |   | 2           |                      |    | 1          |                  |   |             |                  |   |
| Maternal diseases affecting child (761-763)<br>Other maternal causes (7619)<br>Maternal ante- and intrapartum infection<br>(763)   | 3<br>1<br>2          |    | 1<br>1                      |   | 2<br>1<br>1      |   | 1<br>1      |   |                    |                   |   | 1<br> -<br>      |             |                    |             |             |                   |   |             |                      |    |            |                  |   |             |                  |   |
| Birth injuries (766-772)<br>Hemolytic disease of newborn (775)<br>Anoxic and hypoxic conditions (776)<br>Ill-defined diseases peculiar to<br>early infancy (777-778)   | 49<br>2<br>123<br>37 | 6  | 34<br>2<br>54               |   | 27<br>57<br>27   | 3 | 2           |   | 18<br>2<br>45<br>7 | 22                |   | 16               | 38          |                    |             | 1           |                   |   | 2           |                      |    | 1          |                  |   |             |                  |   |
| Sudden infant death syndrome (7950)  | 93                   |    | .5<br>56                    |   | 21               | I | 5           |   | 1                  | 0                 |   | ,                | 4           |                    |             | 23          | ,                 | ł | 29          | 21                   |    | ,          | 7                |   |             | - 1-             |   |
| All other diseases (residual)  | 18                   | _  | 21                          | - | 1                |   | 1           | ╉ | 6                  | ~                 |   | ; <b>)</b>       |             |                    |             | 22<br>      |                   | + | 1           |                      |    | +          | 5                |   | 4           |                  |   |
| All accidents (E800-E949)<br>Motor vehicle accidents (E800-E819)<br>Falls (E800-E887)<br>Inhalation and ingestion of food or   | 13<br>3<br>1         |    | 1                           |   | 1                |   | 1           |   | 1                  | 2                 |   | :<br>- 1         |             |                    | 2<br>1      | :<br>       |                   |   | 2           | 0                    |    | 1          | 2.               |   | 4<br>3<br>1 |                  |   |
| other object causing obstruction<br>or suffocation (E911,E912)<br>Mechanical suffocation in bed or<br>cradle and in other and unspecified<br>circumstances (E913)  | 2                    |    | I                           |   |                  |   |             |   | I                  |                   |   | -                |             |                    |             | I           | l                 |   | 1           |                      |    |            |                  |   | 1           |                  |   |
| All other accidents (residual)   | 6                    |    |                             |   | 1                |   |             |   |                    |                   |   | 2                |             |                    | 1           |             |                   |   |             |                      |    | 1          |                  |   | 1           |                  |   |
| Homicide (E963-E968)<br>Injury undetermined whether accidentally<br>or purposely inflicted (E988)  | ו<br>ו               |    | 2                           |   | -                |   | 1           |   |                    |                   |   |                  |             |                    |             |             |                   |   | 1           |                      |    | 1          | 1                |   |             |                  |   |

### INFANT MORTALITY BY LEADING CAUSES, WASHINGTON STATE 1976

|   | 1 NF AN                | T MORTALITY B     |  | USES, WASHINGTON S          | TATE 1976                     |                  |                        |
|---|------------------------|-------------------|--|-----------------------------|-------------------------------|------------------|------------------------|
| County and City                                     | Total<br>All<br>Causes | Birth<br>Injuries | Other<br>Diseases<br>of Early<br>Infancy | Congenital<br>Malformations | Influenza<br>and<br>Pneumonia | All<br>Accidents | All<br>Other<br>Causes |
| STATE TOTAL   | 765                    | 228               | 112                                      | 137                         | 29                            | 14               | 245                    |
| Adams   | 4                      |                   | 2  |                             |                               |                  | 2                      |
| Asotin  | 3                      |                   |  | 2                           |                               |                  | 1                      |
| Benton<br>Kennewick<br>Richland                     | 13<br>6<br>6           | 4<br>2<br>1       |  | 4                           |                               |                  | 5<br>4<br>1            |
| Chelan<br>Wenatchee                                 | 8<br>7                 | :                 | 1  | 2<br>1                      |                               |                  | 1                      |
| Clallam<br>Port Angeles                             | 10<br>5                | 2<br>1            |  | 2<br>1                      |                               |                  | 6<br>3                 |
| Clark<br>Vancouver                                  | 26<br>10               | 32                | 10<br>5                                  | 2                           | 2<br>1                        |                  | 9<br>2                 |
| Columbia  | 1                      | 1                 |  |                             |                               |                  |                        |
| Cowlitz<br>Kelso<br>Longview                        | 22<br>3<br>10          | 9                 |  | 5<br>1.<br>1                | 1                             |                  | 7<br>2<br>2            |
| Douglas   | 2                      |                   |  | . 1                         |                               | 1                |                        |
| ferry   | 4                      | 1                 |  | 3                           |                               |                  |                        |
| Franklin<br>Pasco                                   | 14<br>8                | 5<br>2            | 4  | 2                           | 2                             |                  | 1                      |
| Garfield  | 0                      |                   |  |                             |                               | -                | -                      |
| Grant<br>Moses Lake                                 | 11<br>8                | 3<br>3            |  | 4<br>3                      | 2<br>1                        | Г.<br>Т          | 1                      |
| Grays Harbor<br>Aberdeen<br>Hoquiam                 | 23<br>8<br>5           | 7<br>2<br>2       | 4<br>2<br>1                              | 1                           |                               | 3<br>1           | 8<br>2<br>2            |
| Island<br>Oak Harbor                                | 10<br>3                | 3<br>1            | <b>4</b><br>1                            | 2<br>1                      |                               |                  | 1                      |
| Jefferson   | 0                      |                   |  |                             |                               |                  |                        |
| King<br>Auburn                                      | 191<br>8               | 75<br>1           | 27<br>2                                  | 24<br>1                     | 2                             | 5<br>1           | 58<br>3                |
| Bellevue<br>Kent                                    | 53                     | 3 2               | ĩ  | . 1                         |                               |                  | 1                      |
| Kirkland<br>Mercer Island                           | 3                      | 2                 | 1  | •                           |                               |                  |                        |
| Redmond<br>Renton<br>Seattle                        | 4<br>10<br>78          | 3<br>8<br>30      | 13                                       | 1<br>1<br>7                 | 1                             | 3                | 1                      |
| Kitsap<br>Bremerton                                 | 29<br>12               | 6<br>3            | 6<br>2                                   | ,<br>7<br>3                 | 32                            | 3                | 24<br>7<br>2           |
| Kittitas<br>Ellensburg                              | 4<br>2                 | - 1               |  | 1                           |                               |                  | 2                      |
| Klickitat   | 6                      | 2                 | • •                                      |                             |                               |                  |                        |
| Lewis<br>· Centralia                                | 19<br>4                | 3<br>1            | 3<br>1                                   | 3                           |                               |                  | 10<br>2                |
| Lincoln   | 3                      |                   | 1  | 1                           |                               |                  | 1                      |
| Mason   | 4                      | 2                 |  |                             |                               |                  | 2                      |
| Okanogan  | 9                      | 3                 | ı  | 1                           |                               |                  |                        |
| Pacific   | 4                      |                   |  | 1                           | 1                             | 1                | . 2                    |
| Pend Oreille  | 2                      |                   |  | 1                           |                               |                  | 1                      |
| Piérce<br>Puyallup<br>Tacoma                        | 112<br>8<br>39         | 34<br>4<br>13     | 10<br>2<br>4                             | 26<br>1                     | 6                             | 1                | 35<br>1                |
| San Juan  | 0                      |                   | •  | 11 -                        | 3                             |                  | 8                      |
| Skagit<br>Mount Vernon                              | 9                      | 1.                |  | 5<br>1                      |                               |                  | 3<br>1                 |
| Skamania  | 2                      |                   |  | 2                           |                               |                  |                        |
| Snohomish   | 54                     | 17                | 6  | 7                           | 2                             |                  | 22                     |
| Edmonds<br>Everett<br>Lynnwood<br>Mountlake Terrace | 4<br>12<br>8<br>2      | 2<br>3<br>4       | 1  | 1                           |                               |                  | 2<br>8<br>2            |
| Spokane<br>Spokane (city)                           | 68                     | 11                | 15                                       | 12                          | 2                             | 1                | 27                     |
| Stevens   | 39<br>7                | 8                 | 6  | 8                           | 1                             | 1                | 15                     |
| Thurston  | 14                     | 4                 | 2  |                             |                               |                  | 2                      |
| Lacey<br>Olympia                                    | 14<br>1<br>8           | 2                 | 2  | 2                           | 2<br>2                        |                  | 4<br>3                 |
| Wahk Lakum  | 0                      |                   |  |                             |                               |                  |                        |
| Walla Walla<br>Walla Walla (city)                   | , 6                    | 2                 | 1  | 2                           |                               |                  | 2                      |
| Whatcom<br>Bellingham.                              | 19<br>8                | 7                 |  | 4<br>2                      | 2                             | · ·              | 6<br>2                 |
| Whitman<br>Pullman                                  | 4<br>1                 |                   | 2<br>1                                   | · <u>1</u>                  |                               |                  | 1, -                   |
| Yakima<br>Yakima (cíty)                             | 47<br>16               | 15<br>4           | 7<br>4                                   | ż                           | 2                             | 2                | 14<br>6                |



7.)

i v i

# MARRIAGES AND DISSOLUTIONS

-.

-

t. Na second

### MARRIAGES BY COUNTY OF MARRIAGE, BY MONTH, BY TYPE OF CEREMONY, WASHINGTON STATE 1976

TABLE 43

| County of Marriage a<br>Type of Ceremony              | nd<br>Total                     | Jan                        | Feb                        | Mar                          | Apr                        | May                          | Jun                        | Jul                        | Aug                         | Sep                        | Oct                        | Nov                        | Dec                          |                     |
|---|---------------------------------|----------------------------|----------------------------|------------------------------|----------------------------|------------------------------|----------------------------|----------------------------|-----------------------------|----------------------------|----------------------------|----------------------------|------------------------------|---------------------|
| STATE TOTAL<br>RELIGIOUS<br>CIVIL<br>UNKNOWN          | 41,943<br>33,041<br>8,846<br>56 | 2,314<br>1,748<br>562<br>4 | 2,897<br>2,270<br>626<br>1 | 2,666<br>2,019<br>644<br>3   | 2,927<br>2,222<br>702<br>3 | 3,382<br>2,662<br>716<br>4   | 4,595<br>3,834<br>754<br>7 | 4,178<br>3,372<br>801<br>5 | 4,673<br>3,852<br>811<br>10 | 3,798<br>3,008<br>786<br>4 | 3,270<br>2,520<br>745<br>5 | 3,112<br>2,453<br>657<br>2 | 4,131<br>3,081<br>1,042<br>8 |                     |
| Adams Total<br>Religious<br>Civil<br>Not Stated       | 138<br>98<br>39<br>1            | 13<br>8<br>5               | 5<br>4<br>1                | 10<br>7<br>3                 | 13<br>10<br>3              | 10<br>8<br>1<br>1            | 8<br>6<br>2                | 11<br>9<br>2               | 17<br>14<br>3               | 8<br>6<br>2                | 13<br>7<br>6               | 10<br>7<br>3               | 20<br>12<br>8                | *                   |
| Asotin Total<br>Religious<br>Civil<br>Not Stated      | 208<br>179<br>29                | 13<br>10<br>3              | 19<br>10<br>9              | 13<br>10<br>3                | 16<br>12<br>4              | 13<br>12<br>1                | 16<br>14<br>2              | 26<br>25<br>1              | 17<br>16<br>11              | 23<br>19<br>4              | 16<br>15<br>1              | 19<br>19                   | 17                           |                     |
| Benton Total<br>Religious<br>Civil<br>Not Stated      | 832<br>587<br>244<br>1          | 35<br>28<br>7              | 56<br>43<br>13             | 37<br>23<br>14               | 54<br>39<br>15             | 63<br>48<br>15               | 103<br>83<br>20            | 72<br>58<br>14             | 84<br>56<br>28              | 95<br>73<br>22             | 70<br>39<br>31             | 81<br>51<br>30             | 82<br>46<br>35<br>1          | :                   |
| Chelan Total<br>Religious<br>Civil<br>Not Stated      | 574<br>503<br>71                | 33<br>32<br>1              | 30<br>29<br>1              | 24<br>18<br>6                | 42<br>38<br>4              | 44<br>40<br>4                | 63<br>59<br>4              | 70<br>59<br>11             | 63                          | 58<br>49<br>9              | 49<br>42<br>7              | 44<br>35<br>9              | 46<br>39<br>7                |                     |
| Clallam Total<br>Religious<br>Civil<br>Not Stated     | 503<br>417<br>85                | 24<br>21<br>3              | 24<br>19<br>5              | 22                           | 36<br>30<br>6              | 40<br>36<br>4                | 57<br>49<br>8              |                            | 51                          | 43<br>34<br>9              | 47<br>39<br>8              | 37<br>33<br>4              | 61<br>48<br>12<br>1          |                     |
| Clark Total<br>Religious<br>Civil<br>Not Stated       | 4,817<br>4,042<br>774           | 291<br>252<br>39           | 353<br>306<br>47           | 304                          | 369<br>297<br>72           | 313                          | 368                        | 407                        | 376                         | 336                        | 324                        | 354<br>295<br>59           | 576<br>464<br>112            | ł                   |
| Columbia Total<br>Religious<br>Civil<br>Not Stated    | 55<br>44<br>11                  | 2                          |                            | 32                           | 3<br>2<br>1                | 6                            |                            | 1 4                        |                             |                            | 3                          |                            | 1                            | 5                   |
| Cowlitz Total<br>Religious<br>Civil<br>Not Stated     | 960<br>738<br>221<br>1          |                            |                            | 57                           | 76<br>57<br>19             | 56                           | 83                         | 1 74                       | 5 79                        | 60                         | 61                         | - 74<br>- 52<br>- 22       |                              | 1                   |
| Douglas Total<br>Religious<br>Civil<br>Not Stated     | 175<br>125<br>50                | 6                          | ; 1:                       |                              |                            | : 14                         | 14                         | 1 1                        | 3 17<br>9 14<br>4           | 15                         | i .11                      | 10                         | ) 1(                         |                     |
| Ferry Total<br>Religious<br>Civil<br>Not Stated       | 36<br>22<br>13<br>1             | 2                          | )                          | 2 5<br>9 5                   |                            | 2 3                          | 3 4                        | ¢ .                        | 4                           | 3                          |                            |                            | 2                            |                     |
| Franklin Total<br>Religious<br>Civil<br>Not Stated    | 550<br>253<br>286               |                            | 2 1                        | 2 12                         | 2                          | 1 24                         | 1 3<br>8 3                 | 0 2                        | 8 3<br>2 1                  | 6 1!                       | 5 24<br>1 2                | 1 2<br>D 2                 | i 2                          |                     |
| Garfield Total<br>Religious<br>Civil<br>Not Stated    | 21                              | 7 3                        |                            | 1 1<br>1<br>1                |                            |                              | 1                          | 3<br>1<br>2                |                             | 4 1                        |                            |                            | 1                            | 5<br>3<br>2         |
| Grant Total<br>Religious<br>Civil<br>Not Stated       | 48<br>35<br>12                  | 72                         | i 3                        | 7 27<br>1 19<br>6 8          | ) 2                        | 63                           | 14                         |                            | 0 4                         | 2 4<br>4 3<br>8 1          | 7.2                        | 42                         | 0 2                          | 1<br>4<br>7         |
| Grays Harbor Tota<br>Religious<br>Civil<br>Rot Stated | 1 75<br>57<br>17                | 62                         | 6 4                        | 2 46<br>10 33<br>12 13       | 3 3                        |                              | 1 7                        | 4 5                        | 51 6                        | 84                         | 5 5<br>9 4<br>6 1          | 6 4<br>0 .                 | 6 6<br>9 2                   | 13<br>13<br>10      |
| Island<br>Religious<br>Civil<br>Not Stated            | 40<br>27<br>13                  | 8 1                        | 9 1                        | 17 20<br>11 2<br>6           | 1 1                        | 2 3                          | 5 2                        | 3 3                        |                             | 6 1                        | 8 1<br>3                   | 9 2<br>7 1                 | 2                            | 50<br>30<br>20      |
| Jefferson Total<br>Religious<br>Civil<br>Not Stated   | 14<br>12<br>2                   | 5                          | 8<br>7<br>1                | i i                          |                            | 4<br> 3<br> 1                |                            |                            |                             |                            | 11 1<br>9 1<br>2           |                            |                              | 14<br>13<br>1       |
| King Total<br>Religious<br>Civil<br>Not Stated        | 11,49<br>9,27<br>2,17           | 70 45<br>72 13             | if 6                       | 79 69<br>19 54<br>59 15<br>1 | 8 6                        | 76 91<br>10 73<br>15 18<br>1 | 32 1,1                     | 15 9                       | 56 1,13                     |                            | D2 70                      | 4 63                       | 3 8                          | 99<br>56<br>42<br>1 |
| Kitsap Totał<br>Rełigious<br>Civil<br>Not Stated      | 1,31<br>1,17<br>34              | 70 5                       |                            |                              | Ô .                        | 8 1                          | 91 1                       | 13 1                       | 22 1<br>06 1<br>16          | 29 1                       | 12 7                       | 92 16<br>97 8<br>15 1      | 18 1                         | 42<br>23<br>19      |
| Kittitas Total<br>Religious<br>Civil<br>Not Stated    |                                 |                            | 14<br>14                   | 5 1                          |                            |                              |                            |                            |                             |                            |                            | 26<br>25<br>1              |                              | 19<br>17<br>2       |
| Klickitat Total<br>Religious<br>Civil<br>Not Stated   | 1                               | 19<br>13<br>06             | 13<br>6<br>7               | 4                            | 6                          | 16<br>6<br>10                |                            |                            | 21                          |                            | 16                         |                            | 10<br>5 - (                  | 18<br>9<br>.9       |
| Lewis Total<br>Religious<br>Civil<br>Not Stated       | 5                               |                            | 40<br>34<br>6              |                              |                            | 46<br>42                     |                            | 74<br>68<br>5<br>1         |                             |                            | 47 .                       | 42                         | 36<br>26<br>10               | 61<br>55<br>6       |
| Lincoln Total<br>Religious<br>Civil<br>Not Stated     |                                 | 95<br>92<br>_3             | 3<br>3                     | 4<br>4                       | 3<br>2<br>1                | 11                           | 7<br>7                     | 17<br>17                   | 8<br>7<br>1                 |                            |                            | 10<br>10                   | 5                            | 8<br>7<br>1         |
| Mason Total<br>Religious<br>Civil<br>Not Stated       | 1                               |                            | 22<br>18<br>4              | 18<br>15<br>3                | 8<br>5<br>3                | 14<br>9<br>5                 | 20<br>17<br>3              | 23<br>20<br>2              | 21<br>18<br>3               |                            |                            |                            | 19<br>18<br>1                | 19<br>16<br>3       |
| Okanogan Total<br>Religious<br>Civil<br>Not Stated    | 2                               | 42<br>60<br>81<br>1        | 26<br>19<br>7              |                              | 25<br>16<br>9              | 22<br>14<br>8                | 31<br>24<br>7              | 46<br>35<br>11             | 34<br>23<br>11              |                            |                            |                            | 21<br>20<br>1                | 30<br>21<br>9       |
| Pacific Total<br>Religious<br>Civil<br>Not Stated     | 1                               | 56<br>74<br>81<br>1        | 11<br>10<br>1              | 18<br>15<br>3                | 11<br>9<br>2               | 25<br>14<br>11               | 21<br>12<br>9              | 29<br>19<br>10             | 22<br>14<br>7<br>1          | 24<br>17<br>7              | 24<br>19<br>5              | 20<br>13<br>7              | 21<br>9<br>12                | 30<br>23<br>7       |

65

-

### TABLE 43 (Cont'd) MARRIAGES BY COUNTY OF MARRIAGE, BY MONTH, BY TYPE OF CEREMONY, WASHINGTON STATE 1976

|  |                              |                        | 0, 10,            |                       |                        |                   |                       |                      |                       |                        |                       |                       |                        |  |
|--|------------------------------|------------------------|-------------------|-----------------------|------------------------|-------------------|-----------------------|----------------------|-----------------------|------------------------|-----------------------|-----------------------|------------------------|--|
| County of Marriage<br>Type of Ceremony                 | and<br>Total                 | Jan                    | Feb               | Mar                   | Apr                    | May               | Jun                   | Jul                  | Aug                   | Sep                    | 0ct                   | Nov                   | Dec                    |  |
| Pend Oreille Total<br>Religious<br>Civil<br>Not Stated | 69<br>46<br>23               | 1<br>1                 | 8<br>6<br>2       | 6<br>4<br>2           | 3<br>3                 | 8<br>7<br>1       | 5<br>3<br>2           | 10<br>9<br>1         | 9<br>5<br>4           | 7<br>3<br>4            | 4<br>1<br>3           | 3<br>2<br>1           | 5<br>2<br>3            |  |
| Pierce Total<br>Religious<br>Civil<br>Not Stated       | 4,931<br>3,488<br>1,438<br>5 | 289<br>182<br>106<br>1 | 370<br>262<br>108 | 299<br>206<br>93      | 348<br>234<br>113<br>1 | 392<br>289<br>103 | 495<br>383<br>112     | 476<br>342<br>134    | 566<br>436<br>130     | 439<br>307<br>131<br>1 | 394<br>267<br>127     | 375<br>267<br>108     | 488<br>313<br>173<br>2 |  |
| San Juan Total<br>Religious<br>Civil<br>Not Stated     | 73<br>59<br>14               | 4<br>2<br>2            | 5<br>4<br>1       | 2                     | 3<br>2<br>1            | 6<br>6            | 10<br>5<br>5          | 12<br>10<br>2        | 12<br>12              | 8<br>7<br>1            | 7<br>5<br>2           | 0                     | 4<br>4 - :             |  |
| Skagit Total<br>Religious<br>Civil<br>Not Stated       | 716<br>602<br>114            | 51<br>44<br>7          | 45<br>39<br>6     | 44<br>33<br>11        | 56<br>50<br>6          | 52<br>40<br>12    | 80<br>71<br>9         | 58<br>48<br>10       | 81<br>70<br>11        | 61<br>53<br>8          | 53<br>43<br>10        | 62<br>52<br>10        | 73<br>59<br>14         |  |
| Skamania Total<br>Religious<br>Civil<br>Not Stated     | 217<br>78<br>139             | 24<br>2<br>22          | 10<br>6<br>4      | 21<br>3<br>18         | 22<br>7<br>15          | 20<br>7<br>13     | 20<br>8<br>12         | 19<br>9<br>10        | 7<br>7                | 17<br>10<br>7          | 13<br>3<br>10         | 17<br>5<br>12         | 27<br>11<br>16         |  |
| Snohomish Total<br>Religious<br>Civil<br>Not Stated    | 2,784<br>2,395<br>385<br>4   | 150<br>124<br>26       | 209<br>177<br>32  | 191<br>161<br>30      | 184<br>152<br>32       | 245<br>204<br>41  | 307<br>279<br>28      | 261<br>238<br>23     | 294<br>270<br>23<br>1 | 232<br>200<br>32       | 234<br>189<br>43<br>2 | 219<br>193<br>25<br>1 | 258<br>208<br>50       |  |
| Spokane Total<br>Religious<br>Civil<br>Not Stated      | 2,927<br>2,255<br>663<br>9   | 116<br>77<br>39        | 192<br>140<br>52  | 170<br>125<br>44<br>1 | 184<br>144<br>40       | 261<br>204<br>57  | 390<br>315<br>74<br>1 | 298<br>237<br>61     | 385<br>308<br>75<br>2 | 256<br>206<br>48<br>2  | 221<br>159<br>62      | 203<br>160<br>43      | 251<br>180<br>68<br>3  |  |
| Stevens Total<br>Religious<br>Civil<br>Not Stated      | 197<br>164<br>33             | 13<br>8<br>5           | 14<br>12<br>2     | 11<br>10<br>1         | 18<br>15<br>3          | 20<br>16<br>4     | 27<br>25<br>2         | 14<br>11<br>3        | 17<br>14<br>3         | 17<br>15<br>2          | 22<br>17<br>5         | -13<br>73             | 11<br>8<br>3           |  |
| Thurston Total<br>Religious<br>Civil<br>Not Stated     | 1,055<br>838<br>214<br>3     | 63<br>42<br>20<br>1    | 72<br>59<br>13    | 66<br>46<br>20        | 81<br>-65<br>15<br>1   | 69<br>56<br>13    | 126<br>99<br>27       | 111<br>86<br>24<br>1 | 107<br>99<br>8        | 102<br>83<br>19        | 74<br>56<br>18        | 101<br>80<br>21       | 83<br>67<br>16         |  |
| Wahkiakum Total<br>Rėligious<br>Civil<br>Not Stated    | 39<br>26<br>12<br>1          | 2<br>1<br>1            | 3<br>1<br>2       | 1                     | 3<br>1<br>2            | 32                | 6<br>4<br>1<br>1      | 8<br>6<br>2          | 0                     | 3<br>2<br>1            | 1                     | 4<br>4                | 5<br>3<br>2            |  |
| Walla Walla Total<br>Religious<br>Civil<br>Not Stated  | 555<br>414<br>141            | 24<br>17<br>7          | 40<br>30<br>10    | 31<br>25<br>6         | 35<br>23<br>12         | 60<br>47<br>13    | 68<br>53<br>15        | 54<br>42<br>12       | 68<br>53<br>15        | 54<br>42<br>12         | 37<br>25<br>12        | 46<br>35<br>11        | 38<br>22<br>16         |  |
| Whatcom Total<br>Religious<br>Civil<br>Not Stated      | 936<br>809<br>127            | 52<br>40<br>12         | 73<br>57<br>16    | 52<br>44<br>8         | 57<br>47<br>10         | 71<br>59<br>12    | 110<br>100<br>10      | 98<br>89<br>9        | 114<br>105<br>9       | 78<br>65<br>13         | 72<br>61<br>11        | 72<br>67<br>5         | 87<br>75<br>12         |  |
| Whitman Total<br>Religious<br>Civil<br>Not Stated      | 227<br>199<br>28             | 10<br>9<br>1           | 9<br>9            | 18<br>13<br>5         | 15<br>10<br>5          | 18<br>16<br>2     | 46<br>44<br>2         | 25<br>22<br>3        | 13<br>11<br>2         | 17<br>15<br>2          | 20<br>18<br>2         | 17<br>16<br>1         | 19<br>16<br>3          |  |
| Yakima<br>Religious<br>Civil<br>Not Stated             | 1,792<br>1,294<br>498        | 99<br>62<br>37         | 103<br>77<br>26   | 150<br>101<br>49      | 116<br>77<br>39        | 140<br>97<br>43   | 183<br>151<br>32      | 207<br>148<br>59     | 193<br>142<br>51      | 151<br>110<br>41       | 133<br>93<br>40       | 143<br>112<br>31      | 174<br>124<br>50       |  |

-

DISSOLUTIONS BY NUMBER OF CHILDREN AFFECTED BY PLACE OF RESIDENCE, WASHINGTON STATE 1976

Number of Children

| County of Decree | Total  | None  | 1     | 2     | 3     | , 4   | 5            | 6   | 7   | 8 and<br>Over | Not<br>Stated |
|------------------|--------|-------|-------|-------|-------|-------|--------------|-----|-----|---------------|---------------|
| STATE TOTAL      | 26,766 | 9,741 | 5,566 | 5,002 | 2,416 | 1,036 | 426          | 170 | 72  | 62            | 2,275         |
| Adams            | 67     | 19    | 9     | 19    | 11    | 2     | 1            |     | 2   | 1             | 2             |
| Asotin           | 120    | 46    | 29    | 23    | 10    | 6     | 2            | - 1 | ~   | i             | 3<br>3        |
| Benton           | 414    | 153   | 87    | 76    | 56    | 26    | 5            | ן   | 2   | 3             | 5<br>5        |
| Chelan           | 357    | 147   | 67    | 73    | 33    | 18    | 6            | 4   | -   | 2             | . 7           |
| Clallam          | 357    | 131   | 81    | 69    | 43    | 13    | õ            | i   |     | 2             | 13            |
| Clark            | 1,135  | 378   | 284   | 237   | 127   | 42    | 19           | 9   | 1   | 2             | 36            |
| Columbia         | 24     | 8     | 6     | 7     |       |       | ĩ            | 2   | •   | 2             | 2             |
| Cowlitz          | 701    | 258   | 161   | 144   | 61    | 21    | 10           | 4   |     |               | 42            |
| Douglas          | 45     | 20    | 6     | 9     | 4     | 2     | 3            | Т.  |     |               | 42            |
| Ferry            | 10     | 7     | 1     | 2     | •     | -     | J            |     |     |               | 1             |
| Franklin         | 408    | 165   | 86    | 67    | 36    | 22    | 7            | 3   | 3   | 1             | 18            |
| Garfield         | 17     | 4     | 1     | 4     | 3     | 3     | í            | 5   | 5   | 1             |               |
| Grant            | 339    | 102   | 91    | 67    | - 29  | 13    | Ġ            | 3   | 2   | 3             | 1<br>23       |
| Grays Harbor     | 451    | 180   | 88    | 88    | 32    | 17    | 8            | - ĭ | ົ້າ | 5             | 36            |
| Island           | 270    | 110   | 66    | 47    | 21    | 14    | 6            |     | •   |               | 50            |
| Jefferson        | 114    | 36    | 33    | 14    | 14    | 6     | 4            |     |     | 1             | 6             |
| King             | 8,495  | 3,088 | 1,594 | 1,459 | 676   | 307   | 115          | 55  | 17  | 15            | 1,169         |
| Kitsap           | 899    | 331   | 194   | 170   | 79    | 23    | 11           | 7   | • * | 5             | 79            |
| Kittitas         | 165    | 74    | 31    | 28    | 16    | 7     | i            | i   | 2   | 5             | 5             |
| Klickitat        | 94     | 32    | 15    | 23    | 11    | 10    | i            | •   | ĩ   |               | 1             |
| Lewis            | 370    | 127   | 86    | 65    | 57    | 17    | 5            | 4   | 2   |               | . 7.          |
| Lincoln          | 62     | 16    | 10    | 20    | 8     | 4     | 2            | •   | 6   | 1             | 1             |
| Mason            | 140    | 56    | 38    | 22    | 11    | 6     | 2            |     |     | 1             | 5             |
| Okanogan         | 157    | 62    | 37    | 25    | 15    | 10    | 2            | 1   | 2   |               | 3             |
| Pacific          | 37     | 9     | 10    | 1     | 5     | 3     | -            | •   | ī   |               | . 3           |
| Pend Oreille     | 24     | 3     | 6     | 5     | 3     | 2     | 2            |     | -   | 1             | 2             |
| Pierce           | 3,285  | 1,332 | 743   | 612   | 305   | 130   | 57           | 21  | 9   | 3             | 73            |
| San Juan         | 36     | 10    | 9     | 7     | 6     | 2     |              | ••• | 5   | ĩ             | 1             |
| Skagit           | 482    | 185   | 115   | 93    | 48    | 16    | 10           | 2   | 1   | j.            | 11            |
| Skamania         | 57     | 29    | 10    | 11    | 5     | 1     |              | ī   | •   | •             | 11            |
| Snohomish        | 1,964  | 536   | 339   | 336   | 171   | 72    | 28           | 10  | 6   | 8             | 458           |
| Spokane          | 2,487  | 893   | 565   | 529   | 211   | 103   | 51           | 20  | ě.  | 7             | 100           |
| Stevens          | 132    | 56    | 35    | 22    | 14    | 1     | 2            |     | ĩ   | ,             |               |
| Thurston         | 884    | 295   | 187   | 168   | 90    | 30    | 12           | 9   | 4   | 7             | 1             |
| Wahkiakum        | 6      | 4     | 1     | 1     |       |       | 1 <b>4</b> , |     | 4   | 1 .           | 88            |
| Walla Walla      | 328    | 136   | 73    | 56    | 31    | 15    | 4            | 2   | ı   |               |               |
| Whatcom          | 619    | 236   | 128   | 142   | 53    | 21    | 7            | 2   | 1   |               | 10            |
| Whitman          | 130    | 57    | 24    | 20    | 13    | 6     | 2            | 1   | 1   |               | 29            |
| Yakima           | 1,084  | 410   | 220   | 241   | 108   | 45    | 27           | 8   | 5   | 5             | 7<br>15       |
|                  |        |       |       |       |       |       |              |     |     |               | • •           |

67

τ.]

# DISSOLUTIONS BY COUNTY OF DECREE BY TYPE OF DECREE, WASHINGTON STATE 1976

| County of Decree  | Total  | Dissolution  | Annulment             | Separate<br>Maintenancé | Not Stated |
|---|--|--|-----------------------|-------------------------|------------|
| STATE TOTAL   | 27,048   | 26,766   | 192                   | 72                      | 18         |
| Adams<br>Asotin<br>Benton<br>Chelan   | 68<br>122<br>416<br>360                                    | 67<br>120<br>414<br>357<br>357                             | 1<br>2<br>2<br>3<br>1 |                         | 1          |
| Clallam<br>Clark<br>Columbia<br>Cowlitz<br>Douglas<br>Ferry<br>Franklin                     | 359<br>1,147<br>24<br>705<br>46<br>10<br>412               | 337<br>1,135<br>24<br>701<br>45<br>10<br>408               | 1<br>5<br>4<br>1<br>4 | 6                       | i          |
| Garfield<br>Grant<br>Grays Harbor<br>Island<br>Jefferson                                    | 17<br>340<br>454<br>272<br>115                             | 17<br>339<br>451<br>270<br>114                             | 3                     | 1                       | 2          |
| King<br>Kitsap<br>Kittitas<br>Klickitat<br>Lewis<br>Lincoln<br>Mason<br>Okanogan<br>Pacific | 8,572<br>910<br>168<br>95<br>370<br>63<br>140<br>157<br>37 | 8,495<br>899<br>165<br>94<br>370<br>62<br>140<br>157<br>37 | 57<br>9<br>2<br>1     | 18<br>1                 | 2<br>2     |
| Pend Oreille<br>Pierce<br>San Juan<br>Skagit<br>Skamania                                    | 24<br>3,331<br>36<br>487<br>57                             | 24<br>3,285<br>36<br>482<br>57                             | 26<br>5               | 19                      | 1          |
| Snohomish<br>Spokane<br>Stevens<br>Thurston<br>Wahkiakum                                    | 1,988<br>2,524<br>133<br>894<br>7                          | 1,964<br>2,487<br>132<br>884<br>6                          | 17<br>23<br>5         | 7<br>7<br>1<br>5        | 7<br>1     |
| Walla Walla<br>Whatcom<br>Whitman<br>Yakima   | 335<br>623<br>132<br>1,098                                 | 328<br>619<br>130<br>1,084                                 | 7<br>2<br>1<br>9      | 5                       | 2<br>1     |

٦.