San Juan County

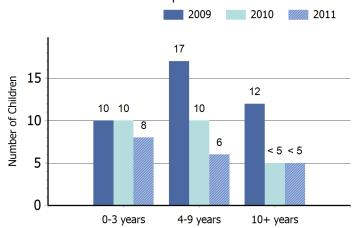
Profile of Children and Youth with Special Health Care Needs

Population of Children 0-19 Years by Age Group and Year

Age Group	1990	2000	2008	2009
0-4 years	593	525	565	571
5-9 years	633	729	717	718
10-14 years	567	942	923	920
15-19 years	397	726	786	781
Total	2,190	2,922	2,991	2,990

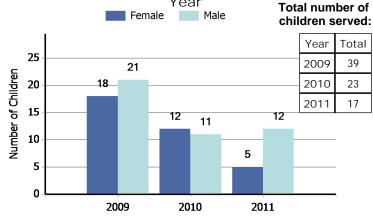
Source: Community Health Assessment Tool (CHAT), 1990-2009 Population Estimates: Population Estimates for Public Health Assessment, Washington State Department of Health and Krupski Consulting, December 2009. Accessed 12/9/11.

Number¹ of Children Served by Children with Special Health Care Needs Program by Age Group and Year



¹The number of children served by age may not equal the total number of children served due to non-reporting of age for some cases. Source: Child Health Intake Forms, Children with Special Health Care Needs Program, Washington State Department of Health, 5/15/12.

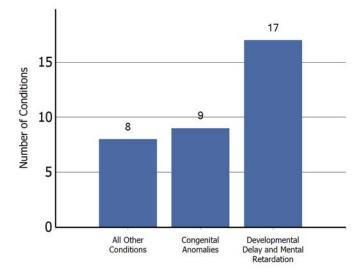
Number² of Children Served by Children with Special Health Care Needs Program by Gender and Year Total number of



²The number of children served by gender may not equal the total number of children served due to non-reporting of gender for some cases. Source: Child Health Intake Forms, Children with Special Health Care Needs Program, Washington State Department of Health, 5/15/12. "Children with special health care needs are children who have, or are at increased risk for, chronic physical, developmental, behavioral, or emotional conditions and who also require health and related services of a type or amount beyond that required by children generally."

(Maternal and Child Health Bureau)

Leading Four Diagnostic Categories³ among Children Served by the Children with Special Health Care Needs Program: 2011



³ Child may have multiple conditions.

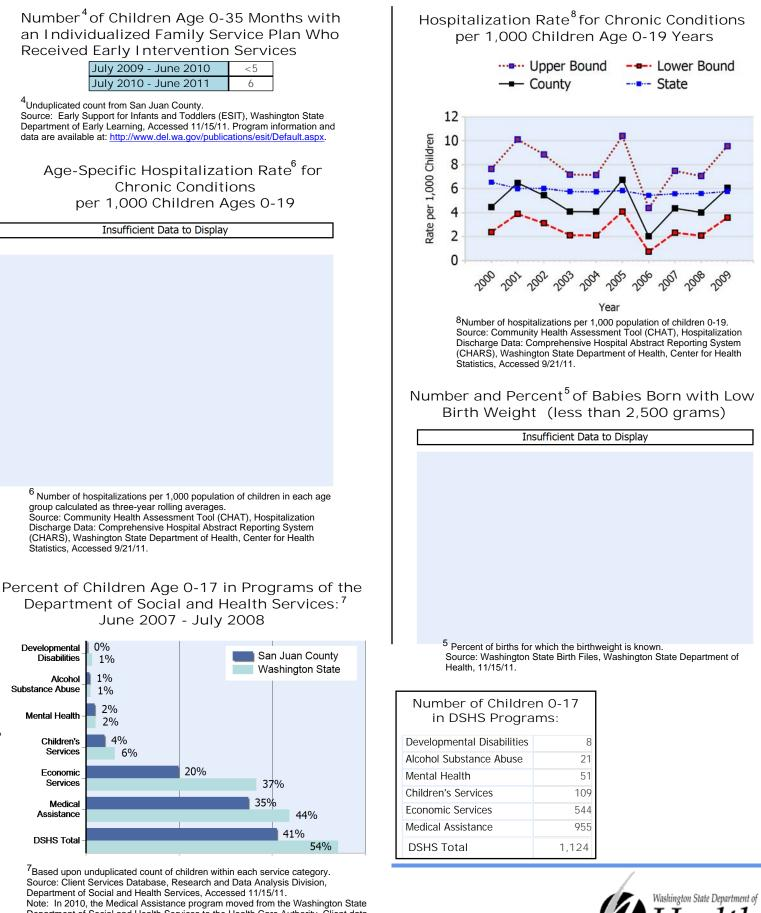
Source: Child Health Intake Forms, Children with Special Health Care Needs Program, Washington State Department of Health, 5/15/12.

Number of Children in Special Education Services under the Individuals with Disabilities Education Act (IDEA) Part B, as of December 1, 2010

Diagnostic Category	Number
Specific Learning Disability	97
Communication Disorder	58
Health Impairment	29
Developmental Delay - Preschool	22
Intellectual Disabilities	8
Emotional/Behavioral Disability	7
Autism	<5
Deaf - Blindness	<5
Deafness	<5
Hearing Impairment	<5
Multiple Disabilities	<5
Orthopedic Impairment	<5
Traumatic Brain Injury	<5
Visual Impairments	<5
TOTAL	221

Source: Office of Superintendent of Public Instruction, Special Education Child County and Placement Data, 1/3/12.

This county profile is part of the Children and Youth with Special Health Care Needs: Washington State Report. For more information, contact the Children with Special Health Care Needs Program at (360) 236-3571.



Department of Social and Health Services to the Health Care Authority. Client data and program descriptions are available at http://clientdata.rda.dshs.wa.gov/.

DSHS Program

For people with disabilities, this document is available on request in other formats. To submit a request, please call 1-800-525-0127 (TDD/TTY call 711).

DOH 970-197 September 2012